

M12 male 0° / M12 female 0° A-cod.

PUR 4x0.34 gy UL/CSA+drag ch. 3.7m

Male straight - female straight

M12 - M12, 4-pole

Art-No. 7005 - M12 Lite - (plastic hexagonal screw) on request

Plastic housings with good resistance against chemicals and oils.

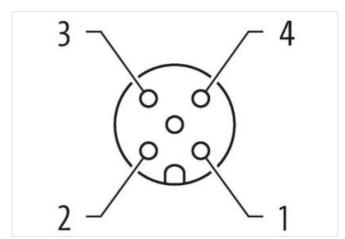
The resistance to aggressive media should be individually tested for your application. Further details on request.

Further cable lengths on request.

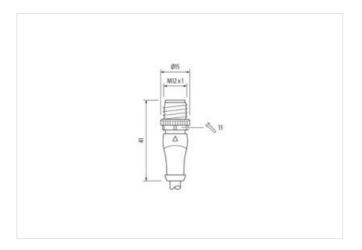
Link to Product

Illustration



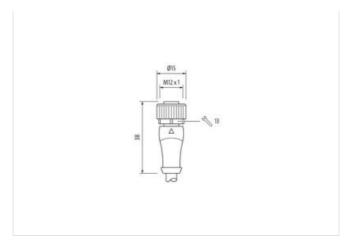


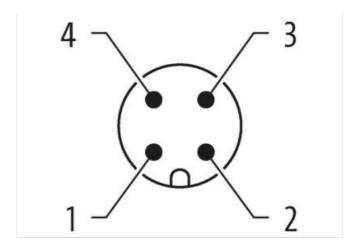






stay connected





Product may differ from Image



Cable length





3,7 m







Side 1 Tightening torque Mounting method Family construction form Thread suitable for corrugated tube (internal Ø) Coding Material Width across flats Degree of protection (EN IEC 60529) Side 2 Tightening torque Mounting method Family construction form Thread suitable for corrugated tube (internal Ø) Coding Material Width across flats Commercial data ECLASS-6.0 ECLASS-7.0 ECLASS-8.0	0,6 Nm inserted, screwed M12 M12 x 1 10 mm A PUR SW13 IP65, IP66K, IP67 0,6 Nm inserted, screwed M12 M12 x 1 10 mm A
Mounting method Family construction form Thread suitable for corrugated tube (internal Ø) Coding Material Width across flats Degree of protection (EN IEC 60529) Side 2 Tightening torque Mounting method Family construction form Thread suitable for corrugated tube (internal Ø) Coding Material Width across flats Commercial data ECLASS-6.0 ECLASS-7.0 ECLASS-8.0	inserted, screwed M12 M12 x 1 10 mm A PUR SW13 IP65, IP66K, IP67 0,6 Nm inserted, screwed M12 M12 x 1 10 mm
Family construction form Thread suitable for corrugated tube (internal Ø) Coding Material Width across flats Degree of protection (EN IEC 60529) Side 2 Tightening torque Mounting method Family construction form Thread suitable for corrugated tube (internal Ø) Coding Material Width across flats Commercial data ECLASS-6.0 ECLASS-7.0 ECLASS-8.0	M12 x 1 10 mm A PUR SW13 IP65, IP66K, IP67 0,6 Nm inserted, screwed M12 M12 x 1 10 mm
Thread suitable for corrugated tube (internal Ø) Coding Material Width across flats Degree of protection (EN IEC 60529) Side 2 Tightening torque Mounting method Family construction form Thread suitable for corrugated tube (internal Ø) Coding Material Width across flats Commercial data ECLASS-6.0 ECLASS-7.0 ECLASS-8.0	M12 x 1 10 mm A PUR SW13 IP65, IP66K, IP67 0,6 Nm inserted, screwed M12 M12 x 1 10 mm
suitable for corrugated tube (internal Ø) Coding Material Width across flats Degree of protection (EN IEC 60529) Side 2 Tightening torque Mounting method Family construction form Thread suitable for corrugated tube (internal Ø) Coding Material Width across flats Commercial data ECLASS-6.0 ECLASS-7.0 ECLASS-8.0	10 mm A PUR SW13 IP65, IP66K, IP67 0,6 Nm inserted, screwed M12 M12 x 1 10 mm
Coding Material Width across flats Degree of protection (EN IEC 60529) Side 2 Tightening torque Mounting method Family construction form Thread suitable for corrugated tube (internal Ø) Coding Material Width across flats Commercial data ECLASS-6.0 ECLASS-7.0 ECLASS-8.0	PUR SW13 IP65, IP66K, IP67 0,6 Nm inserted, screwed M12 M12 x 1 10 mm
Material Width across flats Degree of protection (EN IEC 60529) Side 2 Tightening torque Mounting method Family construction form Thread suitable for corrugated tube (internal Ø) Coding Material Width across flats Commercial data ECLASS-6.0 ECLASS-7.0 ECLASS-8.0	PUR SW13 IP65, IP66K, IP67 0,6 Nm inserted, screwed M12 M12 x 1 10 mm
Width across flats Degree of protection (EN IEC 60529) Side 2 Tightening torque Mounting method Family construction form Thread suitable for corrugated tube (internal Ø) Coding Material Width across flats Commercial data ECLASS-6.0 ECLASS-7.0 ECLASS-8.0	SW13 IP65, IP66K, IP67 0,6 Nm inserted, screwed M12 M12 x 1 10 mm
Degree of protection (EN IEC 60529) Side 2 Tightening torque Mounting method Family construction form Thread suitable for corrugated tube (internal Ø) Coding Material Width across flats Commercial data ECLASS-6.0 ECLASS-7.0 ECLASS-8.0	UP65, IP66K, IP67 0,6 Nm inserted, screwed M12 M12 x 1 10 mm
Side 2 Tightening torque Mounting method Family construction form Thread suitable for corrugated tube (internal Ø) Coding Material Width across flats Commercial data ECLASS-6.0 ECLASS-7.0 ECLASS-8.0	0,6 Nm inserted, screwed M12 M12 x 1 10 mm
Tightening torque Mounting method Family construction form Thread suitable for corrugated tube (internal Ø) Coding Material Width across flats Commercial data ECLASS-6.0 ECLASS-7.0 ECLASS-8.0	inserted, screwed M12 M12 x 1 10 mm
Mounting method Family construction form Thread suitable for corrugated tube (internal Ø) Coding Material Width across flats Commercial data ECLASS-6.0 ECLASS-7.0 ECLASS-8.0	inserted, screwed M12 M12 x 1 10 mm
Family construction form Thread suitable for corrugated tube (internal Ø) Coding Material Width across flats Commercial data ECLASS-6.0 ECLASS-7.0 ECLASS-8.0	M12 x 1 10 mm
Thread suitable for corrugated tube (internal Ø) Coding Material Width across flats Commercial data ECLASS-6.0 ECLASS-7.0 ECLASS-8.0	M12 x 1 10 mm
Suitable for corrugated tube (internal Ø) Coding Material Width across flats Commercial data ECLASS-6.0 ECLASS-7.0 ECLASS-8.0	10 mm
Coding Material Width across flats Commercial data ECLASS-6.0 ECLASS-7.0 ECLASS-8.0	
Material Width across flats Commercial data ECLASS-6.0 ECLASS-7.0 ECLASS-8.0	٨
Width across flats Commercial data ECLASS-6.0 ECLASS-7.0 ECLASS-8.0	A
Commercial data ECLASS-6.0 ECLASS-7.0 ECLASS-8.0	PUR
ECLASS-6.0 ECLASS-7.0 ECLASS-8.0	SW13
ECLASS-7.0 ECLASS-8.0	
ECLASS-8.0	27279218
	27279218
	27279218
ECLASS-9.0	27060311
ECLASS-10.1	27060311
ECLASS-11.1	27060311
ECLASS-12.0	27060311
ETIM-5.0	EC001855
customs tariff number	85444290
GTIN	4048879690881
Packaging unit	4040079090001



stay connected

Operating voltage AC max.	250 V
Operating voltage DC max.	250 V
Operating voltage AC (UL-listed)	30 V
Operating voltage DC (UL-listed)	30 V
Current operating per contact max.	4 A
Installation Connection	
Mounting set	M12 x 1
Device protection Electrical	
Additional condition protection degree	inserted, screwed
Pollution Degree	3
Rated surge voltage	2,5 kV
Material group (IEC 60664-1)	I
Mechanical data Material data	
Coating locking	Nickeled
Coating of fitting	nickel plated
Locking material	Zinc die-casting
Material screw connection	Zinc die-casting
Mechanical data Mounting data	
Mounting method	inserted, screwed, Shaking protection
	inserted, Screwed, Straking protection
Environmental characteristics Climatic	
Operating temperature min.	-25 °C
Operating temperature max.	85 °C
Additional condition temperature range	depending on cable quality
Important installation notes	
Note on strain relief	Protect the connectors by suitable measures from mechanical loads, e.g. by the usage of cable ties.
Note on bending radius	Attention: Observe the permissible bending radii when laying cables, as the IP protection class can be endangered by excessive bending forces.
Conformity	
Product standard	DIN EN 61076-2-101 (M12)
Installation Cable	
•	brown block blue white
vire arrangement	brown, black, blue, white
Cable identification Cable Type	3
Jacket Color	
Type of Certificate	gray
Amount stranding	1
Stranding	4 wires twisted
vire arrangement	brown, black, blue, white
Cable weigth	36,3 g/m
Material jacket	PUR
Shore hardness jacket	90 ± 5 Shore A
Freedom from ingredients (jacket)	
	lead-free, cadmium-free, CFC-free, halogen-free, silicone-free
Outer-diameter (jacket)	4,5 mm
Folerance outer diameter (sheath)	±5%
Material wire insulation	PP .
Amount wires	4
Outer diameter insulation	1,25 mm
Outer diameter tolerance core insulation	± 5 % 70 ± 5 Shore D
Shore hardness wire insulation	



Amount strands (wire)	42
Diameter of single wires	0,1 mm
Conductor crosssection (wire)	0,34 mm ²
Material conductor wire	Stranded copper wire, bare
Conductor type (wire)	strand class 6
Nominal voltage AC max.	300 V
Current load capacity (standard)	to DIN VDE 0298-4
Current load capacity min. wire	4,8 A
Electrical resistance line constant wire	57 Ω/km @ 20 °C
AC withstand voltage (wire - wire)	2,5 kV @ 60 s
Power frequency withstand voltage (wire - jacket)	2,5 kV @ 60 s
Min. operating temperature (static)	-40 °C
Max. operating temperature (fixed)	80 °C / 90 °C @ 10000 h Operation
Operating temperature min. (dynamic)	-25 °C
Operating temperature max. (dynamic)	80 °C / 90 °C @ 10000 h Operation
Flame resistance	IEC 60332-2-2 UL 1581 § 1090 UL 1581 § 1100 FT2
chemical resistance	Good, application-related testing
Gasoline resistance	Good, application-related testing
Oil resistance	Good, application-related testing DIN EN 60811-404
Bending radius (fixed)	5 x Outer diameter
Bending radius (dynamic)	10 x Outer diameter
No. of bending cycles (C-track)	10 Mio. @ 25 °C
Traversing distance (C-track)	10 m @ 25 °C horizontal
Travel speed (C-track)	3 m/s @ 25 °C
No. of torsion cycles	2 Mio.
Torsion stress	± 180 °/m
Torsion speed	35 cycles/min