

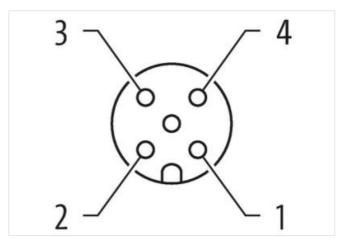
## M12 male 0° / M12 female 0° A-cod.

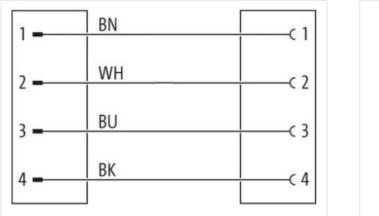
PVC 4x0.34 bk UL/CSA 3.4m

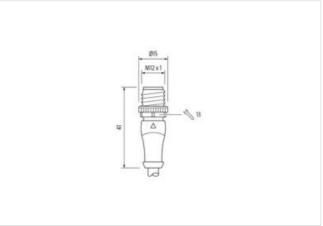
Male straight – female straight M12 – M12, 4-pole Art-No. 7005 - M12 Lite - (plastic hexagonal screw) on request Plastic housings with good resistance against chemicals and oils. The resistance to aggressive media should be individually tested for your application. Further details on request. Further cable lengths on request.

## Link to Product



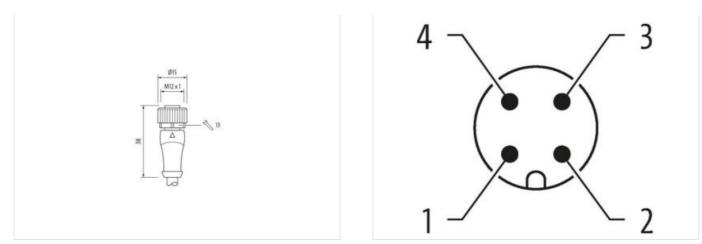






The information in this Product-PDF has been compiled with the utmost care. Liability for the correctness completeness and topicality of the information is restricted to gross negligence. Version: 2024-06-24





Product may differ from Image



| Cable length   | 3,4 m             |
|--|-------------------|
| Side 1   |                   |
| Tightening torque                                    | 0,6 Nm            |
| Mounting method                                      | inserted, screwed |
| Family construction form                             | M12               |
| Thread   | M12 x 1           |
| suitable for corrugated tube (internal Ø)            | 10 mm             |
| Coding   | A                 |
| Material   | PUR               |
| Width across flats                                   | SW13              |
| Degree of protection (EN IEC 60529)                  | IP65, IP66K, IP67 |
| Side 2   |                   |
| Tightening torque                                    | 0,6 Nm            |
| Mounting method                                      | inserted, screwed |
| Family construction form                             | M12               |
| Thread   | M12 x 1           |
| suitable for corrugated tube (internal $\emptyset$ ) | 10 mm             |
| Coding   | A                 |
| Material   | PUR               |
| Width across flats                                   | SW13              |
| Commercial data                                      |                   |
| ECLASS-6.0   | 27279218          |
| ECLASS-7.0   | 27279218          |
| ECLASS-8.0   | 27279218          |
| ECLASS-9.0   | 27060311          |
| ECLASS-10.1  | 27060311          |
| ECLASS-11.1  | 27060311          |
| ECLASS-12.0  | 27060311          |
| ETIM-5.0   | EC001855          |
| customs tariff number                                | 85444290          |
| GTIN   | 4048879515863     |
| Packaging unit                                       | 1                 |

The information in this Product-PDF has been compiled with the utmost care. Liability for the correctness completeness and topicality of the information is restricted to gross negligence. Version: 2024-06-24



## Electrical data | Supply

| Electrical data   Supply  |   |
|---|---|
| Operating voltage AC max.   | 250 V   |
| Operating voltage DC max.   | 250 V   |
| Operating voltage AC (UL-listed)  | 30 V  |
| Operating voltage DC (UL-listed)  | 30 V  |
| Current operating per contact max.  | 4 A   |
| Installation   Connection   |   |
| Mounting set  | M12 x 1   |
| Device protection   Electrical  |   |
| Additional condition protection degree  | inserted, screwed   |
| Pollution Degree  | 3   |
| Rated surge voltage   | 2,5 kV  |
| Material group (IEC 60664-1)  |   |
| Mechanical data   Material data   |   |
| Coating locking   | Nickeled  |
| Coating of fitting  | nickel plated   |
| Locking material  | Zinc die-casting  |
| Material screw connection   | Zinc die-casting  |
|   |   |
| Mechanical data   Mounting data   |   |
| Mounting method   | inserted, screwed, Shaking protection   |
| Environmental characteristics   Climatic  |   |
| Operating temperature min.  | -25 °C  |
| Operating temperature max.  | 85 °C   |
| Additional condition temperature range  | depending on cable quality  |
| Important installation notes  |   |
| Note on strain relief   | Protect the connectors by suitable measures from mechanical loads, e.g. by the usage of cable ties.   |
| Note on bending radius  | Attention: Observe the permissible bending radii when laying cables, as the IP protection class can be endangered by excessive bending forces.                                  |
| Conformity  |   |
| Product standard  | DIN EN 61076-2-101 (M12)  |
| Installation   Cable  |   |
| wire arrangement  | brown, black, blue, white   |
| Cable identification  | 614   |
| Cable Type  | 1   |
| Jacket Color  | black   |
| Type of Certificate   | black   |
|   | cURus   |
| Amount stranding  |   |
| 0   | cURus   |
| Stranding   | cURus<br>1  |
| Stranding<br>wire arrangement   | cURus<br>1<br>4 wires twisted   |
| Stranding<br>wire arrangement<br>Cable weigth   | cURus   1   4 wires twisted   brown, black, blue, white   |
| Stranding<br>wire arrangement<br>Cable weigth<br>Material jacket  | cURus   1   4 wires twisted   brown, black, blue, white   40,7 g/m  |
| Stranding<br>wire arrangement<br>Cable weigth<br>Material jacket<br>Shore hardness jacket   | cURus   1   4 wires twisted   brown, black, blue, white   40,7 g/m   PVC  |
| Stranding<br>wire arrangement<br>Cable weigth<br>Material jacket<br>Shore hardness jacket<br>Freedom from ingredients (jacket)  | cURus   1   4 wires twisted   brown, black, blue, white   40,7 g/m   PVC   85 ± 5 Shore A   |
| Cable weigth<br>Material jacket<br>Shore hardness jacket<br>Freedom from ingredients (jacket)<br>Outer-diameter (jacket)  | cURus   1   4 wires twisted   brown, black, blue, white   40,7 g/m   PVC   85 ± 5 Shore A   lead-free, cadmium-free, CFC-free, silicone-free                                    |
| Stranding<br>wire arrangement<br>Cable weigth<br>Material jacket<br>Shore hardness jacket<br>Freedom from ingredients (jacket)<br>Outer-diameter (jacket)<br>Tolerance outer diameter (sheath)  | cURus   1   4 wires twisted   brown, black, blue, white   40,7 g/m   PVC   85 ± 5 Shore A   lead-free, cadmium-free, CFC-free, silicone-free   5 mm                             |
| Stranding<br>wire arrangement<br>Cable weigth<br>Material jacket<br>Shore hardness jacket<br>Freedom from ingredients (jacket)<br>Outer-diameter (jacket)   | cURus   1   4 wires twisted   brown, black, blue, white   40,7 g/m   PVC   85 ± 5 Shore A   lead-free, cadmium-free, CFC-free, silicone-free   5 mm   ± 5 %                     |
| Stranding<br>wire arrangement<br>Cable weigth<br>Material jacket<br>Shore hardness jacket<br>Freedom from ingredients (jacket)<br>Outer-diameter (jacket)<br>Tolerance outer diameter (sheath)<br>Material wire insulation  | cURus   1   4 wires twisted   brown, black, blue, white   40,7 g/m   PVC   85 ± 5 Shore A   lead-free, cadmium-free, CFC-free, silicone-free   5 mm   ± 5 %   PVC               |
| Stranding<br>wire arrangement<br>Cable weigth<br>Material jacket<br>Shore hardness jacket<br>Freedom from ingredients (jacket)<br>Outer-diameter (jacket)<br>Tolerance outer diameter (sheath)<br>Material wire insulation<br>Amount wires                              | cURus   1   4 wires twisted   brown, black, blue, white   40,7 g/m   PVC   85 ± 5 Shore A   lead-free, cadmium-free, CFC-free, silicone-free   5 mm   ± 5 %   PVC   4           |
| Stranding<br>wire arrangement<br>Cable weigth<br>Material jacket<br>Shore hardness jacket<br>Freedom from ingredients (jacket)<br>Outer-diameter (jacket)<br>Tolerance outer diameter (sheath)<br>Material wire insulation<br>Amount wires<br>Outer diameter insulation | cURus   1   4 wires twisted   brown, black, blue, white   40,7 g/m   PVC   85 ± 5 Shore A   lead-free, cadmium-free, CFC-free, silicone-free   5 mm   ± 5 %   PVC   4   1,25 mm |

The information in this Product-PDF has been compiled with the utmost care. Liability for the correctness completeness and topicality of the information is restricted to gross negligence. Version: 2024-06-24



| Ingredient freeness wire insulation               | lead-free, cadmium-free, CFC-free, silicone-free     |
|---|--|
| Amount strands (wire)                             | 19   |
| Diameter of single wires                          | 0,15 mm  |
| Conductor crosssection (wire)                     | 0,34 mm <sup>2</sup>                                 |
| Material conductor wire                           | Stranded copper wire, bare                           |
| Conductor type (wire)                             | Strand class 5                                       |
| Nominal voltage AC max.                           | 300 V  |
| Current load capacity (standard)                  | to DIN VDE 0298-4                                    |
| Current load capacity min. wire                   | 4,8 A  |
| Electrical resistance line constant wire          | 57 Ω/km @ 20 °C                                      |
| AC withstand voltage (wire - wire)                | 2 kV @ 60 s  |
| Power frequency withstand voltage (wire - jacket) | 2 kV @ 60 s  |
| Min. operating temperature (static)               | -30 °C   |
| Max. operating temperature (fixed)                | 0° C   |
| Operating temperature min. (dynamic)              | -5 °C  |
| Operating temperature max. (dynamic)              | 80 °C  |
| UV resistance                                     | DIN EN ISO 4892-2 A                                  |
| Flame resistance                                  | IEC 60332-2-2   UL 1581 § 1090   UL 1581 § 1100 FT2  |
| chemical resistance                               | Good, application-related testing                    |
| Gasoline resistance                               | Good, application-related testing                    |
| Oil resistance                                    | DIN EN 60811-404   Good, application-related testing |
| Bending radius (fixed)                            | 5 x Outer diameter                                   |
| Bending radius (dynamic)                          | 10 x Outer diameter                                  |

The information in this Product-PDF has been compiled with the utmost care. Liability for the correctness completeness and topicality of the information is restricted to gross negligence. Version: 2024-06-24