

2

3


M12 male 0° D-cod. / RJ45 male 0° shielded

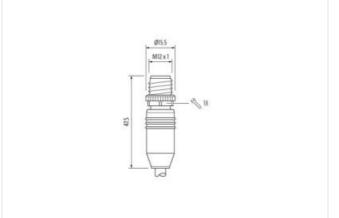
PUR 1x4xAWG22 shielded gn UL/CSA+drag ch. 2m

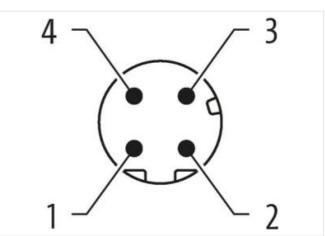
Male straight – male straight M12 – RJ45, 4-pole D-coded shielded Ethernet CAT5 Further cable lengths on request. Plastic housings with good resistance against chemicals and oils. The resistance to aggressive media should be individually tested for your application. Further details on request.

Link to Product

Illustration







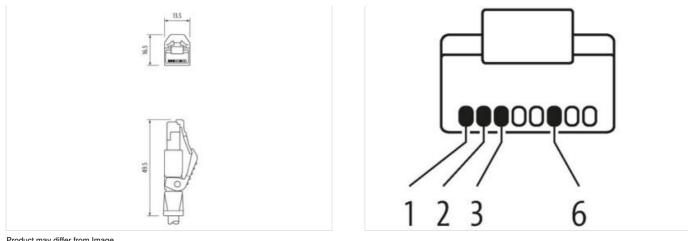
YE

WH

OG

BU





Product may differ from Image



Cable length	2 m
Side 1	
Tightening torque	0,6 Nm
Mounting method	inserted, screwed
Family construction form	M12
Thread	M12 x 1
Cable outlet	straight
Coding	D
Material	PUR
No. of poles	4
Width across flats	SW13
Degree of protection (EN IEC 60529)	IP67
Side 2	
Mounting method	pluggable
Family construction form	RJ45
Cable outlet	straight
Material	PUR
No. of poles	4
Degree of protection (EN IEC 60529)	IP20
Commercial data	
ECLASS-6.0	27061801
ECLASS-6.1	27060307
ECLASS-7.0	27060307
ECLASS-8.0	27060307
ECLASS-9.0	27060307
ECLASS-10.1	27060307
ECLASS-11.1	27060307
ECLASS-12.0	27060307
ETIM-5.0	EC002599
customs tariff number	85444290
GTIN	4048879680905
Packaging unit	1
Electrical data Supply	

The information in this Product-PDF has been compiled with the utmost care. Liability for the correctness completeness and topicality of the information is restricted to gross negligence. Version: 2024-06-26

Murrelektronik ApS | Alexander Foss Gade 13, 1. | 9000 Aalborg | Fon +45 96 35 06 06 | Fax | shop@murrelektronik.dk | shop.murrelektronik.dk



Jurnet operating per contact max. 1,5 A Industrial communication CATS. Class D (ISO.IEG 1801:2002), (EN 50173-1) Jata transmission rate max. 100 MBHs Industrial communication Ethernet Iunciton Full duplax Device protection Ethernet function Full duplax Device protection Ethernet function insertal, screwed Oblination Degree S Bated candition protection duplane insertal, screwed Oblination Degree S Bated candition protection duplane Vibut Mechanical data Material group (EG Boost-1) Insertal group (EG Boost-1) I Mechanical data Material data Zan de-canting Mechanical data Material data Zan de-canting Mechanical data Material data Zan de-canting Mechanical data Material data Zan Condition Device protection (S) Offantic Zan Condition target screwed, Shaking protection Environmental characteristics Offantic Zan Condition targetscrewer ange data group cable quality Maperial paraphratume max. Zan Condition targetscrewer ange data group cable quality Material data Material data <	Operating voltage DC may	60.1/
industrial communicationCATS, Class. D (SO/IEC 11801:2002), (EN 50175-1)indust transmission of an (an (an (an (an (an (an (an (an (an	Operating voltage DC max.	60 V
ransfer parametersCATS. Class D (ISO/IEC 11801.2002), (EN 50173-1)tata transmission rate max.100 MBirsindisatival communication Ethernet uncurrentFull duptaxtransmission rate max.Full duptaxberker protection Ethernet uncurrent100 duptaxberker protection (Ethernet uncurrent3controllion protection ethernet3controllion protection ethernet3controllion protection ethernet3controllion protection ethernet3controllion protection ethernet3distrial group (EC 66664-1)1distrial group (EC 66664-1)1distrial for corrupted hose3distrial for corrupted hose2distrial for corrupted hose <td></td> <td>ι,υ Μ</td>		ι,υ Μ
tata transmission rate max. 100 MBHs industrial communication [Electrical Full duplex Device protection [Electrical industrial condition protection degree industrial condition protection degree without Mechanical data I Mounting data industrial protection Mechanical data I Mounting data industrial condition protection degree Mechanical data I Mounting data gerearding on coble quality Mechanical data I Mounting method industrial condition protection degree Mechanical data I Mounting data gerearding condition protection degree Mechanical data I Mounting and when support cobles, e.g. by the usage of cable ties. Inter on strain relief Potect the connectors by suitable measures from mechanicol loade, e.	Industrial communication	
Industrial communication Ethernet lumbic subsection Full duplex Darke protection Ethernet lumbic subsection Full duplex Darke protection Ethernet lumbic subsection Inserted, surewed Middinal condition protection degree 3 Status surge voltage 1 NV Material group (EE 66664-1) I Mechanicat data United Mechanicat data Vac de-casting Mechanicat data Mounting data Vac de-casting Mechanicat data Mounting data Vac de-casting Mechanicat data Mounting data S ² O Maperature max. S ² O Maperature max. <td< td=""><td>Transfer parameters</td><td>CAT5, Class D (ISO/IEC 11801:2002), (EN 50173-1)</td></td<>	Transfer parameters	CAT5, Class D (ISO/IEC 11801:2002), (EN 50173-1)
uplexFull diplexDevice protection I Electricadidional condition protection degreeinserted, screweddidional condition protection degree3lated surge voltage1 kVlaterel argong (EG 0664-1)it NVlaterel argong (EG 0664-1)it diductlaterel argong	Data transmission rate max.	100 MBit/s
Device protocion Electrical Inserted, screwed didional condition protection degree inserted, screwed diducinal condition protection degree inserted, screwed diducinal condition protection degree inserted, screwed diducinal condition protection degree inserted, screwed discinal condition protection degree without Mechanical data without Mechanical data Micoled Sortour for corrugade those without Mechanical data Mounting data Zine die-casting Mechanical data Mounting data Sinserted, screwed, Shaking protection Environmental characteristics Climatu 25 °C operating temperature min. 25 °C operating temperature min. 45 °C operating temperature max. 85 °C didional condition temperature ranze depending on cable quality important installation notes Environmental characteristics Climatu lote on strain relief Protect the connectors by suitable measures from mechanical loads, e.g. by the usage of cable tees. lote on strain relief Protect the connectors by suitable measures from mechanical loads, e.g. by the (screwer buding tocks)	Industrial communication Ethernet fun	Ictionality
additional condition protection degree inserted, screwed failuition Degree 3 additional condition protection degree 1 failuition Degree 3 additional condition protection degree 1 failuition Degree 3 additing upper degree 3 failuition degree 1 Mechanical data 1 Mechani	duplex	Full duplex
Polution Degree 3 Rated surge voltage 1 KV Rated surge voltage 1 KV Material group (ICE 6068-1) 1 Mechanical data without Mechanical data without Mechanical data Nickeled Sonitou for corrugated hese without Mechanical data Mounting data Since die-casting Mechanical data Mounting data Inserted, screwed, Shaking protection Environmental characteristics Climatio Si °C Operating temperature max. 45 °C Additional condition temperature range depending on cable quality Important installation notes Protect the connectors by suitable measures from mechanical loads, e.g. by the usage of cable ties. Conformity Colden strain relief Protect the connectors by suitable measures from mechanical loads, e.g. by the usage of cable ties. Stable identification DIN EN 61076-2-101 (M12) Installation (Colden strain relief) Environment while, yellow, blue, orange Side identification Stable identification GS 9 Side identification Stable identification GS 9 Side identification Stable identification G	Device protection Electrical	
Polution Degree 3 Rated surge voltage 1 KV Rated surge voltage 1 KV Material group (ICE 6068-1) 1 Mechanical data without Mechanical data without Mechanical data Nickeled Sonitou for corrugated hese without Mechanical data Mounting data Since die-casting Mechanical data Mounting data Inserted, screwed, Shaking protection Environmental characteristics Climatio Si °C Operating temperature max. 45 °C Additional condition temperature range depending on cable quality Important installation notes Protect the connectors by suitable measures from mechanical loads, e.g. by the usage of cable ties. Conformity Colden strain relief Protect the connectors by suitable measures from mechanical loads, e.g. by the usage of cable ties. Stable identification DIN EN 61076-2-101 (M12) Installation (Colden strain relief) Environment while, yellow, blue, orange Side identification Stable identification GS 9 Side identification Stable identification GS 9 Side identification Stable identification G	Additional condition protection degree	inserted, screwed
tate a surge voltage 1 kV taterial group (IEC 60664-1) 1 Mechanical data interial corrugated hose without Mechanical data interial data interial corrugated hose without Mechanical data [Material data Zinc die-casting Nickeled costing material Zinc die-casting Mechanical data [Mounting data Inc die-casting Mechanical data [Mounting data Sinc die-casting Mechanical data [Mounting data Inc die-casting Ginc die casting Sinc die-casting Mechanical data [Mounting data Inc die-casting Ginc die Casting Sinc die Casting Mechanical data [Mounting data Ginc die Casting Ginc die Casting Ginc die Casting Mechanical data [Mounting data Ginc die Casting Ginc die Casting Ginc die Casting Mechanical condition temperature max. 85 °C Ginc die Casting Ginc die Casting Mounting radius Conformity Forteet the connectors by suitable measures from mechanical loads, e.g. by the usage of cable files. Conformity Conformity Conformity Forteet the connectors by suitable measures from mechanical loads, e.g. by the usage o	Pollution Degree	
Material group (IEC 60664-1) I Mechanical data witout Mechanical data witout Mechanical data Material data Mechanical data Material data Dating locking Nickeled Dating locking Sickeled Mechanical data Mounting method Inserted, screwed, Shaking protection Mechanical data Muthing method inserted, screwed, Shaking protection Environmental characteristics Climatic Sickeled Sic C Operating temperature max. 85 °C Operating temperature max. 85 °C Interview depending on cable quality Important installation notes Materiton: Observe the permissible bending radii when laying cables, e.g. by the usage of cable ties. Instal an rolled Protect the connectors by suitable measures from mechanical loads, e.g. by the usage of cable ties. Instal and roll Protect the connectors by suitable measures from mechanical loads, e.g. by the usage of cable ties. Instal weight Qirean Sice on banding radius Attention: Observe the permissible banding tradii when laying cables, e.g. by the usage of cable ties.	Rated surge voltage	1 kV
Mechanical data without Borneur for oarrugated hose without Wechanical data [Material data Kokeled Souring locking Kokeled Considing indexing Sine die casting Wechanical data [Mounting data inserted, screwed, Shaking protection Environmental obhanderristics [Climat isserted, screwed, Shaking protection Spearling temporature man. 62 °C Opperating temporature man. 63 °C Opperating temporature man. 63 °C Ideinal condition temporature man. 63 °C Ideinal condition temporature man. 64 °C Idein standition Cobserve the permissible bending radi	Material group (IEC 60664-1)	
contour for corrugated hose without Mechanical dial Material data Sine decasting Mechanical dial Mounting data Zine decasting Mechanical dial Mounting data Sine stead, screwed, Shaking protection Environmental characteristics Climatic Son Constructions Environmental characteristics Climatic Son Constructions Environmental characteristics Climatic Son Constructions Environmental characteristics Climatic Bon Constructions Environmental characteristics Climatic Son Constructions Environmental characteristics Climatic Bon Constructions Internet Constructions and son Constructions by suitable measures from mechanical loads, e.g. by the usage of cable files. Internet Constructions Class con the permissible bending radii when laying cables, as the IP protection class can be endangered by excessive bending forces. Conformity Katention: Coserve the permissible bending radii when laying cables, as the IP protection class can be endangered by excessive bending forces. Conformity Katention: Coserve the permissible bending radii when laying cables, as the IP protection class can be endangered by excessive bending forces. Conformity Katention: Coserve the permissible bending radii when laying cables, as the IP protection class can be endangered by excessive bending forces.<	Mechanical data	
Mechanical dia Material data Decking locking Nickeled Cording material Zinc die-casting Mechanical dia I Mounting data inserted, sorewed, Shaking protection Environmental characteristics Climatic Environmental characteristics Climatic Operating temperature min. 25 °C Operating temperature max. 65 °C dictional condition temperature range depending on cable quality Important installation notes Materion: Observe the permissible bending radii when laying cables, e.g. by the usage of cable tiles. Attention: Observe the permissible bending radii when laying cables, e.g. by the usage of cable tiles. Materion: Observe the permissible bending radii when laying cables, e.g. by the usage of cable tiles. Contomity Victo standard DIN EN 61076-2101 (M12) Installation Cable Seveensive bending radii when laying cables, as the IP protection class can be endangered by excessive bending forces. Seveensitze Coll Clinatic Cull Rus Seveensitze Seveensive bending radii when laying cables, as the IP protection class can be endangered by excessive bending forces. Contomity Victo standard DIN EN 61076-2101 (M12) Sevelet Cable folicate CURus		without
basing locking Nickeled acking material Zinc die-casting Mechanical data Mounting data Inserted, screwed, Shaking protection Environmental characteristics Climatic -25 °C Opperating temperature min. -25 °C Opperating temperature max. 85 °C diditional condition temperature may depending on cable quality Important Installation notes	ç	Without
Solution Time of the casting Mechanical data Mounting data inserted, screwed, Shaking protection Environmental characteristics Climatic >25 °C operating temperature min. -25 °C operating temperature min. -25 °C operating temperature min. -25 °C operating temperature max. 85 °C idditional condition temperature range depending on cable quality Important installation notes Important installation notes tote on strain relief Protect the connectors by suitable measures from mechanical loads, e.g. by the usage of cable ties. Attention: Observe the permissible bending radii when laying cables, as the IP protection class can be endangered by excessive bending forces. Conformity Importantion: Observe the permissible bending radii when laying cables, as the IP protection class can be endangered by excessive bending forces. Color green yea of Centification 659 cable identification 659 cable identification 655 % cable shielding (type) copper braid, finned cable shielding (coverage) 85 % table shielding (coverage) 85 % table sh	•	
Mechanical data Mounting data inserted, screwed, Shaking protection Environmental characteristics Climatic 25 °C operating temperature max. 86 °C deditional condition temperature may. depending on cable quality Important installation notes endending on cable quality lote on strain relief Protect the connectors by suitable measures from mechanical loads, e.g. by the usage of cable ties. Attention: Observe the parmissible bending radii when laying cables, as the IP protection class can be endengered by excessive bending forces. Conformity The tention: Observe the parmissible bending radii when laying cables, as the IP protection class can be endengered by excessive bending forces. Color BIN EN 61076-2-101 (M12) Installation / Cable tention: Observe the parmissible bending radii when laying cables, as the IP protection class can be endengered by excessive bending forces. Color green trea arrangement white, yellow, blue, orange aaket Color green sale identification 659 aaket Goldr green sale shelding (type) copper braid, timed aaket Color green sale shelding (type) copper braid, timed <	Coating locking	
Nounting method inserted, screwed, Shaking protection Environmental characteristics Climatic -25 °C opperating temperature min. -25 °C opperating temperature max. 85 °C idditional condition temperature range depending on cable quality Important installation notes	Locking material	Zinc die-casting
Environmental characteristics Climatic opparating temperature min. -25 °C opparating temperature max. 85 °C odditional condition temperature max. 65 °C objerating temperature max. 65 °C off on the max off opperating temperature max. 65 °C off opperating temperature max. 0 IN EN 61076-2-101 (M12) Installation Cable DIN EN 61076-2-101 (M12) vire arrangement white, yellow, blue, orange vire of Certificate CURus umount standing 1 vire arrangement white, wellow, blue, orange vire of Certificate cupper braid, timed vire arrangement white, yellow,	Mechanical data Mounting data	
operating temperature min. -25 °C operating temperature max. 85 °C odditional condition temperature range depending on cable quality Important installation notes Important installation notes kole on strain relief Protect the connectors by suitable measures from mechanical loads, e.g. by the usage of cable ties. Attention: Observe the permissible bending radii when laying cables, as the IP protection class can be endangered by excessive bending forces. Conformity Product standard DIN EN 61076-2-101 (M12) Installation Cable Soft ire arrangement white, yellow, blue, orange acket Color green cybe of childitate cJURs worunt stranding 1 tarding 4 wires around Core filler twisted cable shielding (coverage) 85 % tarding Fleece, Foil tiller yes varies ariangement white, yellow, blue, orange tarding 89.1 g/m tarding Fleece, Foil tarding 90.1 g/m tarding 90.1 g/m tarding <td< td=""><td>Mounting method</td><td>inserted, screwed, Shaking protection</td></td<>	Mounting method	inserted, screwed, Shaking protection
Apperating temperature max. 85 °C idditional condition temperature range depending on cable quality Important installation notes Environmentation provide the connectors by suitable measures from mechanical loads, e.g. by the usage of cable ties. Iote on strain relief Protect the connectors by suitable measures from mechanical loads, e.g. by the usage of cable ties. Iote on bending radius Attention: Observe the permissible bending radii when laying cables, as the IP protection class can be endangered by excessive bending forces. Conformity Environmentation Product standard DIN EN 61076-2-101 (M12) Installation Cable Environmentation Vire arrangement white, yellow, blue, orange Stable identification 659 acket Color green Vype of Certificate cURus umount stranding 1 Stranding 4 wires around Core filler twisted Sable shielding (type) copper braid, tinned Sable shielding (type) sopper braid, tinned Sable weigth 89.1 g/m Atterial acket PUR Sable weigth 89.1 g/m Atterial acket 90 ± Shore A	Environmental characteristics Climation	
Operating temperature max. 85 °C idditional condition temperature range depending on cable quality Important installation notes Important installation notes lote on strain relief Protect the connectors by suitable measures from mechanical loads, e.g. by the usage of cable ties. lote on bending radius Attention: Observe the permissible bending radii when laying cables, as the IP protection class can be endangered by excessive bending forces. Conformity Protect the connectors by suitable measures from mechanical loads, e.g. by the usage of cable ties. Value on bending radius Attention: Observe the permissible bending radii when laying cables, as the IP protection class can be endangered by excessive bending forces. Conformity Protect the connectors by suitable measures from mechanical loads, e.g. by the usage of cable ties. Value of additional force DIN EN 61076-2-101 (M12) Installation Cable Value of additional force vire arrangement while, yellow, blue, orange saket Color green vigre of Certificate cURus umount stranding 1 stranding 4 wires around Core filler twisted Sable shielding (type) copper braid, tinned Sable shielding (type) coppe	Operating temperature min.	-25 °C
Important installation notes Note on strain relief Protect the connectors by suitable measures from mechanical loads, e.g. by the usage of cable ties. Note on bending radius Attention: Observe the permissible bending radii when laying cables, as the IP protection class can be endangered by excessive bending forces. Conformity Verduct standard Verduct standard DIN EN 61076-2-101 (M12) Installation Cable Installation Cable vire arrangement white, yellow, blue, orange acket Color green vype of Certificate cURus umount stranding 1 stranding 4 wires around Core filler twisted able shielding (type) copper braid, tinned bable shielding (coverage) 85 % tararangement white, yellow, blue, orange able shielding (type) copper braid, tinned cable shielding (type) green, Foil tiller yes dire arrangement white, yellow, blue, orange able shielding (type) gott part and	Operating temperature max.	85 °C
Note on strain relief Protect the connectors by suitable measures from mechanical loads, e.g. by the usage of cable ties. Attention: Observe the permissible bending radii when laying cables, as the IP protection class can be endangered by excessive bending forces. Conformity Product standard DIN EN 61076-2-101 (M12) Installation Cable Use of the connectors by suitable measures from mechanical loads, e.g. by the usage of cable ties. View atrangement White, yellow, blue, orange acket Color green Vype of Certificate CURus Mumout Stranding 1 atranding 4 wires around Core filler twisted cable shielding (type) copper braid, tinned cable shielding (coverage) 85 % atarding Fleece, Foil iller yes drive arrangement white, yellow, blue, orange able weight 89.1 g/m Atterial jacket PUR offer darmagement from ingredients (jacket) 90.4 shore A reader from ingredients (jacket) 19.4 free, CFC-free, halogen-free Duter-diameter (jacket) 7.4 mm offer darmater (jacket) 15 % <	Additional condition temperature range	depending on cable quality
Note on strain relief Protect the connectors by suitable measures from mechanical loads, e.g. by the usage of cable ties. Attention: Observe the permissible bending radii when laying cables, as the IP protection class can be endangered by excessive bending forces. Conformity Product standard DIN EN 61076-2-101 (M12) Installation Cable Use of the connectors by suitable measures from mechanical loads, e.g. by the usage of cable ties. View atrangement White, yellow, blue, orange acket Color green Vype of Certificate CURus Mumout Stranding 1 atranding 4 wires around Core filler twisted cable shielding (type) copper braid, tinned cable shielding (coverage) 85 % atarding Fleece, Foil iller yes drive arrangement white, yellow, blue, orange able weight 89.1 g/m Atterial jacket PUR offer darmagement from ingredients (jacket) 90.4 shore A reader from ingredients (jacket) 19.4 free, CFC-free, halogen-free Duter-diameter (jacket) 7.4 mm offer darmater (jacket) 15 % <	Important installation notes	
Attention: Observe the permissible bending radii when laying cables, as the IP protection class can be endangered by excessive bending forces. Conformity Virduct standard DIN EN 61076-2-101 (M12) Installation [Cable virduct standard White, yellow, blue, orange Sable identification 659 acket Color green ype of Certificate cURus umount stranding 1 stranding 4 wires around Core filler twisted cable shielding (type) coper braid, tinned Sable weigth 89,1 g/m Value weigth 89,1 g/m Sable weigth 89,1 g/m Cather form ingredients (jacket) lead-free, CFC-free, halogen-free Dute-diameter (jacket) 7,4 mm Color (inner jacket) 45 %		Protect the connectors by suitable measures from mechanical loads, e.g. by the usage of cable ties
Conformity DIN EN 61076-2-101 (M12) Installation Cable initial installation Cable irre arrangement white, yellow, blue, orange able identification 659 acket Color green ype of Certificate cURus wmount stranding 1 Stranding 4 wires around Core filler twisted Sable shelding (type) copper braid, tinned Sable shelding (coverage) 85 % aranding Fleece, Foil iller yes vire arrangement white, yellow, blue, orange able shelding (coverage) 85 % aranding Fleece, Foil iller yes vire arrangement white, yellow, blue, orange able weigth 89,1 g/m faterial jacket PUR brore Andress jacket 90 ± Shore A reedom from ingredients (jacket) lead-free, CFC-free, halogen-free Duber-diameter (jacket) 7.4 mm forearce outer diameter (sheath) ± 5 % faterial inner jacket TPE-V	Note on bending radius	Attention: Observe the permissible bending radii when laying cables, as the IP protection class can be
Andult Standard DIN EN 61076-2-101 (M12) Installation Cable White, yellow, blue, orange Sable identification 659 Sable identification 659 acket Color green ype of Certificate cURus wmount stranding 1 Stranding 4 wires around Core filler twisted Sable shielding (type) copper braid, tinned Sable shielding (coverage) 85 % Stranding Fleece, Foil iller yes varier argement white, yellow, blue, orange Sable weigth 89,1 g/m Atarial jacket PUR Shore hardness jacket 9± Shore A reactor filer (iacket) Iead-free, CFC-free, halogen-free Duter-diameter (jacket) 1/4 mm folarance outer diameter (sheath) ±5 % faterial inner jacket TPE-V Color (inner jacket) white	Conformity	
Installation Cable iire arrangement white, yellow, blue, orange Sable identification 659 acket Color green ype of Cartificate cURus umount stranding 1 Stranding 4 wires around Core filler twisted Sable shielding (type) copper braid, tinned Sable shielding (coverage) 85 % Stranding Fleece, Foil iller yes variangement white, yellow, blue, orange Sable weigth 89,1 g/m Ataerial jacket PUR Shore A 90 ± Shore A readom migredients (jacket) 1,4 mm Colarnee outer diameter (sheath) ± 5 % Ataerial inner jacket TPE-V Color (inner jacket) white	•	DIN EN 61076-2-101 (M12)
white, yellow, blue, orange Sable identification 659 acket Color green ype of Certificate cURus mount stranding 1 Stranding 4 wires around Core filler twisted Sable shielding (type) copper braid, tinned Sable shielding (coverage) 85 % Stranding Fleece, Foil Sable weigth 99 1 g/m Aterial jacket PUR Sable weigth 90 ± Shore A reedom from ingredients (jacket) lead-free, CFC-free, halogen-free Duter-diameter (jacket) 7,4 mm colerance outer diameter (sheath) ± 5 % Color (inner jacket) TPE-V Color (inner jacket) white		
Sable identification659acket Colorgreenype of CertificatecURusxmount stranding1Stranding4 wires around Core filler twistedSable shielding (type)copper braid, tinnedSable shielding (coverage)85 %BandingFleece, FoilFilleryesvire arrangementwhite, yellow, blue, orangeSable weigth89,1 g/mMaterial jacketPURShore hardness jacket90 ± Shore Areredom from ingredients (jacket)1,4 mmolerance outer diameter (sheath)± 5 %Material inner jacketTPE-VSolor (inner jacket)white	· · · ·	
acket ColorgreenType of CertificatecURusxmount stranding1Stranding4 wires around Core filler twistedCable shielding (type)copper braid, tinnedCable shielding (coverage)85 %RandingFleece, FoilFilleryesvire arrangementwhite, yellow, blue, orangeCable weigth89,1 g/mMaterial jacket90 ± Shore AFreedom from ingredients (jacket)iead-free, CFC-free, halogen-freeDuter-diameter (jacket)7,4 mmColerance outer diameter (sheath)± 5 %Material inner jacketTPE-VColor (inner jacket)white	wire arrangement	
vpc of Certificate cURus umount stranding 1 stranding 4 wires around Core filler twisted cable shielding (type) copper braid, tinned cable shielding (coverage) 85 % Banding Fleece, Foil filler yes virie arrangement white, yellow, blue, orange cable weigth 89,1 g/m Material jacket PUR Shore hardness jacket 90 ± Shore A reedom from ingredients (jacket) Iead-free, CFC-free, halogen-free Duter-diameter (jacket) 7,4 mm folerance outer diameter (sheath) ± 5 % Alaterial inner jacket TPE-V color (inner jacket) white	Cable identification	
Immount stranding1Stranding4 wires around Core filler twistedCable shielding (type)copper braid, tinnedCable shielding (coverage)85 %BandingFleece, FoilFilleryesvire arrangementwhite, yellow, blue, orangeCable weigth89,1 g/mMaterial jacket90 ± Shore AFreedom from ingredients (jacket)lead-free, CFC-free, halogen-freeDuter-diameter (jacket)7,4 mmColerance outer diameter (sheath)± 5 %Ataterial inner jacketTPE-VColor (inner jacket)white		-
Stranding4 wires around Core filler twistedCable shielding (type)copper braid, tinnedCable shielding (coverage)85 %BandingFleece, FoilStrandingFleece, FoilSilleryesvire arrangementwhite, yellow, blue, orangeCable weigth89,1 g/mMaterial jacketPURShore hardness jacket90 ± Shore AFreedom from ingredients (jacket)lead-free, CFC-free, halogen-freeDuter-diameter (jacket)7,4 mmFolerance outer diameter (sheath)± 5 %Material inner jacketTPE-VColor (inner jacket)white		
Cable shielding (type)copper braid, tinnedCable shielding (coverage)85 %BandingFleece, FoilFilleryesvire arrangementwhite, yellow, blue, orangeCable weigth89,1 g/mMaterial jacketPURShore hardness jacket90 ± Shore AFreedom from ingredients (jacket)lead-free, CFC-free, halogen-freeDuter-diameter (jacket)7,4 mmFolerance outer diameter (sheath)± 5 %Material inner jacketTPE-VColor (inner jacket)white		
Cable shielding (coverage)85 %BandingFleece, Foililleryesvire arrangementwhite, yellow, blue, orangeCable weigth89,1 g/mMaterial jacketPURShore hardness jacket90 ± Shore AFreedom from ingredients (jacket)lead-free, CFC-free, halogen-freeDuter-diameter (jacket)7,4 mmfolerance outer diameter (sheath)± 5 %Material inner jacketTPE-VColor (inner jacket)white		
BandingFleece, Foiliilleryesvire arrangementwhite, yellow, blue, orangeCable weigth89,1 g/mMaterial jacketPURShore hardness jacket90 ± Shore AFreedom from ingredients (jacket)lead-free, CFC-free, halogen-freeDuter-diameter (jacket)7,4 mmFolerance outer diameter (sheath)± 5 %Material inner jacketTPE-VColor (inner jacket)white		
illeryesvire arrangementwhite, yellow, blue, orangeCable weigth89,1 g/mMaterial jacketPURShore hardness jacket90 ± Shore AFreedom from ingredients (jacket)lead-free, CFC-free, halogen-freeDuter-diameter (jacket)7,4 mmFolerance outer diameter (sheath)± 5 %Material inner jacketTPE-VColor (inner jacket)white		
vire arrangement white, yellow, blue, orange Cable weigth 89,1 g/m Material jacket PUR Shore hardness jacket 90 ± Shore A Greedom from ingredients (jacket) lead-free, CFC-free, halogen-free Duter-diameter (jacket) 7,4 mm Folerance outer diameter (sheath) ± 5 % Material inner jacket TPE-V Color (inner jacket) white		
Cable weigth 89,1 g/m Material jacket PUR Shore hardness jacket 90 ± Shore A Freedom from ingredients (jacket) lead-free, CFC-free, halogen-free Duter-diameter (jacket) 7,4 mm Folerance outer diameter (sheath) ± 5 % Material inner jacket TPE-V Color (inner jacket) white		
Material jacket PUR Shore hardness jacket 90 ± Shore A reedom from ingredients (jacket) lead-free, CFC-free, halogen-free Duter-diameter (jacket) 7,4 mm Tolerance outer diameter (sheath) ± 5 % Material inner jacket TPE-V Color (inner jacket) white		
Shore hardness jacket 90 ± Shore A irreedom from ingredients (jacket) lead-free, CFC-free, halogen-free Duter-diameter (jacket) 7,4 mm folerance outer diameter (sheath) ± 5 % Material inner jacket TPE-V Color (inner jacket) white		-
Treedom from ingredients (jacket) lead-free, CFC-free, halogen-free Duter-diameter (jacket) 7,4 mm Tolerance outer diameter (sheath) ± 5 % Material inner jacket TPE-V Color (inner jacket) white		
Duter-diameter (jacket) 7,4 mm Folerance outer diameter (sheath) ± 5 % Material inner jacket TPE-V Color (inner jacket) white		
Tolerance outer diameter (sheath) ± 5 % Material inner jacket TPE-V Color (inner jacket) white		
Material inner jacket TPE-V Color (inner jacket) white		
Color (inner jacket) white	Material inner jacket	
	Material wire insulation	

The information in this Product-PDF has been compiled with the utmost care. Liability for the correctness completeness and topicality of the information is restricted to gross negligence. Version: 2024-06-26

Murrelektronik ApS | Alexander Foss Gade 13, 1. | 9000 Aalborg | Fon +45 96 35 06 06 | Fax | shop@murrelektronik.dk | shop.murrelektronik.dk



Amount wires	4
Outer diameter insulation	1,4 mm
Outer diameter tolerance core insulation	±5%
Shore hardness wire insulation	65 Shore D
Ingredient freeness wire insulation	lead-free, CFC-free, halogen-free
Amount strands (wire)	7
Diameter of single wires	22 AWG
Conductor crosssection (wire)	22 AWG
Material conductor wire	Stranded copper wire, bare
Nominal voltage AC max.	60 V
Current load capacity (standard)	to DIN VDE 0298-4
Current load capacity min. wire	4,8 A
Characteristic impedance	100 Ω ± 15 %
Electrical resistance line constant wire	55 Ω/km @ 20 °C
AC withstand voltage (wire - wire)	2 kV @ 60 s
Electrical capacity line constant (wire - wire)	50000 pF/km
Power frequency withstand voltage (wire - jacket)	2 kV @ 60 s
AC withstand voltage (wire - shield)	2 kV @ 60 s
Isolation resistance	5000 MΩ × km
Min. operating temperature (static)	-40 °C
Max. operating temperature (fixed)	0° C
Operating temperature min. (dynamic)	-30 °C
Operating temperature max. (dynamic)	70 °C
Flame resistance	UL 1581 § 1100 FT2 IEC 60332-2-2 UL 1581 § 1090
chemical resistance	Good, application-related testing
Gasoline resistance	Good, application-related testing
Oil resistance	DIN EN 60811-404 Good, application-related testing
Bending radius (fixed)	5 x Outer diameter
Bending radius (dynamic)	12 x Outer diameter
No. of bending cycles (C-track)	2 Mio.
Traversing distance (C-track)	5 m
Travel speed (C-track)	3,3 m/s

The information in this Product-PDF has been compiled with the utmost care. Liability for the correctness completeness and topicality of the information is restricted to gross negligence. Version: 2024-06-26

Murrelektronik ApS | Alexander Foss Gade 13, 1. | 9000 Aalborg | Fon +45 96 35 06 06 | Fax | shop@murrelektronik.dk | shop.murrelektronik.dk