

## M12 male 0° / M12 female 0° Y-cod. shielded

PUR AWG20/26 shielded gn U 10.5m

Ethernet CAT5
Male straight – female straight
M12 – M12, 8-pole
Y-coded
shielded

Transmission properties with channel transmission up to 50 m


Further cable lengths on request.

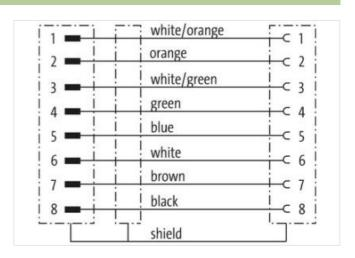
Plastic housings with good resistance against chemicals and oils.

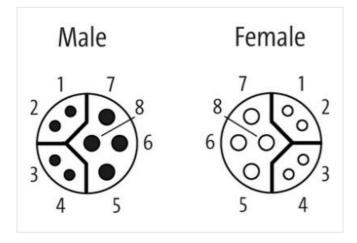
The resistance to aggressive media should be individually tested for your application. Further details on request.

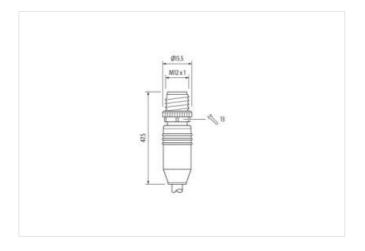
## **Link to Product**

## Illustration

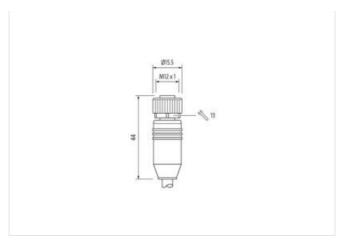












Product may differ from Image



Cable length	10,5 m
Side 1	
Tightening torque	0,6 Nm
Family construction form	M12
Thread	M12 x 1
Coding	Υ
Material	PUR
Width across flats	SW13
Side 2	
Tightening torque	0,6 Nm
Family construction form	M12
Thread	M12 x 1
Coding	Υ
Material	PUR
Commercial data	
ECLASS-6.0	27061801
ECLASS-6.1	27060307
ECLASS-7.0	27060307
ECLASS-8.0	27060307
ECLASS-9.0	27060307
ECLASS-10.1	27060307
ECLASS-11.1	27060307
ECLASS-12.0	27060307
ETIM-5.0	EC001855
customs tariff number	85444290
GTIN	4065909080832
Packaging unit	1
Electrical data   Supply	
Operating voltage AC max.	50 V
Operating voltage DC max.	50 V
Operating voltage AC (UL-listed)	30 V
Operating voltage DC (UL-listed)	30 V

The information in this Product-PDF has been compiled with the utmost care. Liability for the correctness completeness and topicality of the information is restricted to gross negligence. Version: 2024-06-24



stay connected

2	0,5 A
Operating current per power contact max.	6 A
Industrial communication	
Fransfer parameters	CAT5e, Class D (ISO/IEC 11801)
Data transmission rate max.	100 MBit/s
Industrial communication   Ethernet fund	etionality
duplex	Full duplex
Device protection   Electrical	
•	IDES IDES IDES
Degree of protection (EN IEC 60529)  Additional condition protection degree	IP65, IP67, IP68, IP66K inserted, screwed
Pollution Degree	3
Rated surge voltage	0.8 kV
Material group (IEC 60664-1)	U,0 KV
,	'
Mechanical data   Material data	
Coating locking	Nickeled
_ocking material	Zinc die-casting
Mechanical data   Mounting data	
Mounting method	inserted, screwed, Shaking protection
Environmental characteristics   Climatic	
Operating temperature min.	-25 °C
Operating temperature max.	85 °C
Additional condition temperature range	depending on cable quality
· · ·	depending on easie quality
Important installation notes	
Note on strain relief	Protect the connectors by suitable measures from mechanical loads, e.g. by the usage of cable ties.
Note on bending radius	<b>Attention:</b> Observe the permissible bending radii when laying cables, as the IP protection class can be endangered by excessive bending forces.
Installation   Cable	
wire arrangement	black, brown, white, blue, (orange-white, green, orange, green-white)
Cable identification	805
Jacket Color	green
Type of Certificate	
Type of Certificate	cURus
Amount stranding	1
Amount stranding Stranding	
Amount stranding Stranding Amount stranding (type 2)	1 4 wires around 1 Filler twisted 1
Amount stranding Stranding Amount stranding (type 2) Stranding (type 2)	1 4 wires around 1 Filler twisted  1 4 wires around Stranding combination with Filler twisted
Amount stranding Stranding Amount stranding (type 2) Stranding (type 2) Cable shielding (type)	1 4 wires around 1 Filler twisted 1 4 wires around Stranding combination with Filler twisted copper braid, tinned
Amount stranding  Stranding  Amount stranding (type 2)  Stranding (type 2)  Cable shielding (type)  Cable shielding (coverage)	1 4 wires around 1 Filler twisted 1 4 wires around Stranding combination with Filler twisted copper braid, tinned 85 %
Amount stranding  Stranding  Amount stranding (type 2)  Stranding (type 2)  Cable shielding (type)  Cable shielding (coverage)  Pair shielding (type)	1 4 wires around 1 Filler twisted 1 4 wires around Stranding combination with Filler twisted copper braid, tinned 85 % copper braid, tinned
Amount stranding Stranding Amount stranding (type 2) Stranding (type 2) Cable shielding (type) Cable shielding (coverage) Pair shielding (type) Banding	1 4 wires around 1 Filler twisted 1 4 wires around Stranding combination with Filler twisted copper braid, tinned 85 % copper braid, tinned Fleece, Foil
Amount stranding  Stranding  Amount stranding (type 2)  Stranding (type 2)  Cable shielding (type)  Cable shielding (coverage)  Pair shielding (type)  Banding  Filler	1 4 wires around 1 Filler twisted 1 4 wires around Stranding combination with Filler twisted copper braid, tinned 85 % copper braid, tinned Fleece, Foil yes
Amount stranding  Stranding  Amount stranding (type 2)  Stranding (type 2)  Cable shielding (type)  Cable shielding (coverage)  Pair shielding (type)  Banding  Filler  wire arrangement	1 4 wires around 1 Filler twisted 1 4 wires around Stranding combination with Filler twisted copper braid, tinned 85 % copper braid, tinned Fleece, Foil yes black, brown, white, blue, (orange-white, green, orange, green-white)
Amount stranding  Stranding  Amount stranding (type 2)  Stranding (type 2)  Cable shielding (type)  Cable shielding (coverage)  Pair shielding (type)  Banding  Filler  wire arrangement  Cable weigth	1 4 wires around 1 Filler twisted 1 4 wires around Stranding combination with Filler twisted copper braid, tinned 85 % copper braid, tinned Fleece, Foil yes black, brown, white, blue, (orange-white, green, orange, green-white) 107,8 g/m
Amount stranding  Stranding  Amount stranding (type 2)  Stranding (type 2)  Cable shielding (type)  Cable shielding (coverage)  Pair shielding (type)  Banding  Filler  wire arrangement  Cable weigth  Material jacket	1 4 wires around 1 Filler twisted 1 4 wires around Stranding combination with Filler twisted copper braid, tinned 85 % copper braid, tinned Fleece, Foil yes black, brown, white, blue, (orange-white, green, orange, green-white) 107,8 g/m PUR
Amount stranding Stranding Amount stranding (type 2) Stranding (type 2) Cable shielding (type) Cable shielding (coverage) Pair shielding (type) Banding Filler wire arrangement Cable weigth Material jacket Shore hardness jacket	1 4 wires around 1 Filler twisted 1 4 wires around Stranding combination with Filler twisted copper braid, tinned 85 % copper braid, tinned Fleece, Foil yes black, brown, white, blue, (orange-white, green, orange, green-white) 107,8 g/m PUR 90 ± 5 Shore A
Amount stranding  Stranding  Amount stranding (type 2)  Stranding (type 2)  Cable shielding (type)  Cable shielding (coverage)  Pair shielding (type)  Banding  Filler  wire arrangement  Cable weigth  Material jacket  Shore hardness jacket  Freedom from ingredients (jacket)	1 4 wires around 1 Filler twisted  1 4 wires around Stranding combination with Filler twisted copper braid, tinned  85 %  copper braid, tinned  Fleece, Foil  yes  black, brown, white, blue, (orange-white, green, orange, green-white)  107,8 g/m  PUR  90 ± 5 Shore A  lead-free, cadmium-free, CFC-free, halogen-free, silicone-free
Amount stranding Stranding Amount stranding (type 2) Stranding (type 2) Cable shielding (type) Cable shielding (coverage) Pair shielding (type) Banding Filler wire arrangement Cable weigth Material jacket Shore hardness jacket Freedom from ingredients (jacket) Outer-diameter (jacket)	1 4 wires around 1 Filler twisted 1 4 wires around Stranding combination with Filler twisted copper braid, tinned 85 %  copper braid, tinned Fleece, Foil yes black, brown, white, blue, (orange-white, green, orange, green-white) 107,8 g/m PUR 90 ± 5 Shore A lead-free, cadmium-free, CFC-free, halogen-free, silicone-free 8,1 mm
Amount stranding Stranding Amount stranding (type 2) Stranding (type 2) Cable shielding (type) Cable shielding (coverage) Pair shielding (type) Banding Filler wire arrangement Cable weigth Material jacket Shore hardness jacket Freedom from ingredients (jacket)	1 4 wires around 1 Filler twisted 1 4 wires around Stranding combination with Filler twisted copper braid, tinned 85 % copper braid, tinned Fleece, Foil yes black, brown, white, blue, (orange-white, green, orange, green-white) 107,8 g/m PUR 90 ± 5 Shore A lead-free, cadmium-free, CFC-free, halogen-free, silicone-free 8,1 mm ± 5 %
Amount stranding Stranding Amount stranding (type 2) Stranding (type 2) Cable shielding (type) Cable shielding (coverage) Pair shielding (type) Banding Filler wire arrangement Cable weigth Material jacket Shore hardness jacket Freedom from ingredients (jacket) Outer-diameter (jacket)	1 4 wires around 1 Filler twisted 1 4 wires around Stranding combination with Filler twisted copper braid, tinned 85 %  copper braid, tinned Fleece, Foil yes black, brown, white, blue, (orange-white, green, orange, green-white) 107,8 g/m PUR 90 ± 5 Shore A lead-free, cadmium-free, CFC-free, halogen-free, silicone-free 8,1 mm
Amount stranding Stranding Amount stranding (type 2) Stranding (type 2) Cable shielding (type) Cable shielding (coverage) Pair shielding (type) Banding Filler wire arrangement Cable weigth Material jacket Shore hardness jacket Freedom from ingredients (jacket) Duter-diameter (jacket) Folerance outer diameter (sheath)	1 4 wires around 1 Filler twisted  1 4 wires around Stranding combination with Filler twisted copper braid, tinned  85 % copper braid, tinned  Fleece, Foil yes black, brown, white, blue, (orange-white, green, orange, green-white)  107,8 g/m  PUR 90 ± 5 Shore A lead-free, cadmium-free, CFC-free, halogen-free, silicone-free 8,1 mm ± 5 %  PP
Amount stranding Stranding Amount stranding (type 2) Stranding (type 2) Cable shielding (type) Cable shielding (coverage) Pair shielding (type) Banding Filler wire arrangement Cable weigth Material jacket Shore hardness jacket Freedom from ingredients (jacket) Outer-diameter (jacket) Tolerance outer diameter (sheath) Material wire insulation	1 4 wires around 1 Filler twisted  1 4 wires around Stranding combination with Filler twisted  copper braid, tinned  85 %  copper braid, tinned  Fleece, Foil  yes  black, brown, white, blue, (orange-white, green, orange, green-white)  107,8 g/m  PUR  90 ± 5 Shore A  lead-free, cadmium-free, CFC-free, halogen-free, silicone-free  8,1 mm  ± 5 %  PP



Shore hardness wire insulation	55 ± 5 Shore D
Ingredient freeness wire insulation	lead-free, cadmium-free, CFC-free, halogen-free, silicone-free
Amount strands (wire)	19
Diameter of single wires	20 AWG
Conductor crosssection (wire)	20 AWG
Material conductor wire	Stranded copper wire, bare
Material wire insulation (Data)	PP
Outer diameter wire insulation (Data)	1,1 mm
Tolerance outer diameter wire insulation (data)	±5%
Shore hardness wire insulation (Data)	55 ± 5 Shore D
Ingredient freeness wire insulation (Data)	lead-free, cadmium-free, CFC-free, halogen-free, silicone-free
Amount wires (Data)	4
Amount strands wire (Data)	19
Diameter of single wires (Data)	26 AWG
Conductor crosssection wire (Data)	26 AWG
Material conductor wire (Data)	Stranded copper wire, bare
Nominal voltage AC max.	60 V
Current load capacity (standard)	to DIN VDE 0298-4
Current load capacity min. wire	5,9 A
Current load capacity min. Wire (Data)	2 A
Characteristic impedance	100 Ω ± 15 % @ 1 MHz
Electrical resistance line constant wire	35 Ω/km
Electrical resistance coating wire (Data)	140 Ω/km
AC withstand voltage (wire - wire)	1 kV @ 60 s
Electrical capacity line constant (wire - wire)	52000 pF/km
Power frequency withstand voltage (wire - jacket)	1 kV @ 60 s
AC withstand voltage (wire - shield)	1 kV @ 60 s
Isolation resistance	5000 ΜΩ
Min. operating temperature (static)	-50 °C
Max. operating temperature (fixed)	80 °C / 90 °C @ 10000 h Operation
Operating temperature min. (dynamic)	-40 °C
Operating temperature max. (dynamic)	80 °C / 90 °C @ 10000 h Operation
Flame resistance	UL 1581 § 1100 FT2   IEC 60332-2-2   UL 1581 § 1090
chemical resistance	Good, application-related testing
Gasoline resistance	Good, application-related testing
Oil resistance	Good, application-related testing   DIN EN 60811-404
Bending radius (installation)	x Outer diameter
Bending radius (fixed)	5 x Outer diameter
Bending radius (dynamic)	10 x Outer diameter
No. of bending cycles (C-track)	5 Mio.
Traversing distance (C-track)	5 m
Travel speed (C-track)	3,3 m/s
No. of torsion cycles	2 Mio.
Torsion stress	± 30 °/m
Torsion speed	35 cycles/min