

Emergency stop with 2 positive opening

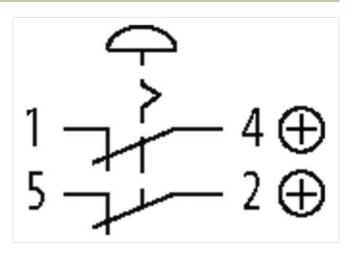
contacts in a 42mm enclosure

E-Stop 42 2NC M12(5) with M12 connection 5-pole **Emergency-Stop button** 2 NC (positively-opening) mounting with clip on the back side

Link to Product

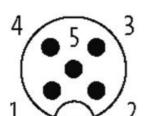
Illustration





Male

PIN 1: N/C1

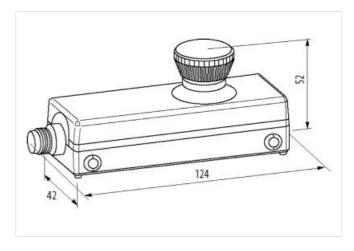


PIN 2: N/C 2

PIN 3: n.c.

PIN 4: N/C1

PIN 5: N/C 2



Product may differ from Image







Commercial data	
ECLASS-6.0	27371244
ECLASS-6.1	27371244
ECLASS-7.0	27371244
ECLASS-8.0	27371244

The information in this Product-PDF has been compiled with the utmost care.

Liability for the correctness completeness and topicality of the information is restricted to gross negligence. Version: 2024-05-02



stay connected

ECLASS-9.0	27371244	
ECLASS-10.1	27371244	
ECLASS-11.1	27371244	
ECLASS-12.0	27371244	
ETIM-5.0	EC002034	
customs tariff number	85365080	
GTIN	4048879594202	
Packaging unit	1	
Electrical data Supply		
Operating voltage AC	24 V	
Operating voltage DC	24 V	
Operating current	2 A	
Device protection		
Condition lifetime	load-dependent, temperature dependent	
Device protection Electrical		
Degree of protection (EN IEC 60529)	IP65	
Electrical lifetime	50000 Cycles	
Device protection Mechanical		
Mechanical endurance	50000 Cycles	
Operating life B10d	250000 Cycles	
Mechanical data		
Bounce time max.	10 ms	
Mechanical data Material data		
Material contact	AgNi	
Mechanical data Mounting data		
Height	52 mm	
Width	124 mm	
Depth	42 mm	
Environmental characteristics Climatic	c	
Operating temperature min.	-25 °C	
Operating temperature max.	70 °C	
Storage temperature min.	-25 °C	
Storage temperature max.	85 °C	
Technical Data Reliability		
Technical Data Reliability Lambda normally closed contact	20 %	
	20 %	
Lambda normally closed contact	20 % M12	
Lambda normally closed contact Connection type 1		
Lambda normally closed contact Connection type 1 Family construction form	M12	
Lambda normally closed contact Connection type 1 Family construction form Gender	M12 male	
Lambda normally closed contact Connection type 1 Family construction form Gender Color contact carrier	M12 male black	
Lambda normally closed contact Connection type 1 Family construction form Gender Color contact carrier Coding	M12 male black A	
Lambda normally closed contact Connection type 1 Family construction form Gender Color contact carrier Coding No. of poles	M12 male black A 5	
Lambda normally closed contact Connection type 1 Family construction form Gender Color contact carrier Coding No. of poles PIN 1	M12 male black A 5 NC 2	