

M8 female 0° A-cod. with cable

PVC 4x0.25 gy UL/CSA 15m

Female straight

M8, 4-pole

Art-No. 7005 - M8 Lite - (plastic hexagonal screw) on request

with cable sleeves


Plastic housings with good resistance against chemicals and oils.

The resistance to aggressive media should be individually tested for your application. Further details on request.

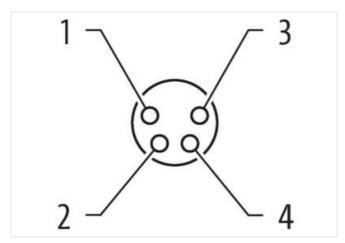
Further cable lengths on request.

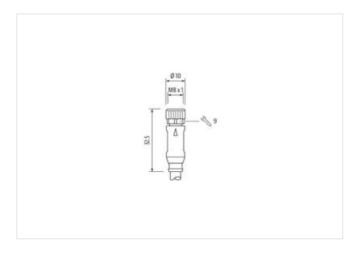
Link to Product

Illustration









Product may differ from Image











Cable length

15 m

Side 1

Tightening torque

0,4 Nm

The information in this Product-PDF has been compiled with the utmost care.

Liability for the correctness completeness and topicality of the information is restricted to gross negligence. Version: 2024-04-30



stay connected

Mounting method	inserted, screwed
Coating contact	gold plated
Family construction form	M8
Thread	M8 x 1
suitable for corrugated tube (internal Ø)	6,5 mm
Coding	A
Material contact	Copper alloy
Material	PUR
No. of poles	4
Width across flats	SW9
Degree of protection (EN IEC 60529)	IP65, IP66K, IP67
Side 2	
Stripping length (jacket)	20 mm
Coating contact	gold plated
Family construction form	free cable end
Commercial data	
	07070040
ECLASS-6.0	27279218
ECLASS-7.0	27279218
ECLASS-8.0	27279218
ECLASS-9.0	27060311
ECLASS-10.1	27060311
ECLASS-11.1	27060311
ECLASS-12.0	27060311
ETIM-5.0	EC001855
customs tariff number	85444290
GTIN	4048879229944
Packaging unit	1
Electrical data Supply	
Operating voltage AC max.	50 V
Operating voltage DC max.	60 V
Operating voltage AC (UL-listed)	30 V
Operating voltage DC (UL-listed)	30 V
Current operating per contact max.	4 A
Diagnostics	
Status indication LED	no
Installation Connection	
Stripping length (jacket)	20 mm
Mounting set	M8 x 1
Device protection Electrical	
Additional condition protection degree	inserted, screwed
Pollution Degree	3
Rated surge voltage	1,5 kV
Material group (IEC 60664-1)	
Mechanical data Material data	
Coating locking	Nickeled
Coating of fitting	nickel plated
Material gasket	FKM
Locking material	Zinc die-casting
Material screw connection	Zinc die-casting
Mechanical data Mounting data	
	incented asymptotics
Mounting method	inserted, screwed, Shaking protection



stay connected

perating temperature min.	-25 °C
perating temperature max.	85 °C
dditional condition temperature range	depending on cable quality
mportant installation notes	
ote on strain relief	Protect the connectors by suitable measures from mechanical loads, e.g. by the usage of cable ties.
	Attention: Observe the permissible bending radii when laying cables, as the IP protection class can be
ote on bending radius	endangered by excessive bending forces.
Conformity	
roduct standard	DIN EN 61076-2-104 (M8)
nstallation Cable	
able identification	211
able Type	1
acket Color	gray
ype of Certificate	cURus
mount stranding	1
tranding	4 wires twisted
rire arrangement	brown, black, blue, white
able weigth	34,76 g/m
laterial jacket	PVC
hore hardness jacket	85 ± 5 Shore A
reedom from ingredients (jacket)	lead-free, cadmium-free, CFC-free, silicone-free
outer-diameter (jacket)	4,8 mm
olerance outer diameter (sheath)	± 5 %
laterial wire insulation	PVC
mount wires	4
outer diameter insulation	1,25 mm
outer diameter tolerance core insulation	± 5 %
hore hardness wire insulation	45 ± 5 Shore D
laterial properties wire insulation	good machinability
ngredient freeness wire insulation	lead-free, cadmium-free, CFC-free, silicone-free
mount strands (wire)	14
iameter of single wires	0,15 mm
conductor crosssection (wire)	0,25 mm ²
laterial conductor wire	Stranded copper wire, bare
conductor type (wire)	Strand class 5
urrent load capacity (standard)	to DIN VDE 0298-4
urrent load capacity min. wire	3,6 A
lectrical resistance line constant wire	79 Ω/km @ 20 °C
ominal voltage power AC max.	300 V
ower frequency withstand voltage power wire - jacket)	2 kV @ 60 s
C withstand voltage power (wire - wire)	2 kV @ 60 s
lin. operating temperature (static)	-30 °C
lax. operating temperature (fixed)	80 °C
perating temperature min. (dynamic)	-5 ℃
perating temperature max. (dynamic)	80 °C
lame resistance	IEC 60332-2-2 UL 1581 § 1090 UL 1581 § 1100 FT2
hemical resistance	Good, application-related testing
iasoline resistance	Good, application-related testing
oil resistance	Good, application-related testing DIN EN 60811-404
ending radius (fixed)	5 x Outer diameter