

M8 female 90° A-cod. with cable LED

PUR 3x0.25 bk UL/CSA 5m

Female 90° **⚠ NOTICE ⚠**

PRODUCT IS DISCONTINUED. PLEASE HAVE A LOOK AT THE ALTERNATIVE PRODUCTS.

M8, 3-pole 2× LED (PNP)


Art-No. 7005 - M8 Lite - (plastic hexagonal screw) on request

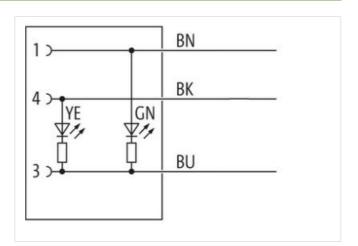
Plastic housings with good resistance against chemicals and oils.

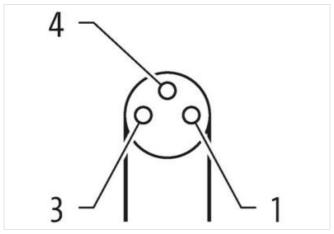
The resistance to aggressive media should be individually tested for your application. Further details on request. Further cable lengths on request.

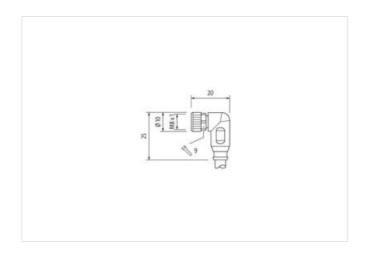
Link to Product

Illustration









Product may differ from Image













Cable length 5 m Side 1 Tightening torque 0,4 Nm Mounting method inserted, screwed Family construction form M8 Thread M8 x 1 suitable for corrugated tube (internal Ø) 6,5 mm Cable outlet angled Coding Α PUR Material No. of poles 3 Width across flats SW9 Degree of protection (EN IEC 60529) IP65, IP66K, IP67 Side 2 Stripping length (jacket) 20 mm Family construction form free cable end Commercial data ECLASS-6.0 27279218 ECLASS-6.1 27279218 ECLASS-7.0 27279218 ECLASS-8.0 27279218 FCLASS-9.0 27060311 ECLASS-10.1 27060311 ECLASS-11.1 27060311 ECLASS-12.0 27060311 ETIM-5.0 EC001855 customs tariff number 85444290 GTIN 4048879226592 Packaging unit Electrical data | Supply Operating voltage DC 24 V Operating voltage DC min. 18 V Operating voltage DC max. 30 V Operating voltage DC max. (UL-listed) 30 V Current operating per contact max. 4 A **Diagnostics** Status indication LED green, yellow Installation | Connection Stripping length (jacket) 20 mm Mounting set M8 x 1 Device protection | Electrical Additional condition protection degree inserted, screwed Pollution Degree 3 Rated surge voltage 0,8 kV Material group (IEC 60664-1) Mechanical data | Material data Coating locking Nickeled Coating of fitting nickel plated Zinc die-casting Locking material Material screw connection Zinc die-casting Mechanical data | Mounting data



stay connected

Mounting	mothod

inserted, screwed, Shaking protection

Environmental characteristics Climatic	
Operating temperature min.	-25 °C
Operating temperature max.	85 °C
Additional condition temperature range	depending on cable quality
Important installation notes	
Note on strain relief	Protect the connectors by suitable measures from mechanical loads, e.g. by the usage of cable ties.
lote on bending radius	Attention: Observe the permissible bending radii when laying cables, as the IP protection class can be endangered by excessive bending forces.
Conformity	
Product standard	DIN EN 61076-2-104 (M8)
Installation Cable	
vire arrangement	brown, black, blue
Cable identification	620
Cable Type	2
acket Color	black
ype of Certificate	cURus
Amount stranding	1
Stranding	3 wires twisted
	brown, black, blue
rire arrangement Cable weigth	
	26,62 g/m PUR
Material jacket	
hore hardness jacket	85 ± 5 Shore A
reedom from ingredients (jacket)	lead-free, cadmium-free, CFC-free, silicone-free
Outer-diameter (jacket)	4,3 mm
olerance outer diameter (sheath)	±5%
laterial wire insulation	PVC
mount wires	3
Outer diameter insulation	1,25 mm
Outer diameter tolerance core insulation	±5%
shore hardness wire insulation	43 ± 5 Shore D
Material properties wire insulation	good machinability
ngredient freeness wire insulation	lead-free, cadmium-free, CFC-free, silicone-free
Amount strands (wire)	32
iameter of single wires	0,1 mm
Conductor crosssection (wire)	0,25 mm²
Material conductor wire	Stranded copper wire, bare
Conductor type (wire)	strand class 6
lominal voltage AC max.	300 V
Current load capacity (standard)	to DIN VDE 0298-4
Current load capacity min. wire	4,5 A
Electrical resistance line constant wire	79 Ω/km @ 20 °C
C withstand voltage (wire - wire)	2 kV @ 60 s
ower frequency withstand voltage (wire -	2 kV @ 60 s
fin. operating temperature (static)	-30 °C
Max. operating temperature (fixed)	80 °C
Operating temperature min. (dynamic)	-5 °C
Operating temperature max. (dynamic)	80 °C
JV resistance	DIN EN ISO 4892-2 A
Flame resistance	IEC 60332-2-2 UL 1581 § 1100 FT2 UL 1581 § 1090
hemical resistance	Good, application-related testing

The information in this Product-PDF has been compiled with the utmost care. Liability for the correctness completeness and topicality of the information is restricted to gross negligence. Version: 2024-05-19



Oil resistance	DIN EN 60811-404 Good, application-related testing	
Bending radius (fixed)	10 x Outer diameter	
Bending radius (dynamic)	15 x Outer diameter	
No. of bending cycles (C-track)	2 Mio. @ 25 °C	
Traversing distance (C-track)	5 m @ 25 °C horizontal	
Travel speed (C-track)	3.3 m/s @ 25 °C	