

## M8 female 90° A-cod. solder pins

4-pol., 0.25mm<sup>2</sup>, 3,5 - 5mm

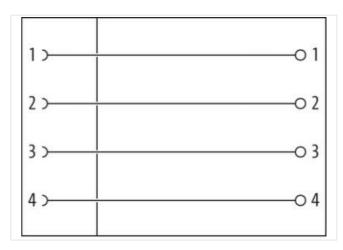
Female 90° M8, 4-pole with solder pins

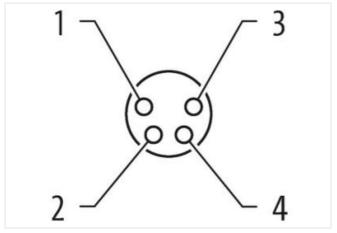
Connection cross section: max. 0.25 mm<sup>2</sup>

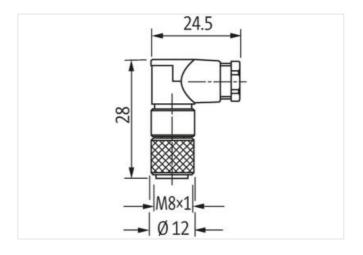
## **Link to Product**

## Illustration









Product may differ from Image

Side 1		
Family construction form	M8	
Degree of protection (EN IEC 60529)	IP67	
Commercial data		
ECLASS-6.0	27279221	
ECLASS-7.0	27440104	
ECLASS-8.0	27440104	
ECLASS-9.0	27440102	
ECLASS-10.1	27440102	
ECLASS-11.1	27440102	
ECLASS-12.0	27440116	



stay connected

ETIM-5.0	EC001855	
customs tariff number	85366990	
GTIN	4048879224598	
Packaging unit	1	
Electrical data   Supply		
Operating voltage AC max.	30 V	
Operating voltage DC max.	30 V	
Current operating per contact max.	4 A	
Installation		
Connection cross section max.	0,25 mm²	
Rotation option	90° (4 coding options)	
Device protection   Electrical		
Additional condition protection degree	inserted, screwed	
Mechanical data   Mounting data		
Clamping range min.	3,5 mm	
Clamping range max.	5 mm	
Height	28 mm	
Width	18,5 mm	
Depth	12 mm	
Environmental characteristics   Climatic		
Operating temperature min.	-25 °C	
Operating temperature max.	85 °C	
Important installation notes		
Note on strain relief	Protect the connectors by suitable measures from mechanical loads, e.g. by the usage of cable ties.	
Note on bending radius	<b>Attention:</b> Observe the permissible bending radii when laying cables, as the IP protection class can be endangered by excessive bending forces.	