

M12 male 90° A-cod. with cable

PUR 4x0.34 bk UL/CSA+drag ch. 3m

Male 90° M12, 4-pole

with cable sleeves

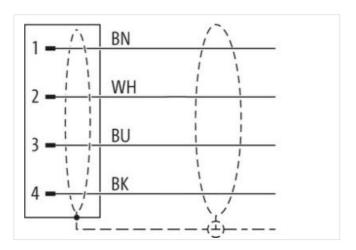
Plastic housings with good resistance against chemicals and oils.

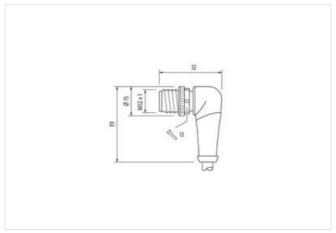
The resistance to aggressive media should be individually tested for your application. Further details on request. Further cable lengths on request.


Link to Product

Illustration









Product may differ from Image













Cable length

3 m

Side 1

Tightening torque 0,6 Nm



stay connected

Family construction form M12 Thread M12 x 1 suitable for corrugated tube (internal Ø) 10 mm Coding A Material PUR Width across flats SW13 Degree of protection (EN IEC 60529) IP65, IP66K, IP67	
suitable for corrugated tube (internal Ø) 10 mm Coding A Material PUR Width across flats SW13 Degree of protection (EN IEC 60529) IP65, IP66K, IP67	
Coding A Material PUR Width across flats SW13 Degree of protection (EN IEC 60529) IP65, IP66K, IP67	
Material PUR Width across flats SW13 Degree of protection (EN IEC 60529) IP65, IP66K, IP67	
Width across flats SW13 Degree of protection (EN IEC 60529) IP65, IP66K, IP67	
Degree of protection (EN IEC 60529) IP65, IP66K, IP67	
Commercial data	
ECLASS-6.0 27279218	
ECLASS-7.0 27279218	
ECLASS-8.0 27279218	
ECLASS-9.0 27060311	
ECLASS-10.1 27060311	
ECLASS-11.1 27060311	
ECLASS-12.0 27060311	
ETIM-5.0 EC001855	
customs tariff number 85444290	
GTIN 4048879636001	
Packaging unit 1	
Electrical data Supply	
Operating voltage AC max. 250 V	
Operating voltage DC max. 250 V	
Operating voltage AC (UL-listed) 30 V	
Operating voltage DC (UL-listed) 30 V	
Current operating per contact max. 4 A	
Installation Connection	
Mounting set M12 x 1	
Device protection Electrical	
Additional condition protection degree inserted, screwed	
Pollution Degree 3	
Rated surge voltage 2,5 kV	
Material group (IEC 60664-1)	
Mechanical data Material data	
Coating locking Nickeled	
Coating of fitting nickel plated	
Locking material Zinc die-casting	
Material screw connection Zinc die-casting	
Mechanical data Mounting data	
Mounting method inserted, screwed, Shaking protection	
Environmental characteristics Climatic	
•	
Operating temperature min25 °C Operating temperature max. 85 °C	
Important installation notes	
Note on strain relief Protect the connectors by suitable measures from mechanical loads, e.g. by the usage of	
Note on bending radius Attention: Observe the permissible bending radii when laying cables, as the IP protection endangered by excessive bending forces.	on class can be
Conformity	
Product standard DIN EN 61076-2-101 (M12)	
Installation Cable	



stay connected

0.11	201
Cable identification	661
Cable Type	3
Jacket Color	black
Type of Certificate	cURus
Amount stranding	1
Stranding	4 wires twisted
wire arrangement	brown, black, blue, white
Cable weigth	37,4 g/m
Material jacket	PUR
Shore hardness jacket	90 ± 5 Shore A
Freedom from ingredients (jacket)	lead-free, cadmium-free, CFC-free, halogen-free, silicone-free
Outer-diameter (jacket)	5,1 mm
Tolerance outer diameter (sheath)	±5%
Material wire insulation	PP
Amount wires	4
Outer diameter insulation	1,45 mm
Outer diameter tolerance core insulation	± 5 %
Shore hardness wire insulation	65 ± 5 Shore D
Ingredient freeness wire insulation	lead-free, cadmium-free, CFC-free, halogen-free, silicone-free
Amount strands (wire)	42
Diameter of single wires	0,1 mm
Conductor crosssection (wire)	0,34 mm²
Material conductor wire	Stranded copper wire, bare
Conductor type (wire)	strand class 6
Traversing distance (C-track)	5 m @ 25 °C horizontal
Nominal voltage AC max.	600 V
Current load capacity (standard)	to DIN VDE 0298-4
Current load capacity min. wire	4,8 A
Electrical resistance line constant wire	60 Ω/km @ 20 °C
AC withstand voltage (wire - wire)	6 kV @ 60 s
Power frequency withstand voltage (wire -	6 kV @ 60 s
jacket)	
Min. operating temperature (static)	-40 °C
Max. operating temperature (fixed)	90 °C
Operating temperature min. (dynamic)	-25 °C
Operating temperature max. (dynamic)	90 °C
UV resistance	DIN EN ISO 4892-2 A
Flame resistance	IEC 60332-2-2 UL 1581 § 1090 UL 1581 § 1100 FT2
chemical resistance	Good, application-related testing
Gasoline resistance	Good, application-related testing
Oil resistance	Good, application-related testing DIN EN 60811-404
Bending radius (fixed)	5 x Outer diameter
Bending radius (dynamic)	10 x Outer diameter
Travel speed (C-track)	5 Mio. @ 25 °C
No. of torsion cycles	2 Mio.
Torsion stress	± 180 °/m
Torsion speed	35 cycles/min