

M12 female 0° A-cod. with cable

PUR 4x0.75 gy UL/CSA+drag ch. 45m

Female straight

M12, 4-pole

Art-No. 7005 - M12 Lite - (plastic hexagonal screw) on request

with cable sleeves

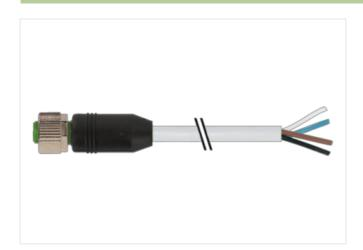
Plastic housings with good resistance against chemicals and oils.

The resistance to aggressive media should be individually tested for your application. Further details on request.

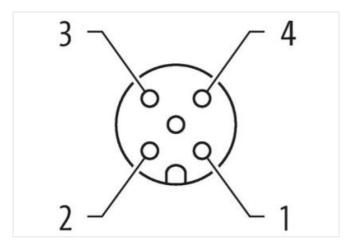
Further cable lengths on request.

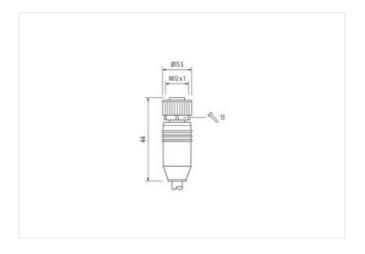
Link to Product

Illustration









Product may differ from Image













Cable length

45 m

Side 1

Tightening torque

0,6 Nm

The information in this Product-PDF has been compiled with the utmost care.

Liability for the correctness completeness and topicality of the information is restricted to gross negligence. Version: 2024-05-21



stay connected

Mounting method	inserted, screwed
Family construction form	M12
Material	PUR
Width across flats	SW13
Commercial data	
ECLASS-6.0	27279218
ECLASS-6.1	27279218
ECLASS-7.0	27279218
ECLASS-8.0	27279218
ECLASS-9.0	27060311
ECLASS-10.1	27060311
ECLASS-11.1	27060311
ECLASS-12.0	27060311
ETIM-5.0	EC001855
customs tariff number	85444290
GTIN	4048879851510
Packaging unit	1
Electrical data Supply	
Operating voltage AC max.	250 V
Operating voltage DC max.	250 V
Current operating per contact max.	4 A
Installation Connection	
Mounting set	M12 x 1
Mechanical data Material data	
Coating of fitting	nickel plated
Material screw connection	Zinc die-casting
Environmental characteristics Climatic	
Operating temperature min.	-25 °C
Operating temperature max.	85 °C
Additional condition temperature range	depending on cable quality
Important installation notes	
Note on strain relief	Protect the connectors by suitable measures from mechanical loads, e.g. by the usage of cable ties.
Note on bending radius	Attention: Observe the permissible bending radii when laying cables, as the IP protection class can be endangered by excessive bending forces.
Installation Cable	
wire arrangement	brown, black, blue, white
Cable identification	862
Cable Type	3
Jacket Color	gray
Type of Certificate	cURus
Amount stranding	1
Stranding	4 wires twisted
wire arrangement	brown, black, blue, white
Cable weigth	67,1 g/m
Material jacket	PUR
Shore hardness jacket	90 ± 5 Shore A
Freedom from ingredients (jacket)	lead-free, cadmium-free, CFC-free, halogen-free, silicone-free
Outer-diameter (jacket)	6,5 mm
Tolerance outer diameter (sheath)	± 5 %
Material wire insulation	PP
Amount wires	4



Outer diameter insulation	1,85 mm
Outer diameter tolerance core insulation	± 5 %
Shore hardness wire insulation	70 ± 5 Shore D
Ingredient freeness wire insulation	lead-free, cadmium-free, CFC-free, halogen-free, silicone-free
Amount strands (wire)	42
Diameter of single wires	0,15 mm
Conductor crosssection (wire)	0,75 mm ²
Material conductor wire	Stranded copper wire, bare
Conductor type (wire)	strand class 6
Nominal voltage AC max.	300 V
Current load capacity (standard)	to DIN VDE 0298-4
Current load capacity min. wire	9,6 A
Electrical resistance line constant wire	26 Ω/km @ 20 °C
AC withstand voltage (wire - wire)	2,5 kV @ 60 s
Power frequency withstand voltage (wire - jacket)	2,5 kV @ 60 s
Min. operating temperature (static)	-40 °C
Min. operating temperature (static) Max. operating temperature (fixed)	-40 °C 80 °C / 90 °C @ 10000 h Operation
Max. operating temperature (fixed)	80 °C / 90 °C @ 10000 h Operation
Max. operating temperature (fixed) Operating temperature min. (dynamic)	80 °C / 90 °C @ 10000 h Operation -25 °C
Max. operating temperature (fixed) Operating temperature min. (dynamic) Operating temperature max. (dynamic)	80 °C / 90 °C @ 10000 h Operation -25 °C 80 °C / 90 °C @ 10000 h Operation
Max. operating temperature (fixed) Operating temperature min. (dynamic) Operating temperature max. (dynamic) Flame resistance	80 °C / 90 °C @ 10000 h Operation -25 °C 80 °C / 90 °C @ 10000 h Operation UL 1581 § 1100 FT2 IEC 60332-2-2 UL 1581 § 1090
Max. operating temperature (fixed) Operating temperature min. (dynamic) Operating temperature max. (dynamic) Flame resistance chemical resistance	80 °C / 90 °C @ 10000 h Operation -25 °C 80 °C / 90 °C @ 10000 h Operation UL 1581 § 1100 FT2 IEC 60332-2-2 UL 1581 § 1090 Good, application-related testing
Max. operating temperature (fixed) Operating temperature min. (dynamic) Operating temperature max. (dynamic) Flame resistance chemical resistance Gasoline resistance	80 °C / 90 °C @ 10000 h Operation -25 °C 80 °C / 90 °C @ 10000 h Operation UL 1581 § 1100 FT2 IEC 60332-2-2 UL 1581 § 1090 Good, application-related testing Good, application-related testing
Max. operating temperature (fixed) Operating temperature min. (dynamic) Operating temperature max. (dynamic) Flame resistance chemical resistance Gasoline resistance Oil resistance	80 °C / 90 °C @ 10000 h Operation -25 °C 80 °C / 90 °C @ 10000 h Operation UL 1581 § 1100 FT2 IEC 60332-2-2 UL 1581 § 1090 Good, application-related testing Good, application-related testing Good, application-related testing DIN EN 60811-404
Max. operating temperature (fixed) Operating temperature min. (dynamic) Operating temperature max. (dynamic) Flame resistance chemical resistance Gasoline resistance Oil resistance Bending radius (fixed)	80 °C / 90 °C @ 10000 h Operation -25 °C 80 °C / 90 °C @ 10000 h Operation UL 1581 § 1100 FT2 IEC 60332-2-2 UL 1581 § 1090 Good, application-related testing Good, application-related testing Good, application-related testing DIN EN 60811-404 5 x Outer diameter
Max. operating temperature (fixed) Operating temperature min. (dynamic) Operating temperature max. (dynamic) Flame resistance chemical resistance Gasoline resistance Oil resistance Bending radius (fixed) Bending radius (dynamic)	80 °C / 90 °C @ 10000 h Operation -25 °C 80 °C / 90 °C @ 10000 h Operation UL 1581 § 1100 FT2 IEC 60332-2-2 UL 1581 § 1090 Good, application-related testing Good, application-related testing Good, application-related testing DIN EN 60811-404 5 x Outer diameter 10 x Outer diameter
Max. operating temperature (fixed) Operating temperature min. (dynamic) Operating temperature max. (dynamic) Flame resistance chemical resistance Gasoline resistance Oil resistance Bending radius (fixed) Bending radius (dynamic) No. of bending cycles (C-track)	80 °C / 90 °C @ 10000 h Operation -25 °C 80 °C / 90 °C @ 10000 h Operation UL 1581 § 1100 FT2 IEC 60332-2-2 UL 1581 § 1090 Good, application-related testing Good, application-related testing Good, application-related testing DIN EN 60811-404 5 x Outer diameter 10 x Outer diameter 10 Mio. @ 25 °C
Max. operating temperature (fixed) Operating temperature min. (dynamic) Operating temperature max. (dynamic) Flame resistance chemical resistance Gasoline resistance Oil resistance Bending radius (fixed) Bending radius (dynamic) No. of bending cycles (C-track) Traversing distance (C-track)	80 °C / 90 °C @ 10000 h Operation -25 °C 80 °C / 90 °C @ 10000 h Operation UL 1581 § 1100 FT2 IEC 60332-2-2 UL 1581 § 1090 Good, application-related testing Good, application-related testing Good, application-related testing DIN EN 60811-404 5 x Outer diameter 10 x Outer diameter 10 Mio. @ 25 °C 10 m @ 25 °C horizontal
Max. operating temperature (fixed) Operating temperature min. (dynamic) Operating temperature max. (dynamic) Flame resistance chemical resistance Gasoline resistance Oil resistance Bending radius (fixed) Bending radius (dynamic) No. of bending cycles (C-track) Traversing distance (C-track) Travel speed (C-track)	80 °C / 90 °C @ 10000 h Operation -25 °C 80 °C / 90 °C @ 10000 h Operation UL 1581 § 1100 FT2 IEC 60332-2-2 UL 1581 § 1090 Good, application-related testing Good, application-related testing Good, application-related testing DIN EN 60811-404 5 x Outer diameter 10 x Outer diameter 10 Mio. @ 25 °C 10 m @ 25 °C horizontal 3 m/s @ 25 °C