

## M12 female 90° A-cod. with cable

PUR 3x0.34 gy UL/CSA 7.5m

## **⚠ NOTICE ⚠** PRODUCT IS DISCONTINUED. PLEASE HAVE A LOOK AT THE ALTERNATIVE PRODUCTS.

Female 90° M12, 4-pole

bridged

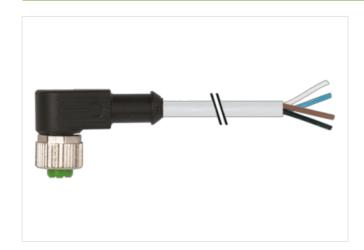
Art-No. 7005 - M12 Lite - (plastic hexagonal screw) on request

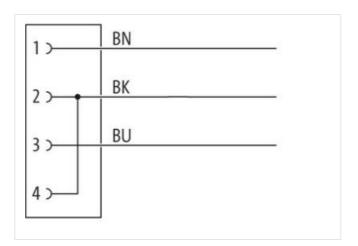
Plastic housings with good resistance against chemicals and oils.

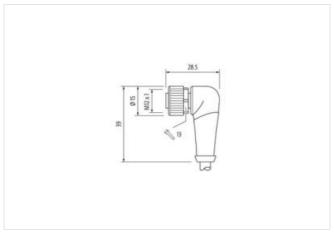
The resistance to aggressive media should be individually tested for your application. Further details on request. Further cable lengths on request.

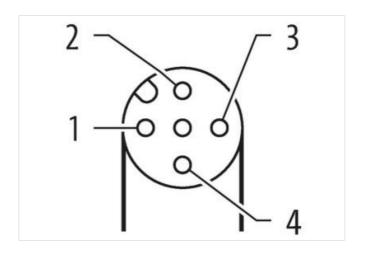
## **Link to Product**

## Illustration









Product may differ from Image















7,5 m Cable length Side 1 Tightening torque 0,6 Nm Mounting method inserted, screwed Family construction form M12 Thread M12 x 1 suitable for corrugated tube (internal Ø) 10 mm Material PUR Width across flats SW13 Degree of protection (EN IEC 60529) IP66K, IP67 Commercial data ECLASS-6.0 27279218 ECLASS-6.1 27279218 ECLASS-7.0 27279218 ECLASS-8.0 27279218 ECLASS-9.0 27060311 ECLASS-10.1 27060311 ECLASS-11.1 27060311 ECLASS-12.0 27060311 ETIM-5.0 EC001855 customs tariff number 85444290 GTIN 4048879208949 Packaging unit Electrical data | Supply Operating voltage AC max. 250 V Operating voltage DC max. 250 V Operating voltage AC (UL-listed) 30 V Operating voltage DC (UL-listed) 30 V Current operating per contact max. 4 A Installation | Connection M12 x 1 Mounting set Device protection | Electrical Additional condition protection degree inserted, screwed Pollution Degree 3 Material group (IEC 60664-1) Mechanical data | Material data Coating locking Nickeled Coating of fitting nickel plated Locking material Zinc die-casting Material screw connection Zinc die-casting Mechanical data | Mounting data Mounting method inserted, screwed, Shaking protection Environmental characteristics | Climatic Operating temperature min. -25 °C Operating temperature max. 85 °C Additional condition temperature range depending on cable quality Conformity DIN EN 61076-2-101 (M12) Product standard

Cable

Cable identification

223



Cable Type	2 (PUR/PVC)
Approval (cable)	UL (AWM-Style 20549/1731), CSA; CE conform
Cable weight [g/m]	35,97 g
Material wire	Cu wire, bare
Resistor (core)	max. 57 Ω/km (20 °C)
Single wire Ø (core)	0.1 mm
Construction (core)	42× 0.1 mm (multi-strand wire class 6)
Diameter (core)	3× 0.34 mm²
AWG	similar to AWG 22
Material wire isolation	PVC
Material property wire insulation	CFC-, cadmium-, silicone- and lead-free
Shore hardness wire isolation	43 ±5 D
Wire-Ø incl. isolation	1.25 mm ±5%
Color/numbering of wires	br, bk, bl
Stranding combination	3 wires twisted
Shield	no
Material jacket	PUR/PVC
Material property (jacket)	CFC-, halogen-, cadmium-, silicone- and lead-free, matt, low-adhesion, machine easy to process, abrasion-resistant, hydrolysis and microbial resistant
Shore hardness jacket	80 ±5 A (PVC-under jacket); 85 ±5 A (PUR-jacket)
Outer-Ø (jacket)	4.3 mm ±5%
Color jacket	gray
chemical resistance	good resistance to oil, gasoline and chemicals
Nominal voltage	UL 300 V AC
Test voltage	2000 V AC
Current load capacity	to DIN VDE 0298-4
Temperature range (fixed)	-30+80 °C
Temperature range (mobile)	-5+80 °C
Bending radius (fixed)	10× outer Ø
Bending radius (dynamic)	15× outer Ø
No. of bending cycles (C-track)	max. 2 Mio. (25 °C)
Travel speed (C-track)	max. 3.3 m/s
Acceleration (C-track)	max. 5 m/s <sup>2</sup>