

M12 male 0° A-cod. IDC

4-pol., 0.25 - 0.5mm², 4 - 5,1mm

Male straight M12, 4-pole **IDC** terminals

Connection cross section: 0.25...0.5 mm²

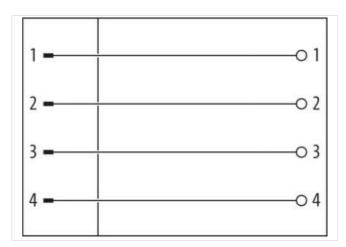
Art-No. 7005 - M12 Lite - (plastic hexagonal screw) on request

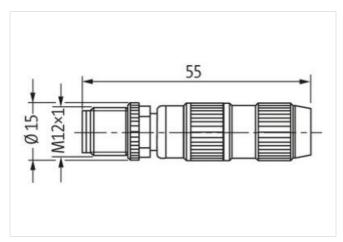
The resistance to aggressive media should be individually tested for your application. Further details on request.

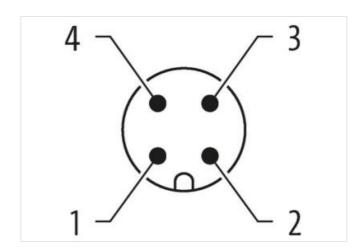
Link to Product

Illustration









Product may differ from Image

Side 1			
Degree of protection (EN IEC 60529)	IP67		
Commercial data			
ECLASS-6.0	27279221		
ECLASS-6.1	27260702		
ECLASS-7.0	27440102		
ECLASS-8.0	27440102		
ECLASS-9.0	27440116		
ECLASS-10.1	27440102		

The information in this Product-PDF has been compiled with the utmost care.
Liability for the correctness completeness and topicality of the information is restricted to gross negligence. Version: 2024-05-04



stay connected

ECLASS-11.1	27440102		
ECLASS-12.0	27440116		
ETIM-5.0	EC002635		
customs tariff number	85366990		
GTIN	4048879201841		
Packaging unit	1		
Electrical data Supply			
Operating voltage AC max.	32 V		
Operating voltage DC max.	32 V		
Current operating per contact max.	4 A		
Installation			
Connection cross section min.	0,25 mm ²		
Connection cross section max.	0,5 mm ²		
Single wire diameter min.	0,1 mm		
Installation Connection			
Wire insulation diameter min.	1,2 mm		
Wire insulation diameter max.	1,6 mm		
Tightening torque	0,6 Nm		
Device protection Electrical			
Additional condition protection degree	screwed, mounted		
Rated surge voltage	0,8 kV		
Material group (IEC 60664-1)	III		
Mechanical data Mounting data			
Mounting method	inserted, screwed, Shaking protection		
Clamping range min.	4 mm		
Clamping range max.	5,1 mm		
Height	55 mm		
Width	15 mm		
Depth	15 mm		
Environmental characteristics Climatic			
Operating temperature min.	-25 °C		
Operating temperature max.	85 °C		
Important installation notes			
Note on strain relief	Protect the connectors by suitable measures from mechanical loads, e.g. by the usage of cable ties.		
Note on bending radius	Attention: Observe the permissible bending radii when laying cables, as the IP protection class can be endangered by excessive bending forces.		