


M12 male 0° A-cod. with cable shielded

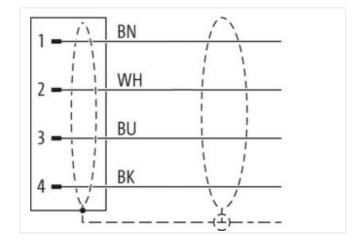
PUR 4x0.34 shielded gy 1.5m

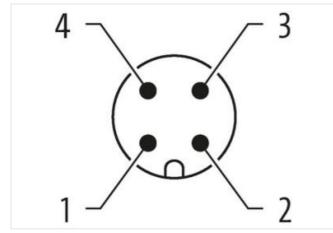
Male straight M12, 4-pole A-coded shielded Plastic housings with good resistance against chemicals and oils. The resistance to aggressive media should be individually tested for your application. Further details on request. Further cable lengths on request.

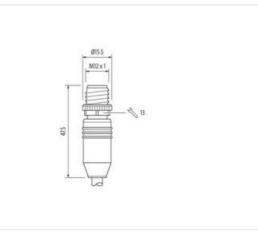
Link to Product

Illustration









Product may differ from Image



Cable length

Side 1

1,5 m

Tightening torque

The information in this Product-PDF has been compiled with the utmost care. Liability for the correctness completeness and topicality of the information is restricted to gross negligence. Version: 2024-04-26

0,6 Nm

Murrelektronik ApS | Alexander Foss Gade 13, 1. | 9000 Aalborg | Fon +45 96 35 06 06 | Fax | shop@murrelektronik.dk | shop.murrelektronik.dk



Coating contact	gold plated
Family construction form	M12
Thread	M12 x 1
Coding	A
Material contact	Copper alloy
Material	PUR
No. of poles	4
Width across flats	SW13
Degree of protection (EN IEC 60529)	IP65, IP66K, IP67
Side 2	
Stripping length (jacket)	20 mm
Coating contact	gold plated
Commercial data	
ECLASS-6.0	27279218
ECLASS-6.1	27279218
ECLASS-7.0	27279218
ECLASS-8.0	27279218
ECLASS-9.0	27060311
ECLASS-10.1	27060311
ECLASS-11.1	27060311
ECLASS-12.0	27060311
ETIM-5.0	EC001855
customs tariff number	85444290
GTIN	4048879201278
Packaging unit	1
Electrical data Supply	
Operating voltage AC max.	60 V
Operating voltage DC max.	60 V
Current operating per contact max.	4 A
Diagnostics	
Status indication LED	no
Installation Connection	
	20 mm
Stripping length (jacket) Mounting set	20 mm M12 x 1
Device protection Electrical	
Additional condition protection degree	inserted, screwed
Pollution Degree	3
Rated surge voltage	1,5 kV
Material group (IEC 60664-1)	
Mechanical data Material data	
Coating locking	Nickeled
Coating of fitting	nickel plated
Locking material	Zinc die-casting
Material screw connection	Zinc die-casting
Mechanical data Mounting data	
Mounting method	inserted, screwed, Shaking protection
Environmental characteristics Climatic	
Operating temperature min.	-25 °C
Operating temperature max.	85 °C
	depending on cable quality

Murrelektronik ApS | Alexander Foss Gade 13, 1. | 9000 Aalborg | Fon +45 96 35 06 06 | Fax | shop@murrelektronik.dk | shop.murrelektronik.dk



Conformity

DIN EN 61076-2-101 (M12) Product standard Installation | Cable Cable identification 331 Jacket Color gray Amount stranding 1 Stranding 4 wires twisted Banding Fleece, Foil wire arrangement brown, black, blue, white No. of bending cycles (C-track) 0,1 Mio. @ 25 °C PUR Material jacket Shore hardness jacket 85 ± 5 Shore A Freedom from ingredients (jacket) lead-free, cadmium-free, CFC-free, silicone-free Outer-diameter (jacket) 5,9 mm Tolerance outer diameter (sheath) ±5% Material inner jacket PVC Color (inner jacket) gray Material wire insulation PVC Amount wires 4 Outer diameter insulation 1,4 mm Outer diameter tolerance core insulation + 5 % Shore hardness wire insulation 85 ± 5 Shore A lead-free, cadmium-free, CFC-free, silicone-free Ingredient freeness wire insulation Amount strands (wire) 42 Diameter of single wires 0,1 mm Conductor crosssection (wire) 0.34 mm² Material conductor wire Stranded copper wire, bare Conductor type (wire) strand class 6 Traversing distance (C-track) 5 m @ 25 °C Current load capacity (standard) to DIN VDE 0298-4 Current load capacity min. wire 4,8 A Electrical resistance line constant wire 57 Ω/km @ 20 °C Max. rated voltage power (conductor - ground) 300 V Max. rated voltage power (conductor -350 V conductor) AC withstand voltage power (wire - shield) 1,5 kV @ 60 s Power frequency withstand voltage power 2 kV @ 60 s (wire - jacket) AC withstand voltage power (wire - wire) 2 kV @ 60 s Min. operating temperature (static) -30 °C Max. operating temperature (fixed) 80 °C Operating temperature min. (dynamic) -5 °C Operating temperature max. (dynamic) 70 °C Flame resistance UL 1581 § 1100 FT2 | IEC 60332-2-2 | UL 1581 § 1090 chemical resistance Good, application-related testing Gasoline resistance Good, application-related testing Oil resistance Good, application-related testing | DIN EN 60811-404 Bending radius (installation) x Outer diameter Bending radius (fixed) 10 x Outer diameter Bending radius (dynamic) 15 x Outer diameter

The information in this Product-PDF has been compiled with the utmost care. Liability for the correctness completeness and topicality of the information is restricted to gross negligence. Version: 2024-04-26

Murrelektronik ApS | Alexander Foss Gade 13, 1. | 9000 Aalborg | Fon +45 96 35 06 06 | Fax | shop@murrelektronik.dk | shop.murrelektronik.dk