

M12 male 90° A-cod. with cable shielded

PUR 5x0.34 shielded bk UL/CSA+drag ch. 3m

Male 90° M12, 5-pole shielded A-coded

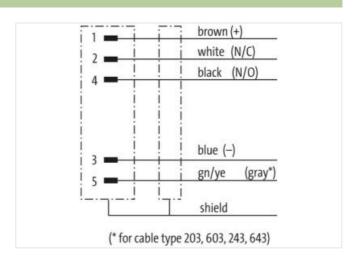
Plastic housings with good resistance against chemicals and oils.

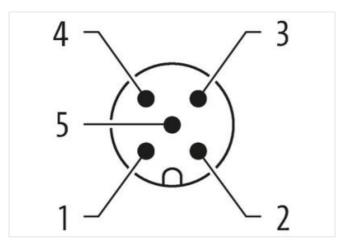
The resistance to aggressive media should be individually tested for your application. Further details on request. Further cable lengths on request.

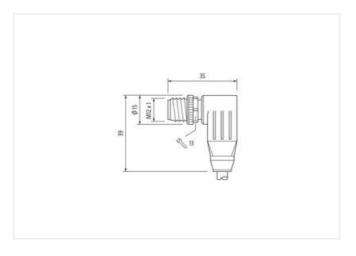
Link to Product

Illustration









Product may differ from Image













Cable length

3 m

Side 1

Tightening torque

0,6 Nm



Mounting method	inserted, screwed	
Coating contact	gold plated	
Family construction form	M12	
Thread	M12 x 1	
Coding	A	
Material contact	Copper alloy	
Material	PUR	
Width across flats	SW13	
Degree of protection (EN IEC 60529)	IP65, IP66K, IP67	
Side 2		
Coating contact	gold plated	
Commercial data		
ECLASS-6.0	27279218	
ECLASS-7.0	27279218	
ECLASS-8.0	27279218	
ECLASS-9.0	27060311	
ECLASS-10.1	27060311	
ECLASS 11.1	27060211	

ECLASS-6.0	27279218	
ECLASS-7.0	27279218	
ECLASS-8.0	27279218	
ECLASS-9.0	27060311	
ECLASS-10.1	27060311	
ECLASS-11.1	27060311	
ECLASS-12.0	27060311	
ETIM-5.0	EC001855	
customs tariff number	85444290	
GTIN	4048879832120	
Packaging unit	1	
Electrical data Supply		
Operating voltage AC max.	60 V	

60 V					
60 V					
30 V					
30 V					
4 A					
	30 V				

Installation Connection	
Mounting set	M12 x 1
Device protection Electrical	
Additional condition protection degree	inserted, screwed
B 0 0 B	•

Pollution Degree	3
Rated surge voltage	1,5 kV
Material group (IEC 60664-1)	

Installation | Cable

Mechanical data Material data		
Coating locking	Nickeled	
Coating of fitting	nickel plated	
Locking material	Zinc die-casting	
Material screw connection	Zinc die-casting	

Mechanical data Mounting data		
Mounting method	inserted, screwed, Shaking protection	
Environmental characteristics Climatic		
Operating temperature min.	-25 °C	
Operating temperature max.	85 °C	
Additional condition temperature range	depending on cable quality	
Conformity		
Product standard	DIN EN 61076-2-101 (M12)	

The information in this Product-PDF has been compiled with the utmost care.

Liability for the correctness completeness and topicality of the information is restricted to gross negligence. Version: 2024-04-18



stay connected

Cable identification	643
Cable Type	3
Jacket Color	black
Type of Certificate	cURus
Amount stranding	1
Stranding	5 wires around Core filler twisted
Cable shielding (type)	copper braid, tinned
Cable shielding (coverage)	80 %
Banding	Fleece, Foil
Filler	
	yes
wire arrangement	brown, black, blue, white, gray
No. of bending cycles (C-track)	5 Mio. @ 25 °C
Cable weigth	57,2 g/m
Material jacket	PUR
Shore hardness jacket	90 ± 5 Shore A
Freedom from ingredients (jacket)	lead-free, cadmium-free, CFC-free, halogen-free, silicone-free
Outer-diameter (jacket)	5,6 mm
Tolerance outer diameter (sheath)	± 5 %
Material wire insulation	PP
Amount wires	5
Outer diameter insulation	1,25 mm
Outer diameter tolerance core insulation	± 5 %
Shore hardness wire insulation	70 ± 5 Shore D
Ingredient freeness wire insulation	lead-free, cadmium-free, CFC-free, halogen-free, silicone-free
Amount strands (wire)	42
Diameter of single wires	0,1 mm
Conductor crosssection (wire)	0,34 mm ²
Material conductor wire	Stranded copper wire, bare
Conductor type (wire)	strand class 6
Traversing distance (C-track)	5 m @ 25 °C horizontal
Current load capacity (standard)	to DIN VDE 0298-4
Current load capacity min. wire	4,5 A
Electrical resistance line constant wire	57 Ω/km @ 20 °C
Nominal voltage power AC max.	300 V
AC withstand voltage power (wire - shield)	2 kV @ 60 s
Power frequency withstand voltage power	2 kV @ 60 s
(wire - jacket)	-
AC withstand voltage power (wire - wire)	2 kV @ 60 s
Min. operating temperature (static)	-40 °C
Max. operating temperature (fixed)	80 °C / 90 °C @ 10000 h Operation
Operating temperature min. (dynamic)	-25 °C
Operating temperature max. (dynamic)	80 °C / 90 °C @ 10000 h Operation
UV resistance	DIN EN ISO 4892-2 A
Flame resistance	UL 1581 § 1100 FT2 IEC 60332-2-2 UL 1581 § 1090
chemical resistance	Good, application-related testing
Gasoline resistance	Good, application-related testing
Oil resistance	DIN EN 60811-404 Good, application-related testing
Bending radius (fixed)	5 x Outer diameter
Bending radius (dynamic)	10 x Outer diameter
No. of torsion cycles	2 Mio.
Torsion speed	35 cycles/min
Torsion stress	± 30 °/m
i dididii dii dad	200 ///