

M12 female 0° A-cod. with cable shielded

PUR 4x0.34 shielded gy UL/CSA+drag ch. 10m

Female straight M12, 4-pole shielded


with cable sleeves

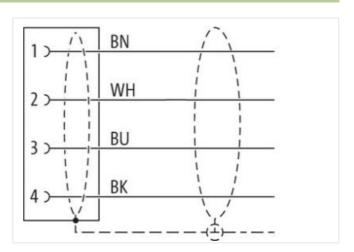
Plastic housings with good resistance against chemicals and oils.

The resistance to aggressive media should be individually tested for your application. Further details on request. Further cable lengths on request.

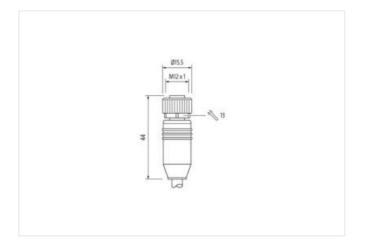
Link to Product

Illustration









Product may differ from Image













Cable length

10 m

Side 1

Tightening torque

0,6 Nm



Mounting method	inserted, screwed
Family construction form	M12
Thread	M12 x 1
Coding	A
Material	PUR
Width across flats	SW13
Degree of protection (EN IEC 60529)	IP65, IP66K, IP67
Commercial data	
ECLASS-6.0	27279218
ECLASS-6.1	27279218
ECLASS-7.0	27279218
ECLASS-8.0	27279218
ECLASS-9.0	27060311
ECLASS-10.1	27060311
ECLASS-11.1	27060311
ECLASS-12.0	27060311
ETIM-5.0	EC001855
customs tariff number	85444290
GTIN	4048879445504
Packaging unit	1
Electrical data Supply	
Operating voltage AC max.	60 V
Operating voltage DC max.	60 V
Operating voltage AC (UL-listed)	30 V
Operating voltage DC (UL-listed)	30 V
Current operating per contact max.	4 A
Installation Connection	
Mounting set	M12 x 1
Device protection Electrical	
Additional condition protection degree	inserted, screwed
Pollution Degree	3
Rated surge voltage	1,5 kV
Material group (IEC 60664-1)	I
Mechanical data Material data	
Coating locking	
SAGRICIA ROCKILIA	Nickeled
	Nickeled nickel plated
Coating of fitting	Nickeled nickel plated Zinc die-casting
	nickel plated
Coating of fitting Locking material Material screw connection	nickel plated Zinc die-casting
Coating of fitting Locking material Material screw connection Mechanical data Mounting data	nickel plated Zinc die-casting Zinc die-casting
Coating of fitting Locking material Material screw connection Mechanical data Mounting data Mounting method	nickel plated Zinc die-casting Zinc die-casting inserted, screwed, Shaking protection
Coating of fitting Locking material Material screw connection Mechanical data Mounting data Mounting method Environmental characteristics Climatic	nickel plated Zinc die-casting Zinc die-casting inserted, screwed, Shaking protection
Coating of fitting Locking material Material screw connection Mechanical data Mounting data Mounting method Environmental characteristics Climatic Operating temperature min.	nickel plated Zinc die-casting Zinc die-casting inserted, screwed, Shaking protection -25 °C
Coating of fitting Locking material Material screw connection Mechanical data Mounting data Mounting method Environmental characteristics Climatic Operating temperature min. Operating temperature max.	nickel plated Zinc die-casting Zinc die-casting inserted, screwed, Shaking protection -25 °C 85 °C
Coating of fitting Locking material Material screw connection Mechanical data Mounting data Mounting method Environmental characteristics Climatic Operating temperature min. Operating temperature max. Additional condition temperature range	nickel plated Zinc die-casting Zinc die-casting inserted, screwed, Shaking protection -25 °C
Coating of fitting Locking material Material screw connection Mechanical data Mounting data Mounting method Environmental characteristics Climatic Operating temperature min. Operating temperature max. Additional condition temperature range Conformity	nickel plated Zinc die-casting Zinc die-casting inserted, screwed, Shaking protection -25 °C 85 °C depending on cable quality
Coating of fitting Locking material Material screw connection Mechanical data Mounting data Mounting method Environmental characteristics Climatic Operating temperature min. Operating temperature max. Additional condition temperature range Conformity Product standard	nickel plated Zinc die-casting Zinc die-casting inserted, screwed, Shaking protection -25 °C 85 °C
Coating of fitting Locking material Material screw connection Mechanical data Mounting data Mounting method Environmental characteristics Climatic Operating temperature min. Operating temperature max. Additional condition temperature range Conformity Product standard Installation Cable	nickel plated Zinc die-casting Zinc die-casting inserted, screwed, Shaking protection -25 °C 85 °C depending on cable quality DIN EN 61076-2-101 (M12)
Coating of fitting Locking material Material screw connection Mechanical data Mounting data Mounting method Environmental characteristics Climatic Operating temperature min. Operating temperature max. Additional condition temperature range Conformity Product standard Installation Cable Cable identification	nickel plated Zinc die-casting Zinc die-casting inserted, screwed, Shaking protection -25 °C 85 °C depending on cable quality DIN EN 61076-2-101 (M12)
Coating of fitting Locking material Material screw connection Mechanical data Mounting data Mounting method Environmental characteristics Climatic Operating temperature min. Operating temperature max. Additional condition temperature range Conformity Product standard Installation Cable	nickel plated Zinc die-casting Zinc die-casting inserted, screwed, Shaking protection -25 °C 85 °C depending on cable quality DIN EN 61076-2-101 (M12)



stay connected

Amount stranding 1 Stranding 4 wires twisted Cable shielding (type) copper braid, tinned Cable shielding (coverage) 80 % Banding Fleece, Foll wire arrangement brown, black, blue, white No. of bending cycles (C-track) 5 Mio. @ 25 °C Cable weigth 50,6 g/m Material jacket PUR Shore hardness jacket 90 ± 5 Shore A Freedom from ingredients (jacket) lead-free, cadmium-free, CFC-free, halogen-free, silicone-free Outer-diameter (jacket) 5,3 mm Tolerance outer diameter (sheath) ± 5 % Material wire insulation PP Amount wires 4 Outer-diameter insulation ±,5 mm Outer diameter insulation ± 5 % Shore hardness wire insulation ± 5 % Shore hardness wire insulation ± 5 Shore D Ingredient freeness wire insulation ± 5 Shore D Joseph Green wire insulation + 2 Amount strands (wire) 0,1 mm Conductor vire 5 In @ 25 °C horizontal <t< th=""></t<>
Cable shielding (type) copper braid, tinned Cable shielding (coverage) 80 % Banding Fleece, Foil wire arrangement brown, black, blue, white No. of bending cycles (C-track) 5 Mio. @ 25 °C Cable weigth 50.6 g/m Material jacket PUR Shore hardness jacket 90 ± 5 Shore A Freedom from ingredients (jacket) lead-free, cadmium-free, CFC-free, halogen-free, silicone-free Outer-diameter (jacket) 5,3 mm Tolerance outer diameter (sheath) ± 5 % Material wire insulation PP Amount wires 4 Outer diameter insulation 1,25 mm Outer diameter insulation 1,25 mm Outer diameter insulation 70 ± 5 Shore D Ingredient freeness wire insulation 10 ± 5 Shore D Ingredient freeness wire insulation 10 ± 5 Shore D Ingredient freeness wire insulation 10 ± 5 Shore D Ingredient freeness wire insulation 10 ± 5 Shore D Ingredient freeness wire insulation 10 ± 5 Shore D Ingredient freeness wire insulation 10 ± 5 Shore D<
Cable shielding (coverage) 80 % Banding Fleece, Foil wire arrangement brown, black, blue, white No. of bending cycles (C-track) 5 Mio. @ 25 °C Cable weigth 50.6 g/m Material jacket PUR Shore hardness jacket 90 ± 5 Shore A Freedom from ingredients (jacket) lead-free, cadmium-free, CFC-free, halogen-free, silicone-free Outer-diameter (jacket) 5,3 mm Tolerance outer diameter (sheath) ± 5 % Material wire insulation PP Amount wires 4 Outer diameter tolerance core insulation 1,25 mm Outer diameter tolerance core insulation ± 5 % Shore hardness wire insulation 70 ± 5 Shore D Ingredient freeness wire insulation lead-free, cadmium-free, CFC-free, halogen-free, silicone-free Amount strands (wire) 42 Diameter of single wires 0,1 mm Conductor type (wire) 34 mm² Material conductor wire Stranded copper wire, bare Traversing distance (C-track) 5 m @ 25 °C horizontal Current load capacity min. wire
Banding Fleece, Foil wire arrangement brown, black, blue, white No. of bending cycles (C-track) 5 Mio. @ 25 °C Cable weigth 50.6 g/m Material jacket PUR Shore hardness jacket 90 ± 5 Shore A Freedom from ingredients (jacket) lead-free, cadmium-free, CFC-free, halogen-free, silicone-free Outer-diameter (jacket) 5.3 mm Tolerance outer diameter (sheath) ± 5 % Material wire insulation PP Amount wires 4 Outer diameter insulation 1,25 mm Outer diameter insulation 70 ± 5 Shore D Ingredient freeness wire insulation lead-free, cadmium-free, CFC-free, halogen-free, silicone-free Amount strands (wire) 42 Diameter of single wires 0,1 mm Conductor crosssection (wire) 0,34 mm² Material conductor wire Stranded copper wire, bare Conductor type (wire) strand class 6 Traversing distance (C-track) 5 m @ 25 °C horizontal Current load capacity (standard) to DIN VDE 0298-4 Current load capacity (standard) 2 kV @ 60 s AC withstand voltage power (wire - shield) 2 kV @ 60 s AC withstand voltage power (wire - wire) 2 kV @ 60 s AC withstand voltage power (wire - wire) 2 kV @ 60 s
wire arrangement brown, black, blue, white No. of bending cycles (C-track) 5 Mio. @ 25 °C Cable weigth 50.6 g/m Material jacket PUR Shore hardness jacket 90±5 Shore A Freedom from ingredients (jacket) lead-free, cadmium-free, CFC-free, halogen-free, silicone-free Outer-diameter (jacket) 5,3 mm Tolerance outer diameter (sheath) ±5 % Material wire insulation PP Amount wires 4 Outer diameter insulation 1,25 mm Outer diameter tolerance core insulation 70±5 Shore D Ingredient freeness wire insulation read-free, cadmium-free, CFC-free, halogen-free, silicone-free Amount strands (wire) 42 Diameter of single wires 0,1 mm Conductor crosssection (wire) 0,34 mm² Material word wires Conductor type (wire) stranded copper wire, bare Conductor type (wire) stranded copper wire, bare Conductor type (wire) travelscaped to Din VDE 0298-4 Current load capacity (standard) to DIN VDE 0298-4 Current load capacity (standard) 2 kV @ 60 s Power frequency withstand voltage power (wire - shield) 2 kV @ 60 s Cover the design of the since of the
No. of bending cycles (C-track) 5 Mio. @ 25 °C Cable weigth 50,6 g/m Material jacket PUR Shore hardness gicket 90 ± 5 Shore A Freedom from ingredients (jacket) 10 Starting wire insulation PP Amount wires 4 Couter diameter (sulation Toter insulation PP Amount wires 4 Couter diameter toterance core insulation Toter ance over insulation Toter insulation Toter insulation PP Amount wires 4 Couter diameter insulation To ± 5 % Shore hardness wire insulation To ± 5 % Shore hardness wire insulation To ± 5 % Shore lardness wire insulation To ± 5 % Shore lardness wire insulation To ± 5 Shore D Ingredient freeness wire insulation ### Application of the provided in the p
Cable weigith 50,6 g/m Material jacket PUR Shore hardness jacket 90±5 Shore A Freedom from ingredients (jacket) lead-free, cadmium-free, CFC-free, halogen-free, silicone-free Outer-diameter (jacket) 5,3 mm Tolerance outer diameter (sheath) ±5 % Material wire insulation PP Amount wires 4 Outer diameter insulation 1,25 mm Outer diameter tolerance core insulation ±5 % Shore hardness wire insulation 70±5 Shore D Ingredient freeness wire insulation lead-free, cadmium-free, CFC-free, halogen-free, silicone-free Amount strands (wire) 42 Diameter of single wires 0,1 mm Conductor crosssection (wire) 0,34 mm² Material conductor wire Stranded copper wire, bare Conductor type (wire) strand class 6 Traversing distance (C-track) 5 m@ 25 °C horizontal Current load capacity (standard) to DIN VDE 0298-4 Electrical resistance line constant wire 57 Ω/km @ 20 °C Nominal voltage power (wire - shield) 2 kV @ 60 s AC withstand voltage power (wire - wire) 2 kV @ 60 s AC withstand voltage power (wire - wire) 2 kV @ 60 s
Material jacket
Shore hardness jacket 90 ± 5 Shore A Freedom from ingredients (jacket) lead-free, cadmium-free, CFC-free, halogen-free, silicone-free Outer-diameter (jacket) 5,3 mm Tolerance outer diameter (sheath) ± 5 % Material wire insulation PP Amount wires 4 Outer diameter insulation 1,25 mm Outer diameter tolerance core insulation ± 5 % Shore hardness wire insulation 70 ± 5 Shore D Ingredient freeness wire insulation lead-free, cadmium-free, CFC-free, halogen-free, silicone-free Amount strands (wire) 42 Diameter of single wires 0,1 mm Conductor crosssection (wire) 3,34 mm² Material conductor wire Stranded copper wire, bare Conductor type (wire) strand class 6 Traversing distance (C-track) 5 m @ 25 °C horizontal Current load capacity (standard) to DIN VDE 0298-4 Current load capacity min. wire 4,8 A Electrical resistance line constant wire 57 Ω/km @ 20 °C Nominal voltage power (wire - shield) 2 kV @ 60 s AC withstand voltage power (wire - shield) 2 kV @ 60 s AC withstand voltage power (wire - wire) 2 kV @ 60 s
Freedom from ingredients (jacket) Outer-diameter (jacket) 5,3 mm Tolerance outer diameter (sheath) ± 5 % Material wire insulation PP Amount wires 4 Outer diameter tolerance core insulation Note a swire insulation Tolerance swire insulation 1,25 mm Outer diameter tolerance core insulation Tolerance swire insulation Toles 5 % Shore hardness wire insulation Toles 5 % Shore hardness wire insulation Ingredient freeness wire insulation Ingredient free, CFC-free, halogen-free, silicone-free Ingredient free, Silicone-free Ingredient freeness wire insulation Ingredient freeness wir
Outer-diameter (jacket) 5,3 mm Tolerance outer diameter (sheath) ± 5 % Material wire insulation PP Amount wires 4 Outer diameter insulation 1,25 mm Outer diameter tolerance core insulation ± 5 % Shore hardness wire insulation 70 ± 5 Shore D Ingredient freeness wire insulation lead-free, cadmium-free, CFC-free, halogen-free, silicone-free Amount strands (wire) 42 Diameter of single wires 0,1 mm Conductor crosssection (wire) 0,34 mm² Material conductor wire Stranded copper wire, bare Conductor type (wire) strand class 6 Traversing distance (C-track) 5 m@ 25 °C horizontal Current load capacity (standard) to DIN VDE 0298-4 Current load capacity min. wire 4,8 A Electrical resistance line constant wire 57 Ω/km @ 20 °C Nominal voltage power AC max. 300 V AC withstand voltage power (wire - shield) 2 kV @ 60 s Power frequency withstand voltage power (wire - shield) 2 kV @ 60 s AC withstand voltage power (wire - wire) 2 kV @ 60 s
Tolerance outer diameter (sheath) ± 5 % Material wire insulation PP Amount wires 4 Outer diameter insulation 1,25 mm Outer diameter loterance core insulation ± 5 % Shore hardness wire insulation 70 ± 5 Shore D Ingredient freeness wire insulation lead-free, cadmium-free, CFC-free, halogen-free, silicone-free Amount strands (wire) 42 Diameter of single wires 0,1 mm Conductor crosssection (wire) 0,34 mm² Material conductor wire Stranded copper wire, bare Conductor type (wire) strand class 6 Traversing distance (C-track) 5 m @ 25 °C horizontal Current load capacity (standard) to DIN VDE 0298-4 Current load capacity min. wire 4,8 A Electrical resistance line constant wire 57 Ω/km @ 20 °C Nominal voltage power AC max. 300 V AC withstand voltage power (wire - shield) 2 kV @ 60 s AC withstand voltage power (wire - wire) 2 kV @ 60 s
Material wire insulation PP Amount wires 4 Outer diameter insulation 1,25 mm Outer diameter tolerance core insulation ±5 % Shore hardness wire insulation 70 ± 5 Shore D Ingredient freeness wire insulation lead-free, cadmium-free, CFC-free, halogen-free, silicone-free Amount strands (wire) 42 Diameter of single wires 0,1 mm Conductor crosssection (wire) 0,34 mm² Material conductor wire Stranded copper wire, bare Conductor type (wire) strand class 6 Traversing distance (C-track) 5 m @ 25 °C horizontal Current load capacity (standard) to DIN VDE 0298-4 Current load capacity min. wire 4,8 A Electrical resistance line constant wire 57 Ω/km @ 20 °C Nominal voltage power AC max. 300 V AC withstand voltage power (wire - shield) 2 kV @ 60 s Power frequency withstand voltage power (wire - shield) 2 kV @ 60 s AC withstand voltage power (wire - wire) 2 kV @ 60 s
Amount wires 4 Outer diameter insulation 1,25 mm Outer diameter tolerance core insulation 70 ± 5 Shore D Ingredient freeness wire insulation Ingredient freenesters, silicone-free, cadmium-free, CFC-free, halogen-free, silicone-free, cadmium-free, CFC-free, halogen-free, silicone-free, silicone-free, eadmium-free, CFC-free, halogen-free, silicone-free, cadmium-free, CFC-free, halogen-free, silicone-free, cadmium-free, CFC-free, halogen-free, silicone-free, cadmium-free, CFC-free, halogen-free, silicone-free, silicone-free, cadmium-free, CFC-free, halogen-free, cadmium-free, CFC-free, haloge
Outer diameter insulation 1,25 mm Outer diameter tolerance core insulation ± 5 % Shore hardness wire insulation 70 ± 5 Shore D Ingredient freeness wire insulation lead-free, cadmium-free, CFC-free, halogen-free, silicone-free Amount strands (wire) 42 Diameter of single wires 0,1 mm Conductor crosssection (wire) 0,34 mm² Material conductor wire Stranded copper wire, bare Conductor type (wire) strand class 6 Traversing distance (C-track) 5 m @ 25 °C horizontal Current load capacity (standard) to DIN VDE 0298-4 Current load capacity min. wire 4,8 A Electrical resistance line constant wire 57 Ω/km @ 20 °C Nominal voltage power (wire - shield) 2 kV @ 60 s Power frequency withstand voltage power (wire - shield) 2 kV @ 60 s AC withstand voltage power (wire - wire) 2 kV @ 60 s
Outer diameter tolerance core insulation ± 5 % Shore hardness wire insulation 70 ± 5 Shore D Ingredient freeness wire insulation lead-free, cadmium-free, CFC-free, halogen-free, silicone-free Amount strands (wire) 42 Diameter of single wires 0,1 mm Conductor crosssection (wire) 0,34 mm² Material conductor wire Stranded copper wire, bare Conductor type (wire) strand class 6 Traversing distance (C-track) 5 m @ 25 °C horizontal Current load capacity (standard) to DIN VDE 0298-4 Current load capacity min. wire 4,8 A Electrical resistance line constant wire 57 Ω/km @ 20 °C Nominal voltage power AC max. 300 V AC withstand voltage power (wire - shield) 2 kV @ 60 s Power frequency withstand voltage power (wire - shield) 2 kV @ 60 s AC withstand voltage power (wire - wire) 2 kV @ 60 s
Shore hardness wire insulation 70 ± 5 Shore D Ingredient freeness wire insulation lead-free, cadmium-free, CFC-free, halogen-free, silicone-free Amount strands (wire) 42 Diameter of single wires 0,1 mm Conductor crosssection (wire) 0,34 mm² Material conductor wire Stranded copper wire, bare Conductor type (wire) strand class 6 Traversing distance (C-track) 5 m @ 25 °C horizontal Current load capacity (standard) to DIN VDE 0298-4 Current load capacity min. wire 4,8 A Electrical resistance line constant wire 57 Ω/km @ 20 °C Nominal voltage power AC max. 300 V AC withstand voltage power (wire - shield) 2 kV @ 60 s Power frequency withstand voltage power (wire - shield) 2 kV @ 60 s AC withstand voltage power (wire - wire) 2 kV @ 60 s
Ingredient freeness wire insulation lead-free, cadmium-free, CFC-free, halogen-free, silicone-free Amount strands (wire) 42 Diameter of single wires 0,1 mm Conductor crosssection (wire) 0,34 mm² Material conductor wire Stranded copper wire, bare Conductor type (wire) strand class 6 Traversing distance (C-track) 5 m @ 25 °C horizontal Current load capacity (standard) to DIN VDE 0298-4 Current load capacity min. wire 4,8 A Electrical resistance line constant wire 57 Ω/km @ 20 °C Nominal voltage power AC max. 300 V AC withstand voltage power (wire - shield) 2 kV @ 60 s Power frequency withstand voltage power (wire - wire) 2 kV @ 60 s AC withstand voltage power (wire - wire) 2 kV @ 60 s
Amount strands (wire) Diameter of single wires 0,1 mm Conductor crosssection (wire) 0,34 mm² Material conductor wire Stranded copper wire, bare Conductor type (wire) strand class 6 Traversing distance (C-track) 5 m @ 25 °C horizontal Current load capacity (standard) to DIN VDE 0298-4 Current load capacity min. wire 4,8 A Electrical resistance line constant wire 57 Ω/km @ 20 °C Nominal voltage power AC max. 300 V AC withstand voltage power (wire - shield) 2 kV @ 60 s Power frequency withstand voltage power (wire - wire) 2 kV @ 60 s AC withstand voltage power (wire - wire) 2 kV @ 60 s
Diameter of single wires 0,1 mm Conductor crosssection (wire) 0,34 mm² Material conductor wire Stranded copper wire, bare Conductor type (wire) strand class 6 Traversing distance (C-track) 5 m @ 25 °C horizontal Current load capacity (standard) to DIN VDE 0298-4 Current load capacity min. wire 4,8 A Electrical resistance line constant wire 57 Ω/km @ 20 °C Nominal voltage power AC max. 300 V AC withstand voltage power (wire - shield) 2 kV @ 60 s Power frequency withstand voltage power (wire - jacket) 2 kV @ 60 s AC withstand voltage power (wire - wire) 2 kV @ 60 s
Conductor crosssection (wire) 0,34 mm² Material conductor wire Stranded copper wire, bare Conductor type (wire) strand class 6 Traversing distance (C-track) 5 m @ 25 °C horizontal Current load capacity (standard) to DIN VDE 0298-4 Current load capacity min. wire 4,8 A Electrical resistance line constant wire 57 Ω/km @ 20 °C Nominal voltage power AC max. 300 V AC withstand voltage power (wire - shield) 2 kV @ 60 s Power frequency withstand voltage power (wire - jacket) 2 kV @ 60 s AC withstand voltage power (wire - wire) 2 kV @ 60 s
Material conductor wire Stranded copper wire, bare Conductor type (wire) strand class 6 Traversing distance (C-track) 5 m @ 25 °C horizontal Current load capacity (standard) to DIN VDE 0298-4 Current load capacity min. wire 4,8 A Electrical resistance line constant wire 57 Ω/km @ 20 °C Nominal voltage power AC max. 300 V AC withstand voltage power (wire - shield) 2 kV @ 60 s Power frequency withstand voltage power (wire - jacket) 2 kV @ 60 s AC withstand voltage power (wire - wire) 2 kV @ 60 s
Conductor type (wire) strand class 6 Traversing distance (C-track) 5 m @ 25 °C horizontal Current load capacity (standard) to DIN VDE 0298-4 Current load capacity min. wire 4,8 A Electrical resistance line constant wire 57 Ω/km @ 20 °C Nominal voltage power AC max. 300 V AC withstand voltage power (wire - shield) 2 kV @ 60 s Power frequency withstand voltage power (wire - jacket) 2 kV @ 60 s AC withstand voltage power (wire - wire) 2 kV @ 60 s
Traversing distance (C-track) 5 m @ 25 °C horizontal Current load capacity (standard) to DIN VDE 0298-4 Current load capacity min. wire 4,8 A Electrical resistance line constant wire 57 Ω/km @ 20 °C Nominal voltage power AC max. 300 V AC withstand voltage power (wire - shield) 2 kV @ 60 s Power frequency withstand voltage power (wire - jacket) 2 kV @ 60 s AC withstand voltage power (wire - wire) 2 kV @ 60 s
Current load capacity (standard) to DIN VDE 0298-4 Current load capacity min. wire 4,8 A Electrical resistance line constant wire 57 Ω/km @ 20 °C Nominal voltage power AC max. 300 V AC withstand voltage power (wire - shield) 2 kV @ 60 s Power frequency withstand voltage power (wire - jacket) 2 kV @ 60 s AC withstand voltage power (wire - wire) 2 kV @ 60 s
Current load capacity min. wire 4,8 A Electrical resistance line constant wire 57 Ω/km @ 20 °C Nominal voltage power AC max. 300 V AC withstand voltage power (wire - shield) 2 kV @ 60 s Power frequency withstand voltage power (wire - jacket) 2 kV @ 60 s AC withstand voltage power (wire - wire) 2 kV @ 60 s
Electrical resistance line constant wire 57 Ω/km @ 20 °C Nominal voltage power AC max. 300 V AC withstand voltage power (wire - shield) 2 kV @ 60 s Power frequency withstand voltage power (wire - jacket) 2 kV @ 60 s AC withstand voltage power (wire - wire) 2 kV @ 60 s
Nominal voltage power AC max. 300 V AC withstand voltage power (wire - shield) 2 kV @ 60 s Power frequency withstand voltage power (wire - jacket) 2 kV @ 60 s AC withstand voltage power (wire - wire) 2 kV @ 60 s
AC withstand voltage power (wire - shield) 2 kV @ 60 s Power frequency withstand voltage power (wire - jacket) 2 kV @ 60 s AC withstand voltage power (wire - wire) 2 kV @ 60 s
Power frequency withstand voltage power (wire - jacket) 2 kV @ 60 s AC withstand voltage power (wire - wire) 2 kV @ 60 s
(wire - jacket) AC withstand voltage power (wire - wire) 2 kV @ 60 s
Min operating temporature (static) 40 °C
wiii. Operating temperature (static) -40 C
Max. operating temperature (fixed) 80 °C / 90 °C @ 10000 h Operation
Operating temperature min. (dynamic) -25 °C
Operating temperature max. (dynamic) 80 °C / 90 °C @ 10000 h Operation
Flame resistance UL 1581 § 1100 FT2 UL 1581 § 1090 IEC 60332-2-2
chemical resistance Good, application-related testing
Gasoline resistance Good, application-related testing
Oil resistance DIN EN 60811-404 Good, application-related testing
Bending radius (fixed) 5 x Outer diameter
Bending radius (dynamic) 10 x Outer diameter
No. of torsion cycles 2 Mio.
Torsion speed 35 cycles/min