


M12 female 90° A-cod. with cable

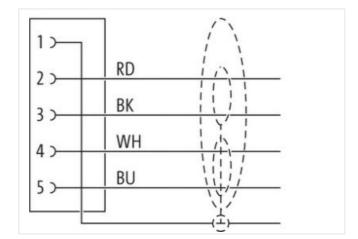
PUR AWG24+22 shielded vt UL/CSA+drag ch. 20m

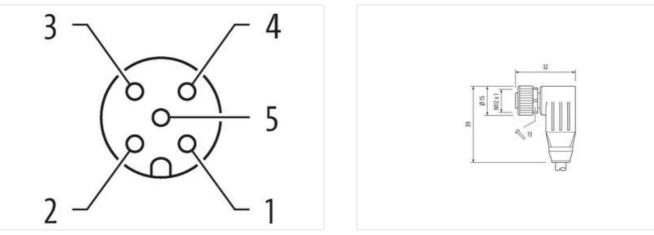
DeviceNet, CANopen Female 90° M12, 5-pole shielded Plastic housings with good resistance against chemicals and oils. The resistance to aggressive media should be individually tested for your application. Further details on request. Further cable lengths on request.

Link to Product

Illustration







Product may differ from Image



Cable length

Side 1

20 m

0,6 Nm

Tightening torque

The information in this Product-PDF has been compiled with the utmost care. Liability for the correctness completeness and topicality of the information is restricted to gross negligence. Version: 2024-04-19



Mounting method	inserted, screwed
Family construction form	M12
Thread	M12 x 1
Coding	A
Material	PUR
Width across flats	SW13
Degree of protection (EN IEC 60529)	IP65, IP66K, IP67
Commercial data	
ECLASS-6.0	27061801
ECLASS-7.0	27061801
ECLASS-8.0	27061801
ECLASS-9.0	27061801
ECLASS-10.1	27060307
ECLASS-11.1	27060307
ECLASS-12.0	27060307
ETIM-5.0	EC001855
customs tariff number	85444290
GTIN	4048879199315
Packaging unit	1
Electrical data Supply	
	60 V
Operating voltage AC max.	
Operating voltage DC max.	60 V
Operating voltage AC (UL-listed)	30 V
Operating voltage DC (UL-listed)	30 V
Current operating per contact max.	4 A
Installation Connection	
Mounting set	M12 x 1
Device protection Electrical	
Additional condition protection degree	inserted, screwed
Pollution Degree	3
Rated surge voltage	1,5 kV
Material group (IEC 60664-1)	I
Mechanical data	
Contour for corrugated hose	without
Mechanical data Material data	
Coating locking	Nickeled
Coating of fitting	nickel plated
Locking material	Zinc die-casting
Material screw connection	Zinc die-casting
Mechanical data Mounting data	
Mounting method	inserted, screwed, Shaking protection
Environmental characteristics Climatic	
Operating temperature min.	-25 °C
Operating temperature max.	85 °C
Additional condition temperature range	depending on cable quality
Installation Cable	
Cable identification	803
Jacket Color	violet
Luna of Cortificate	cURus
Type of Certificate	1

The information in this Product-PDF has been compiled with the utmost care. Liability for the correctness completeness and topicality of the information is restricted to gross negligence. Version: 2024-04-19



Stranding	2 wires twisted
Amount stranding (type 2)	1
Stranding (type 2)	2 Stranded joints twisted
Cable shielding (type)	copper braid, tinned
Cable shielding (coverage)	65 %
Banding	Foil
Drain wire (cross-section)	22 AWG
wire arrangement	(white, blue), (black, red)
No. of bending cycles (C-track)	1 Mio.
Cable weigth	63,12 g/m
Material jacket	PUR
Shore hardness jacket	90 ± 5 Shore A
Freedom from ingredients (jacket)	lead-free, cadmium-free, CFC-free, halogen-free, silicone-free
Outer-diameter (jacket)	6.9 mm
Tolerance outer diameter (sheath)	±5%
Material wire insulation	PE
Amount wires	2
Outer diameter insulation	2,1 mm
Outer diameter tolerance core insulation	±5%
Shore hardness wire insulation	64 ± 5 Shore D
Ingredient freeness wire insulation	lead-free, CFC-free, halogen-free
Amount strands (wire)	19
Diameter of single wires	24 AWG
Conductor crosssection (wire)	24 AWG
Drain wire (cross-section)	22 AWG
Material conductor wire	
Electrical function wire	copper stranded wire, tinned
	Data
Material wire insulation (Data)	PE
Outer diameter wire insulation (Data)	1,5 mm
Tolerance outer diameter wire insulation (data)	
Ingredient freeness wire insulation (Data)	lead-free, CFC-free, halogen-free
Amount wires (Data)	2
Amount strands wire (Data)	19
Diameter of single wires (Data)	22 AWG
Conductor crosssection wire (Data)	
	22 AWG
Material conductor wire (Data)	copper stranded wire, tinned
Electrical function wire (data)	copper stranded wire, tinned Power
Electrical function wire (data) Traversing distance (C-track)	copper stranded wire, tinned Power 5 m
Electrical function wire (data) Traversing distance (C-track) Current load capacity (standard)	copper stranded wire, tinned Power 5 m to DIN VDE 0298-4
Electrical function wire (data) Traversing distance (C-track) Current load capacity (standard) Current load capacity min. wire	copper stranded wire, tinned Power 5 m
Electrical function wire (data) Traversing distance (C-track) Current load capacity (standard)	copper stranded wire, tinned Power 5 m to DIN VDE 0298-4
Electrical function wire (data) Traversing distance (C-track) Current load capacity (standard) Current load capacity min. wire	copper stranded wire, tinned Power 5 m to DIN VDE 0298-4 4,5 A
Electrical function wire (data) Traversing distance (C-track) Current load capacity (standard) Current load capacity min. wire Current load capacity min. Wire (Data)	copper stranded wire, tinned Power 5 m to DIN VDE 0298-4 4,5 A 6 A
Electrical function wire (data) Traversing distance (C-track) Current load capacity (standard) Current load capacity min. wire Current load capacity min. Wire (Data) Electrical function wire	copper stranded wire, tinned Power 5 m to DIN VDE 0298-4 4,5 A 6 A Data
Electrical function wire (data) Traversing distance (C-track) Current load capacity (standard) Current load capacity min. wire Current load capacity min. Wire (Data) Electrical function wire Electrical function wire (data)	copper stranded wire, tinned Power 5 m to DIN VDE 0298-4 4,5 A 6 A Data Power
Electrical function wire (data) Traversing distance (C-track) Current load capacity (standard) Current load capacity min. wire Current load capacity min. Wire (Data) Electrical function wire Electrical function wire (data) Characteristic impedance	copper stranded wire, tinnedPower5 mto DIN VDE 0298-44,5 A6 ADataPower120 Ω ± 10 % @ 1 MHz
Electrical function wire (data) Traversing distance (C-track) Current load capacity (standard) Current load capacity min. wire Current load capacity min. Wire (Data) Electrical function wire Electrical function wire (data) Characteristic impedance Electrical resistance line constant wire	copper stranded wire, tinned Power 5 m to DIN VDE 0298-4 4,5 A 6 A Data Power 120 Ω ± 10 % @ 1 MHz 78 Ω/km
Electrical function wire (data) Traversing distance (C-track) Current load capacity (standard) Current load capacity min. wire Current load capacity min. Wire (Data) Electrical function wire Electrical function wire (data) Characteristic impedance Electrical resistance line constant wire Electrical resistance coating wire (Data)	copper stranded wire, tinnedPower5 mto DIN VDE 0298-4 $4,5 A$ $6 A$ DataPower $120 \Omega \pm 10 \% @ 1 MHz$ $78 \Omega/km$ $54 \Omega/km$
Electrical function wire (data) Traversing distance (C-track) Current load capacity (standard) Current load capacity min. wire Current load capacity min. Wire (Data) Electrical function wire Electrical function wire (data) Characteristic impedance Electrical resistance line constant wire Electrical resistance coating wire (Data) Nominal voltage power AC max.	copper stranded wire, tinned Power 5 m to DIN VDE 0298-4 4,5 A 6 A Data Power 120 Ω ± 10 % @ 1 MHz 78 Ω/km 54 Ω/km 300 V
Electrical function wire (data) Traversing distance (C-track) Current load capacity (standard) Current load capacity min. wire Current load capacity min. Wire (Data) Electrical function wire Electrical function wire (data) Characteristic impedance Electrical resistance line constant wire Electrical resistance coating wire (Data) Nominal voltage power AC max. Electric capacitance (power)	copper stranded wire, tinned Power 5 m to DIN VDE 0298-4 4,5 A 6 A Data Power 120 Ω ± 10 % @ 1 MHz 78 Ω/km 54 Ω/km 300 V 40000 pF/km
Electrical function wire (data) Traversing distance (C-track) Current load capacity (standard) Current load capacity min. wire Current load capacity min. Wire (Data) Electrical function wire Electrical function wire (data) Characteristic impedance Electrical resistance line constant wire Electrical resistance coating wire (Data) Nominal voltage power AC max. Electric capacitance (power) AC withstand voltage power (wire - shield)	copper stranded wire, tinnedPower5 mto DIN VDE 0298-4 $4,5 A$ $6 A$ DataPower $120 \Omega \pm 10 \% @ 1 MHz$ $78 \Omega/km$ $54 \Omega/km$ $300 V$ $40000 pF/km$ $2 kV @ 60 s$
Electrical function wire (data) Traversing distance (C-track) Current load capacity (standard) Current load capacity (standard) Current load capacity min. wire Current load capacity min. Wire (Data) Electrical function wire Electrical function wire (data) Characteristic impedance Electrical resistance line constant wire Electrical resistance coating wire (Data) Nominal voltage power AC max. Electric capacitance (power) AC withstand voltage power (wire - shield) AC withstand voltage power (wire - wire)	copper stranded wire, tinned Power 5 m to DIN VDE 0298-4 4,5 A 6 A Data Power 120 Ω ± 10 % @ 1 MHz 78 Ω/km 54 Ω/km 300 V 40000 pF/km 2 kV @ 60 s 2 kV @ 60 s
Electrical function wire (data) Traversing distance (C-track) Current load capacity (standard) Current load capacity min. wire Current load capacity min. Wire (Data) Electrical function wire Electrical function wire (data) Characteristic impedance Electrical resistance line constant wire Electrical resistance coating wire (Data) Nominal voltage power AC max. Electric capacitance (power) AC withstand voltage power (wire - shield) AC withstand voltage power (wire - wire) Min. operating temperature (static)	copper stranded wire, tinned Power 5 m to DIN VDE 0298-4 4,5 A 6 A Data Power 120 Ω ± 10 % @ 1 MHz 78 Ω/km 54 Ω/km 300 V 40000 pF/km 2 kV @ 60 s 2 kV @ 60 s -40 °C
Electrical function wire (data) Traversing distance (C-track) Current load capacity (standard) Current load capacity min. wire Current load capacity min. Wire (Data) Electrical function wire Electrical function wire (data) Characteristic impedance Electrical resistance line constant wire Electrical resistance coating wire (Data) Nominal voltage power AC max. Electric capacitance (power) AC withstand voltage power (wire - shield) AC withstand voltage power (wire - wire) Min. operating temperature (static) Max. operating temperature (fixed)	copper stranded wire, tinned Power 5 m to DIN VDE 0298-4 4,5 A 6 A Data Power 120 Ω ± 10 % @ 1 MHz 78 Ω/km 300 V 40000 pF/km 2 kV @ 60 s 2 kV @ 60 s 2 kV @ 60 s 40 °C 80 °C

The information in this Product-PDF has been compiled with the utmost care. Liability for the correctness completeness and topicality of the information is restricted to gross negligence. Version: 2024-04-19



Flame resistance	UL 1581 § 1100 FT2 IEC 60332-2-2 UL 1581 § 1090
chemical resistance	Good, application-related testing
Gasoline resistance	Good, application-related testing
Oil resistance	DIN EN 60811-404 Good, application-related testing
Bending radius (installation)	x Outer diameter
Bending radius (fixed)	6 x Outer diameter
Bending radius (dynamic)	10 x Outer diameter
No. of torsion cycles	2 Mio.
Torsion speed	35 cycles/min
Torsion stress	± 30 °/m

The information in this Product-PDF has been compiled with the utmost care. Liability for the correctness completeness and topicality of the information is restricted to gross negligence. Version: 2024-04-19