

M12 female recept. A-kod. with cable rear

PVC 4x0.34 bk UL/CSA 2m


Flange female M12, 4-pole Rear mounting

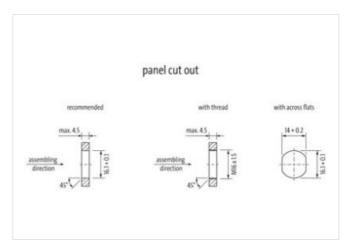
Further cable lengths on request.

The resistance to aggressive media should be individually tested for your application. Further details on request.

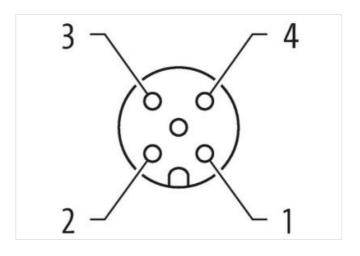
Link to Product

Illustration









Product may differ from Image











Cable length	2 m
Side 1	
Tightening torque	0,6 Nm
Mounting method	inserted, screwed



stay connected

Coating contact	gold plated
Family construction form	M12
Thread	M12 x 1
Coding	A
Material contact	Copper alloy
Material	Brass
No. of poles	4
Degree of protection (EN IEC 60529)	1P67
	11 07
Side 2	•
Stripping length (jacket)	20 mm
Commercial data	
ECLASS-6.0	27279220
ECLASS-6.1	27279220
ECLASS-7.0	27440103
ECLASS-8.0	27440103
ECLASS-9.0	27440103
ECLASS-10.1	27440103
ECLASS-11.1	27440103
ECLASS-12.0	27440103
ETIM-5.0	EC002061
customs tariff number	85444290
GTIN	4048879893497
Packaging unit	1
Electrical data Supply	
Operating voltage AC max.	250 V
Operating voltage DC max.	250 V
Current operating per contact max.	4 A
Diagnostics	
Status indication LED	no
Installation Connection	
Stripping length (jacket)	20 mm
Mounting set	M16 x 1.5
Width across flats	SW19
Device protection Electrical	
Protection NEMA	3, 4, 6P
Additional condition protection degree	inserted, screwed
Pollution Degree	3
Rated surge voltage	2,5 kV
Material group (IEC 60664-1)	I .
Mechanical data Material data	
Coating locking	nickel plated
Coating of fitting	nickel plated
Material gasket	FKM
Locking material	Brass
Material screw connection	Brass
Mechanical data Mounting data	
Mounting method	Schraubgewinde
Looking techniques	Schraubgewinde
Environmental characteristics Climatic	
Operating temperature min.	-25 °C
Operating temperature max.	85 °C



Additional condition temperature range	depending on cable quality

Additional condition temperature range	depending on cable quality	
Important installation notes		
Note on strain relief	Protect the connectors by suitable measures from mechanical loads, e.g. by the usage of cable ties.	
Note on bending radius	Attention: Observe the permissible bending radii when laying cables, as the IP protection class can be endangered by excessive bending forces.	
Approvals		
UL 50E	yes	
Installation Cable	•	
	044	
Cable identification	614	
Cable Type		
Jacket Color Type of Cortificate	black cURus	
Type of Certificate		
Amount stranding	1 4 wires twisted	
Stranding	brown, black, blue, white	
wire arrangement Cable weigth	40,7 g/m	
Material jacket	PVC	
Shore hardness jacket	85 ± 5 Shore A	
Freedom from ingredients (jacket)	lead-free, cadmium-free, CFC-free, silicone-free	
Outer-diameter (jacket)	5 mm	
Tolerance outer diameter (sheath)	± 5 %	
Material wire insulation	PVC	
Amount wires	4	
Outer diameter insulation	1.25 mm	
Outer diameter insulation Outer diameter tolerance core insulation	± 5 %	
Shore hardness wire insulation	45 ± 5 Shore D	
Material properties wire insulation	good machinability	
Ingredient freeness wire insulation	lead-free, cadmium-free, CFC-free, silicone-free	
Amount strands (wire)	19	
Diameter of single wires	0,15 mm	
Conductor crosssection (wire)	0.34 mm ²	
Material conductor wire	Stranded copper wire, bare	
Conductor type (wire)	Strand class 5	
Nominal voltage AC max.	300 V	
Current load capacity (standard)	to DIN VDE 0298-4	
Current load capacity min. wire	4,8 A	
Electrical resistance line constant wire	57 Ω/km @ 20 °C	
AC withstand voltage (wire - wire)	2 kV @ 60 s	
Power frequency withstand voltage (wire - jacket)	2 kV @ 60 s	
Min. operating temperature (static)	-30 °C	
Max. operating temperature (fixed)	80 °C	
Operating temperature min. (dynamic)	-5 °C	
Operating temperature max. (dynamic)	80 °C	
UV resistance	DIN EN ISO 4892-2 A	
Flame resistance	IEC 60332-2-2 UL 1581 § 1090 UL 1581 § 1100 FT2	
chemical resistance	Good, application-related testing	
Gasoline resistance	Good, application-related testing	
Oil resistance	DIN EN 60811-404 Good, application-related testing	
Bending radius (fixed)	5 x Outer diameter	
Bending radius (dynamic)	10 x Outer diameter	