

M12 male 0° B-cod. with cable shielded

PVC 1x2xAWG24 shielded vt UL/CSA 1m

PROFIBUS

Male straight

M12, 2-pole

B-coded


shielded

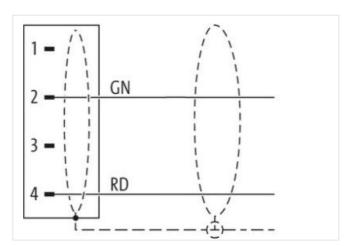
Plastic housings with good resistance against chemicals and oils.

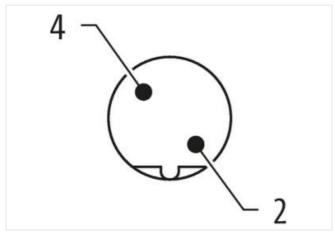
The resistance to aggressive media should be individually tested for your application. Further details on request. Further cable lengths on request.

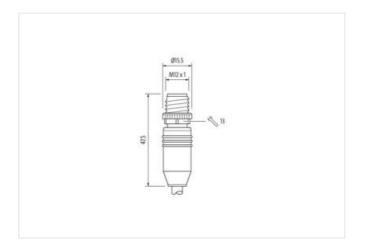
Link to Product

Illustration









Product may differ from Image













Cable length

1 m

Side 1



Tightening torque	0,6 Nm
Mounting method	inserted, screwed
Family construction form	M12
Thread	M12 x 1
Coding	В
Material	PUR
Width across flats	SW13
Degree of protection (EN IEC 60529)	IP65, IP66K, IP67
Side 2	
Stripping length (jacket)	20 mm
Commercial data	
ECLASS-6.0	27061801
ECLASS-6.1	27060307
ECLASS-7.0	27060307
ECLASS-8.0	27060307
ECLASS-9.0	27060307
ECLASS-10.1	27060307
ECLASS-11.1	27060307
ECLASS-12.0	27060307
ETIM-5.0	EC001855
customs tariff number	85444290
GTIN	4048879545808
Packaging unit	1
Electrical data Supply	
Operating voltage AC max.	60 V
Operating voltage DC max.	60 V
Operating voltage AC (UL-listed)	30 V
Operating voltage DC (UL-listed)	30 V
Current operating per contact max.	4 A
Installation Connection	
Stripping length (jacket)	20 mm
Mounting set	M12 x 1
Device protection Electrical	
Additional condition protection degree	inserted, screwed
Pollution Degree	3
Rated surge voltage	1,5 kV
Material group (IEC 60664-1)	1,0 KV
Mechanical data	
Contour for corrugated hose	without
Mechanical data Material data	without
Coating locking	Nickeled
Coating of fitting	nickel plated
Locking material	Zinc die-casting
Material screw connection	Zinc die-casting Zinc die-casting
Mechanical data Mounting data	
Mounting method	inserted, screwed, Shaking protection
Environmental characteristics Climatic	
Operating temperature min.	-25 °C
Operating temperature max.	85 °C
Additional condition temperature range	depending on cable quality
	estra of a second departs



stay connected

lata an atrain raliaf	Directions the compositors by quitable management from management leads as a builtie warm of activities.
lote on strain relief	Protect the connectors by suitable measures from mechanical loads, e.g. by the usage of cable ties.
lote on bending radius	Attention: Observe the permissible bending radii when laying cables, as the IP protection class can be endangered by excessive bending forces.
Conformity	
roduct standard	DIN EN 61076-2-101 (M12)
Installation Cable	
Cable identification	850
acket Color	violet
mount stranding	1
Stranding	2 wires with 2 Filler twisted
Cable shielding (type)	copper braid, tinned
Cable shielding (coverage)	70 %
anding	Fleece, Foil
iller	yes
rire arrangement	red, green
raversing distance (C-track)	5 m @ 25 °C
able weigth	75,9 g/m
faterial jacket	PVC
reedom from ingredients (jacket)	lead-free, CFC-free
Outer-diameter (jacket)	7,8 mm
olerance outer diameter (sheath)	± 5 %
mount wires	2
Outer diameter insulation	2,55 mm
Outer diameter tolerance core insulation	± 5 %
ngredient freeness wire insulation	lead-free, CFC-free, halogen-free
mount strands (wire)	19
nameter of single wires	24 AWG
onductor crosssection (wire)	24 AWG
Material conductor wire	Stranded copper wire, bare
lominal voltage AC max.	30 V
Current load capacity (standard)	to DIN VDE 0298-4
current load capacity min. wire	4,5 A
lectrical resistance line constant wire	78 Ω/km @ 20 °C
C withstand voltage (wire - wire)	1,5 kV @ 60 s
lectric capacitance	30000 pF/km
ower frequency withstand voltage (wire -	1,5 kV @ 60 s
C withstand voltage (wire - shield)	1,5 kV @ 60 s
fin. operating temperature (static)	-25 °C
lax. operating temperature (fixed)	70 °C
perating temperature min. (dynamic)	-20 °C
perating temperature max. (dynamic)	60 °C
lame resistance	UL 1581 § 1090 UL 1581 § 1100 FT2 IEC 60332-2-2
nemical resistance	Good, application-related testing
Gasoline resistance	Good, application-related testing
Dil resistance	DIN EN 60811-404 Good, application-related testing
Bending radius (fixed)	7,5 x Outer diameter
Bending radius (dynamic)	12 x Outer diameter