

M12 female 0° B-cod. with cable shielded

PUR 1x2xAWG24 shielded vt UL/CSA+drag ch. 7.5m

PROFIBUS

Female straight

M12, 2-pole

B-coded


shielded

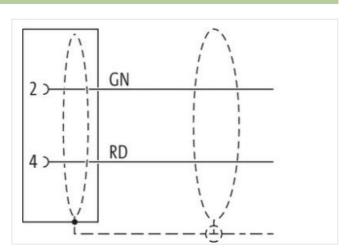
Plastic housings with good resistance against chemicals and oils.

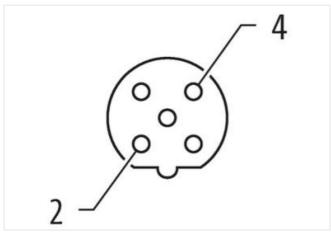
The resistance to aggressive media should be individually tested for your application. Further details on request. Further cable lengths on request.

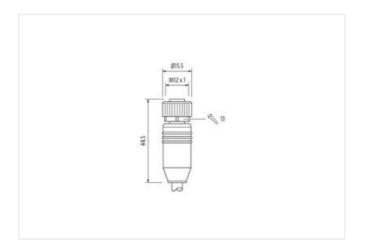
Link to Product

Illustration









Product may differ from Image













Cable length

7,5 m

Side 1



Tightening torque	0,6 Nm
Mounting method	inserted, screwed
Family construction form	M12
Thread	M12 x 1
Coding	В
Material	PUR
Width across flats	SW13
Degree of protection (EN IEC 60529)	IP65, IP66K, IP67
Side 2	
Stripping length (jacket)	20 mm
Commercial data	
ECLASS-6.0	27061801
ECLASS-6.1	27060307
ECLASS-7.0	27060307
ECLASS-8.0	27060307
ECLASS-9.0	27060307
ECLASS-10.1	27060307
ECLASS-11.1	27060307
ECLASS-12.0	27060307
ETIM-5.0	EC001855
customs tariff number	85444290
GTIN	4048879344135
Packaging unit	1
Electrical data Supply	
Operating voltage AC max.	60 V
Operating voltage DC max.	60 V
Operating voltage AC (UL-listed)	30 V
Operating voltage DC (UL-listed)	30 V
Current operating per contact max.	4 A
Installation Connection	
Stripping length (jacket)	20 mm
Mounting set	M12 x 1
Device protection Electrical	
Additional condition protection degree	inserted, screwed
Pollution Degree	3
Rated surge voltage	1,5 kV
Material group (IEC 60664-1)	1
Mechanical data Material data	
Coating locking	Nickeled
Coating of fitting	nickel plated
Locking material	Zinc die-casting
Material screw connection	Zinc die-casting
Mechanical data Mounting data	
Mounting method	inserted, screwed, Shaking protection
Environmental characteristics Climatic	
Operating temperature min.	-25 °C
Operating temperature max.	85 °C
Additional condition temperature range	depending on cable quality
Important installation notes	
Note on strain relief	Protect the connectors by suitable measures from mechanical loads, e.g. by the usage of cable ties.



Note on bending radius

Attention: Observe the permissible bending radii when laying cables, as the IP protection class can be endangered by excessive bending forces.

Current load capacity (standard) to DIN VDE 0298-4 Current load capacity min. wire 4,5 A Electrical resistance line constant wire 72,2 \(\Omega \)/km \(\omega \) 0°C AC withstand voltage (wire - wire) 2 kV \(\omega \) 60 s Electric capacitance 29000 pF/km Power frequency withstand voltage (wire - jacket) 2 kV \(\omega \) 60 s AC withstand voltage (wire - shield) 2 kV \(\omega \) 60 s Min. operating temperature (static) -40 °C Max. operating temperature (fixed) 80 °C Operating temperature min. (dynamic) -20 °C Operating temperature max. (dynamic) 70 °C Flame resistance IEC 60332-2-2 UL 1581 \(\green \) 1100 FT2 UL 1581 \(\green \) 1900 chemical resistance Good, application-related testing Gasoline resistance Good, application-related testing Oil resistance Good, application-related testing DIN EN 60811-404 Bending radius (fixed) 7,5 x Outer diameter Bending radius (dynamic) 12 x Outer diameter	-	endangered by excessive bending forces.
Installation Cable Cable identification 841 Appeal Color violet Type of Certificate cUPus Amount stranding 1 Cable inhelding (type) cooper braid, tinned Cable inhelding (type) cooper braid, tinned Cable inhelding (type) cooper braid, tinned Cable inhelding (coverage) 58 % Banding Fleece, Foil Filler yes wire arrangement red, green Traversing distance (C-track) 5 m @ 25 °C horizontal Cable wingth 70.4 g/m Material jacket PUR Amount strandines jacket 77.1 mm Tolerando outer diameter (specket) 7.7 mm Tolerando outer diameter (specket) 7.7 mm Tolerando outer diameter (specket) 2.5 % Amount wires 2.0 cultural content of single wires Amount wire insulation 86.1 3 Shore A Amount strandines wire insulation 86.1 3 Shore A Amount stranding wire 24 AWG Current load capacity fria mark 72 2 Chan @ 20 °C AC wirelated only only only only only only only only	Conformity	
Cabbe identification Cabbe 841 Jacked FCofor viole Type of Certificate cURus Amount stranding 1 Stranding 2 wires with 2 Filler twisted Cabbe shelding (type) copper braid, finned Cabbe shelding (type) copper braid, finned Cabbe shelding (covarage) 85 % Banding Fleece, Foil Filler yes wire arrangement red, green Traversing distance (C-track) 5 m @ 25 °C) ProfusorItal Cabbic weight 74 dym Metaerial jacket PUR Shore handness jacket 87 ± 3 Shore A Freedom from ingedients (jacket) 7.7 mm Toterance outer diameter (sheleth) ± 5 % Annount wires 2 Outer diameter forterance core insustation ± 5 % Shore handness wire insulation ± 5 % Shore handness wire insulation ± 5 % Shore the forter of single wires 24 AWG Couler diameter (sheart) ± 5 % Shore bandness wire insulation ± 4 4 WG	Product standard	DIN EN 61076-2-101 (M12)
Cable Identification 841 Jacket Color violet Type of Certificate CUPus Annount standing 1 Stranding 2 wires with 2 Filler twisted Cable shielding (coverage) 85 % Bandring Fleec, Foil Filler yes wire arrangement red, green Traversing distance (C-track) 5 m @ 25 °C) Inortzontal Cable weight 70.4 gm Material jacket PUR Shrow hardness jacket 87 ± 3 Shore A Freedom from ingredients (jacket) leas-free, cadmium-free, CFC-free, halogen-free, silicone-free Outer diameter (jacket) 7.7 mm Tolerance outer diameter (jacket) 5 % Amount wires 2 Outer diameter (jacket) 5 % Shore hardness wire insulation 60 ± 3 Shore D Ingredient freeness wire insulation 60 ± 3 Shore D Ingredient freeness wire insulation 60 ± 3 Shore D Ingredient freeness wire insulation 60 ± 3 Shore D Ingredient freeness wire insulation 60 ± 3 Shore D	Installation Cable	
Jacket Color Type of Certificate OLPus OLPus OLPus OLPus OLPus OLPus OLPus OLPus Stranding 2 wires with 2 Filler twisted Cable shielding (type) Cable shielding (type) Cable shielding (coverage) 85 % Banding Fleece, Foil Filler yes wire arrangement red, green Traversing distance (C-track) 5 m @ 25 °C horizontal Cable weight 70.4 gm Material jacket Brue 87 ± 3 Shore A Shore hardness jacket PUR Shore hardness jacket 87 ± 3 Shore A Freedom from ingredientis (jacket) Outer-diameter (jacket) Outer-diameter (jacket) 7.7 mm Tolerance outer diameter (sheath) 2.5 fm Outer diameter insulation Outer diameter sine insulation Food and shore were insulation Duter diameter of single wires Amount strands (wire) 19 Diameter of single wires 2.4 AWG Conductor crosssection (vire) Amount strands (wire) 19 Diameter of single wires 2.4 AWG Conductor crosssection (vire) Amount strands (wire) Diameter of single wires 2.4 AWG Conductor crosssection (vire) All aliental conductor wire Normania voltage AC max. 300 V Current load capacity (sinandard) Current load capacity (sinandard) Current load capacity (with andard) AC withstand voltage (wire - shield) AC withs	·	0.41
Type of Certificate CURsus Amount stranding 1 Stranding 2 wires with 2 Filler twisted Cable shelding (cybe) copper braid, finned Cable shelding (coverage) 55 % Banding Floeco Foil Filler yes wise arrangement red, oren Traversing distance (C-track) 5 m @ 25 °C horizontal Cable weight 70.4 g/m Markerfal jacket PUR Shore Andrioses jacket 67 ± 3 Shore A Freedom from ingredients (jackot) 10 and free, cadmium free, CFC free, halogen free, silicone free Outer-diameter (jacket) 7, mm Tolerance outer diameter (shealth) 4 5 % Annount wires 2 Outer diameter (shealth) 5 % Shore hardness wire insulation 65 ± 3 Shore D Dispresion freeness wire insulation 65 ± 3 Shore D Dispresion freeness wire insulation 65 ± 3 Shore D Ingresion freeness wire insulation 65 ± 3 Shore D Ingresion freeness wire insulation 65 ± 3 Shore D Conductor crossection (wire)		
Amount stranding 1 Stranding 2 wires with 2 Filter twisted Cable shiekding (type) copper braid, tinned Cable shiekding (coverage) 85 % Banding Fleece, Foll Filter yes wice arrangement red, green Traversing distance (C-track) 5 m @ 25 °C horizontal Cable weigh 70, 4 gm Material jacket PUR Shore hardness jacket 87 ± 3 Shore A Freedom from ingredients (jacket) lead-free, cadmium-free, CFC-free, halogen-free, silicone-free Outer-diameter (jacket) 7,7 mm Tolerance outer diameter (rehealth) ± 5 % Amount wires 2 Outer diameter insulation ± 5 % Amount strandes wire insulation 60 ± 3 Shore D Ingredient freeness wire insulation 60 ± 3 Shore D Ingredient freeness wire insulation 60 ± 4 Shore Amount strands (wire) 19 Diameter of single wires 2 4 AWG Conductor crosssection (wire) 24 AWG Conductor crosssection (wire) 24 AWG		
Stranding 2 wires with 2 Filler twisted Cable shelding (type) copper braid, timed Cable shelding (coverage) 85 % Banding Fleece, Foll Filler yes wire arrangement red, green Traversing distance (C-vack) 5 m @ 25 °C horizontal Cable weight 70,4 g/m Material jacket PUR Shore hardness jacket 87 ± 3 Shore A Freadom from ingredients (jacket) 1,7 mm Tolerance outer diameter (jacket) 1,5 % Amount wires 2 Outer diameter (sheath) 2,5 % Shore hardness wire insulation 2,5 mm Outer diameter (sheath) 1,5 % Amount strands (virie) 19 Injuration of single wires 24 AWG Conductor cross-section (wire) 24 AWG Conductor cross-section (wire) 24 AWG Conductor virial conductor wire 300 V Current load capacity (standard) 10 DIN VDE 0298.4 Current load capacity min. wire 4,5 A Electrical resistance in en constant wi		
Cable shielding (type) copper braid, tinned Cable shielding (coverage) 85 % Banding Fleece, Foll Filler yes wire arrangement red, green Traversing distance (C-track) 5 m @ 25 °C horizontal Cable weight 70.4 p/m Material packet PUR Shore hardness jacket 87 ± 3 Shore A Freedom from Ingredients (glacket) lead-free, cadmium-free, CFC-free, halogen-free, silicone-free Outer-diameter (glacket) 2,7 mm Tolerance outer diameter (heath) 2,5 % Amount wires 2 Outer diameter insulation 2,55 mm Outer diameter tolerance core insulation 2,5 % Ingredient femens wire insulation 69 ± 3 Shore D Ingredient femens wire insulation 69 ± 3 Shore D Ingredient femens wire insulation 80 ± 4 AWG Conductor crossection (wire) 19 Diameter of single wires 24 AWG Conductor crossection (wire) 24 AWG Material conductor wire 300 V Current load capacity min. wire		
Cable shielding (coverage) 85 % Banding Fleece, Foil Filler yes wire arrangement red, green Traversing distance (C-track) 5 m @ 25 °C horizontal Cable weigh 70,4 y/m Material jacket PUR Shore hardness jacket 87 ± 3 Shore A Freedom from ingredients (jacket) 7,7 mm Tolerance outer diameter (jacket) 7,7 mm Tolerance outer diameter (sheath) ± 5 % Amount wires 2 Outer diameter tolerance core insulation ± 5 % Shore hardness wire insulation 60 ± 3 Shore D Ingredient freeness wire insulation 60 ± 3 Shore D Ingredient freeness wire insulation 160 ± 3 Shore D Ingredient freeness wire insulation 160 ± 3 Shore D Ingredient freeness wire insulation 160 ± 3 Shore D Ingredient freeness wire insulation 160 ± 3 Shore D Ingredient freeness wire insulation 160 ± 3 Shore D Ingredient freeness wire insulation 180 ± 3 Shore D Ingredient freeness wire insulation 180 ± 3 Shore D		
Fleece, Foil yes y	- · · · ·	
Filler yes wire arrangement red, green Traversing distance (C-track) 5 m @ 25 °C horizontal Cable weigth 70.4 g/m Material jacket PUR Shore hardness jacket 87 ± 3 Shore A Freedom from ingredients (jacket) lead-free, cadmium-free, CFC-free, halogen-free, silicone-free Outer-diameter (jacket) 7,7 mm Toflerance outer diameter (sheath) ± 5 % Armount wires 2 Outer diameter insulation ± 5 % Shore hardness wire insulation ± 5 % Shore hardness wire insulation 60 ± 3 Shore D Ingredient freeness wire insulation lead-free, cadmium-free, CFC-free, halogen-free Amount strands (wire) 19 Diameter of single wires 24 AWG Conductor crosssection (vire) 24 AWG Material conductor wire Stranded copper wire, bare Normal voltage AC max. 300 V Current load capacity (standard) to DIN VDE 298-4 Current load capacity (standard) to DIN VDE 298-4 Electric an pacitance in constant wire 22 EUR @ 60 s		
wire arrangement red, green Traversing distance (C-track) 5 m @ 25 °C horizontal Cable weight 70.4 g/m Material jacket PUR Shore hardness jacket 87 ± 3 Shore A Freedom from ingredients (jacket) 7.7 mm Outer-diameter (jacket) 7.7 mm Tolerance outer diameter (sheath) ± 5 % Amount wires 2 Outer diameter insulation ± 5 % Shore hardness wire insulation 5 5 % Nor hardness wire insulation 5 5 % Manual strands (wire) 19 Diameter of single wires 24 AWG Conductor crosssection (wire) 24 AWG Material conductor wire Stranded copper wire, bare Nominal voltage AC max. 300 V Current load capacity (standard) to DIN VDE 0298-4 Current load capacity min. wire 4.5 A Electrical resistance line constant wire 72.2 Q/km @ 20 °C AC withstand voltage (wire - shield) 2 kV @ 60 s Electrical preparature (fixed) 2 kV @ 60 s Max. operating temperature (fixed) <		
Traversing distance (C-track) 5 m @ 25 °C horizontal Cable weigh 70.4 g/m Material jacket PUR Shore hardness Jacket 87 ± 3 Shore A Freedom from ingredients (jacket) lead-free, cadmium-free, CFC-free, halogen-free, silicone-free Outer-diameter (jacket) 7.7 mm Tollerance outer diameter (sheath) ± 5 % Amount wires 2 Outer diameter insulation 2,55 mm Shore bardness wire insulation 60 ± 3 Shore D Ingredient freeness wire insulation 60 ± 3 Shore D Ingredient freeness wire insulation lead-free, cadmium-free, CFC-free, halogen-free Amount strands (wire) 19 Diameter of slape wires 24 AWG Conductor crosssection (wire) 24 AWG Material conductor wire Stranded copper wire, bare Nominal voltage AC max. 300 V Current load capacity inits wire 4.5 A Electrical resistance line constant wire 7.2 Qikm @ 20 °C AC withstand voltage (wire - shield) 2 kV @ 60 s Electric apacitance 29000 pFi.km Power frequency withstan		·
Cable weight 70,4 g/m Material jacket PUR Shore hardness jacket 87 ± 3 Shore A Freedom from ingredients (jacket) lead-free, cadmium-free, CFC-free, halogen-free, silicone-free Outer-diameter (jacket) 7,7 mm Tolerance outer diameter (sheath) ± 5 % Amount wires 2 Outer diameter insulation 2,55 mm Outer diameter tolerance core insulation ± 5 % Shore hardness wire insulation 60 ± 3 Shore D Ingredient freeness wire insulation 60 ± 3 Shore D Ingredient freeness wire insulation 60 ± 3 Shore D Ingredient freeness wire insulation 60 ± 3 Shore D Ingredient freeness wire insulation 60 ± 3 Shore D Ingredient freeness wire insulation 60 ± 3 Shore D Ingredient freeness wire insulation 60 ± 4 SWG Amount strands (wire) 19 Diameter of single wires 24 AWG Conductor crosssection (wire) 24 AWG Conductor crosssection (wire) 24 AWG Coursel load capacity standard to DIN VDE 0298-4 Current load capacity min. wire		
Material jacket PUR Shore hardness jacket 87 ± 3 Shore A Freedom from ingradients (jacket) lead-free, cadmium-free, CFC-free, halogen-free, silicone-free Outer-diameter (jacket) 7,7 mm Tolerance outer diameter (sheath) ± 5 % Amount wires 2 Outer diameter insulation ± 5 % Shore hardness wire insulation ± 5 % Shore hardness wire insulation 60 ± 3 Shore D Ingredient freeness wire insulation 60 ± 3 Shore D Ingredient freeness wire insulation 19 Diameter of single wires 24 AWG Conductor crosssection (wire) 24 AWG Material conductor wire Stranded copper wire, bare Nominal voltage AC max. 300 V Current load capacity (standard) to DIN VDE 0298-4 Current load capacity min. wire 4,5 A Electrical resistance line constant wire 72 £ 0 km @ 20 °C AC withstand voltage (wire - wire) 2 kV @ 60 s Electrical resistance 2000 pF/km Power frequency withstand voltage (wire - shield) 2 kV @ 60 s Min. operating temperatu	· ' '	·
Shore hardness jacket 87 ± 3 Shore A Freedom from ingredients (jacket) lead-free, cadmium-free, CFC-free, halogen-free, silicone-free Outer-diameter (jacket) 7,7 mm Tolerance outer diameter (sheath) ± 5 % Amount wires 2 Outer diameter insulation 2,55 mm Outer diameter tolerance core insulation ± 5 % Shore hardness wire insulation 60 ± 3 Shore D Ingredient freeness wire insulation 60 ± 3 Shore D Ingredient freeness wire insulation 60 ± 3 Shore D Ingredient freeness wire insulation 60 ± 3 Shore D Ingredient freeness wire insulation 60 ± 3 Shore D Ingredient freeness wire insulation 60 ± 3 Shore D Ingredient freeness wire insulation 60 ± 3 Shore D Ingredient freeness wire insulation 60 ± 3 Shore D Ingredient freeness wire insulation 60 ± 3 Shore D Ingredient freeness wire insulation 19 Ingredient freeness wire insulation 60 ± 3 Shore D Ingredient freeness wire insulation 60 ± 3 Shore D Ingredient freeness wire insulation 10 Turn for Store A		-
Freedom from ingredients (jacket) lead-free, cadmium-free, CFC-free, halogen-free, silicone-free Outer-diameter (jacket) 7,7 mm Tolerance outer diameter (sheath) ± 5 % Amount wires 2 Outer diameter insulation 2,55 mm Outer diameter tolerance core insulation ± 5 % Shore hardness wire insulation 60 ± 3 Shore D Ingredient freeness wire insulation lead-free, cadmium-free, CFC-free, halogen-free Amount strands (wire) 19 Diameter of single wires 24 AWG Conductor crosssection (wire) 24 AWG Material conductor wire Stranded copper wire, bare Nominal voltage AC max. 300 V Current load capacity (standard) to DIN VDE 0298-4 Current load capacity (standard) to DIN VDE 0298-4 Current load capacity (wire - wire) 2 kV @ 60 s Electrical resistance line constant wire 72,2 Ω/km @ 20 °C AC withstand voltage (wire - wire) 2 kV @ 60 s Electric capacitance 29000 pF/km Power frequency withstand voltage (wire - shield) 2 kV @ 60 s AC withstand voltage (wire - shield) <	•	
Outer-diameter (jacket) 7,7 mm Tolerane outer diameter (sheath) ± 5 % Amount wires 2 Outer diameter insulation ± 5 % Shore bardness were insulation ± 5 % Shore hardness were insulation 60 ± 3 Shore D Ingredient freeness wire insulation lead-free, cadmium-free, CFC-free, halogen-free Amount strands (wire) 19 Diameter of single wires 24 AWG Conductor crosssection (wire) 24 AWG Material conductor wire Stranded copper wire, bare Nominal voltage AC max. 300 V Current load capacity (standard) to DIN VDE 0298-4 Current load capacity min. wire 4,5 A Electrical resistance line constant wire 72,2 Ω/km @ 20 °C AC withstand voltage (wire - wire) 2 kV @ 60 s Electric apacitance 29000 pF/km Power frequency withstand voltage (wire - shield) 2 kV @ 60 s Max. operating temperature (static) -40 °C Max. operating temperature (min. (dynamic) -20 °C Operating temperature min. (dynamic) -0 °C Operating temperature min	•	
Tolerance outer diameter (sheath) ± 5 % Amount wires 2 Outer diameter insulation 2,55 mm Outer diameter tolerance core insulation 5 % Shore hardness wire insulation 60 ± 3 Shore D Ingredient freeness wire insulation 19 Diameter of single wires 19 Diameter of single wires 24 AWG Conductor crosssection (wire) 19 Diameter of single wires 24 AWG Material conductor wire Stranded copper wire, bare Nominal voltage AC max. 300 V Current load capacity (standard) 10 DIN VDE 0298-4 Current load capacity (standard) 10 DIN VDE 0298-4 Current load capacity (wire - wire) 2 kV Ø 66 s Electrical resistance line constant wire 72,2 Ω/km Ø 20 °C AC withstand voltage (wire - wire) 2 kV Ø 66 s Min. operating temperature (fixed) 80 °C Operating temperature (fixed) 80 °C Operating temperature (fixed) 80 °C Operating temperature min. (dynamic) 70 °C Flame resistance 1EC 60332-2-2 UL 1581 § 1100 FT2 UL 1581 § 1090 chemical resistance Good, application-related testing Gasciline resistance Good, application-related testing IDIN EN 60811-404 Bending radius (fixed) 7,5 x Outer diameter Bending radius (fixed) 12 x Outer diameter		-
Amount wires 2 Outer diameter insulation 2,55 mm Outer diameter tolerance core insulation ± 5 % Shore hardness wire insulation 60 ± 3 Shore D Ingredient freeness wire insulation lead-free, cadmium-free, CFC-free, halogen-free Amount strands (wire) 19 Diameter of single wires 24 AWG Conductor crossection (wire) 24 AWG Material conductor wire Stranded copper wire, bare Nominal voltage AC max. 300 V Current load capacity (standard) to DIN VDE 0298-4 Current load capacity (min, wire 4,5 A Electrical resistance line constant wire 72,2 Ω/km @ 20 °C AC withstand voltage (wire - wire) 2 kV @ 60 s Electric capacitance 29000 pF/km Power frequency withstand voltage (wire - shield) 2 kV @ 60 s AC withstand voltage (wire - shield) 2 kV @ 60 s Min. operating temperature (static) -40 °C Max. operating temperature (fixed) 80 °C Operating temperature (min. (dynamic) 70 °C Coperating temperature max. (dynamic) 70 °C		·
Outer diameter insulation 2,55 mm Outer diameter tolerance core insulation ± 5 % Shore hardness wire insulation 60 ± 3 Shore D Ingredient freeness wire insulation lead-free, cadmium-free, CFC-free, halogen-free Amount strands (wire) 19 Diameter of single wires 24 AWG Conductor crosssection (wire) 24 AWG Material conductor wire Stranded copper wire, bare Nominal voltage AC max. 300 V Current load capacity (standard) to DIN VDE 0298-4 Current load capacity (standard) to DIN VDE 0298-4 Current load capacity min. wire 4,5 A Electrical resistance line constant wire 72,2 \(\Omega: \text{Dr.Mr.@ 20 °C}\) AC withstand voltage (wire - wire) 2 kV @ 60 s Electric capacitance 29000 pF/km Power frequency withstand voltage (wire - shield) 2 kV @ 60 s AC withstand voltage (wire - shield) 2 kV @ 60 s Min. operating temperature (static) 40 °C Max. operating temperature (static) 40 °C Max. operating temperature (static) 70 °C Flame resistance IEC 60		
Outer diameter tolerance core insulation ± 5 % Shore hardness wire insulation 60 ± 3 Shore D Ingredient freeness wire insulation lead-free, cadmium-free, CFC-free, halogen-free Amount strands (wire) 19 Diameter of single wires 24 AWG Conductor crosssection (wire) 24 AWG Material conductor wire Stranded copper wire, bare Nominal voltage AC max. 300 V Current load capacity (standard) to DIN VDE 0298-4 Current load capacity min. wire 4,5 A Electrical resistance line constant wire 72,2 Ω/km @ 20 °C AC withstand voltage (wire - wire) 2 kV @ 60 s Electric capacitance 29000 pF/km Power frequency withstand voltage (wire - shield) 2 kV @ 60 s AC withstand voltage (wire - shield) 2 kV @ 60 s Min. operating temperature (fixed) 0 °C Operating temperature (fixed) 0 °C Operating temperature min. (dynamic) 20 °C Operating temperature max. (dynamic) 70 °C Flame resistance IEC 60332-2-2 UL 1581 § 1100 FT2 UL 1581 § 1090 chemical resistance Goo		
Shore hardness wire insulation 60 ± 3 Shore D Ingredient freeness wire insulation lead-free, cadmium-free, CFC-free, halogen-free Amount strands (wire) 19 Diameter of single wires 24 AWG Conductor crosssection (wire) 24 AWG Material conductor wire Stranded copper wire, bare Nominal voltage AC max. 300 V Current load capacity (standard) to DIN VDE 0298-4 Current load capacity min. wire 4,5 A Electrical resistance line constant wire 72,2 Ω/km @ 20 °C AC withstand voltage (wire - wire) 2 kV @ 60 s Electric capacitance 29000 pF/km Power frequency withstand voltage (wire - shield) 2 kV @ 60 s Min. operating temperature (static) -40 °C Max. operating temperature (fixed) 80 °C Operating temperature (min. (dynamic) -20 °C Operating temperature max. (dynamic) 70 °C Flame resistance IEC 60332-2-2 UL 1581 § 1100 FT2 UL 1581 § 109 chemical resistance Good, application-related testing Gasoline resistance Good, application-related testing Gasoline resistanc		
Ingredient freeness wire insulation lead-free, cadmium-free, CFC-free, halogen-free Amount strands (wire) 19 Diameter of single wires 24 AWG Conductor crosssection (wire) 24 AWG Material conductor wire Stranded copper wire, bare Nominal voltage AC max. 300 V Current load capacity (standard) to DIN VDE 0298-4 Current load capacity (standard) to DIN VDE 0298-4 Current load capacity min. wire 4,5 A Electrical resistance line constant wire 72,2 Ω/km @ 20 °C AC withstand voltage (wire - wire) 2 kV @ 60 s Electric capacitance 29000 pF/km Power frequency withstand voltage (wire - jacket) 2 kV @ 60 s Min. operating temperature (static) -40 °C Max. operating temperature (fixed) 80 °C Operating temperature (fixed) 80 °C Operating temperature (fixed) 80 °C Operating temperature max. (dynamic) 70 °C Flame resistance Ec 60332-2-2 UL 1581 § 1100 FT2 UL 1581 § 1090 chemical resistance Good, application-related testing Gasoline resistance Good, application-related testing Gasoline resistance Good, application-related testing Bending radius (fixed) 7,5 x Outer diameter Bending radius (dynamic) 12 x Outer diameter		
Amount strands (wire) Diameter of single wires 24 AWG Conductor crosssection (wire) 24 AWG Material conductor wire Stranded copper wire, bare Nominal voltage AC max. 300 V Current load capacity (standard) Current load capacity min. wire 4,5 A Electrical resistance line constant wire 72,2 \(\Omega \text{low} \mathbb{\end{array}} \end{a		
Diameter of single wires 24 AWG Conductor crosssection (wire) 24 AWG Material conductor wire Stranded copper wire, bare Nominal voltage AC max. 300 V Current load capacity (standard) to DIN VDE 0298-4 Current load capacity min. wire 4.5 A Electrical resistance line constant wire 72,2 \(\Omega \text{LVW} \) \(\Omega \text{0} \) Electric capacitance 29000 pF/km Power frequency withstand voltage (wire - 24 kV \(\Omega \text{0} \text{0} \text{0} \text{5} \text{8} \) AC withstand voltage (wire - shield) 2 kV \(\Omega \text{0} \text{0} \text{5} \text{8} \text{5} \text{8} \text{9} \text{80 s} \text{900 s} \text{10 perating temperature (static)} 40 \(\Cdot \text{C} \text{10 perating temperature min. (dynamic)} \) AD operating temperature min. (dynamic) 70 \(\Cdot \text{C} \text{11 tise 1 \text{8} \text{1100 FT2 UL 1581 \text{8} 1090} \text{100 FT3 UL 1581 \text{8} 1090} \text{100 EN 6011-404} \text{80 ending radius (fixed)} 7,5 x Outer diameter Ending radius (dynamic) 12 x Outer diameter		
Conductor crosssection (wire) At a WG Material conductor wire Stranded copper wire, bare Nominal voltage AC max. 300 V Current load capacity (standard) to DIN VDE 0298-4 Current load capacity min. wire 4,5 A Electrical resistance line constant wire 72,2 Ω/km @ 20 °C AC withstand voltage (wire - wire) 2 kV @ 60 s Electric capacitance 29000 pF/km Power frequency withstand voltage (wire - shield) 2 kV @ 60 s AC withstand voltage (wire - shield) 2 kV @ 60 s AC withstand voltage (wire - shield) 2 kV @ 60 s Min. operating temperature (static) 40 °C Max. operating temperature (fixed) 80 °C Operating temperature min. (dynamic) -20 °C Operating temperature max. (dynamic) 70 °C Flame resistance EC 60332-2-2 UL 1581 § 1100 FT2 UL 1581 § 1090 chemical resistance Good, application-related testing Gasoline resistance Good, application-related testing Oil resistance Good, application-related testing Oil resistance Bending radius (fixed) 7,5 x Outer diameter Bending radius (dynamic) 12 x Outer diameter	. , ,	
Material conductor wire Nominal voltage AC max. 300 V Current load capacity (standard) Current load capacity (standard) Current load capacity min. wire 4,5 A Electrical resistance line constant wire 72,2 Ω/km @ 20 °C AC withstand voltage (wire - wire) 2 kV @ 60 s Electric capacitance 29000 pF/km Power frequency withstand voltage (wire - 2 kV @ 60 s Electric capacitance 2 kV @ 60 s AC withstand voltage (wire - shield) 2 kV @ 60 s Min. operating temperature (static) 40 °C Max. operating temperature (fixed) 80 °C Operating temperature min. (dynamic) -20 °C Operating temperature max. (dynamic) 70 °C Flame resistance IEC 60332-2-2 UL 1581 § 1100 FT2 UL 1581 § 1090 chemical resistance Good, application-related testing Gasoline resistance Good, application-related testing Oil resistance Good, application-related testing DIN EN 60811-404 Bending radius (fixed) 7,5 x Outer diameter		= = = = = = = = = = = = = = = = = = = =
Nominal voltage AC max. 300 V Current load capacity (standard) to DIN VDE 0298-4 Current load capacity min. wire 4,5 A Electrical resistance line constant wire 72,2 \(\Omega \text{Lw} \mathbb{\text{@ 60 s}} \) Electric capacitance 29000 pF/km Power frequency withstand voltage (wire - shield) AC withstand voltage (wire - shield) AC withstand voltage (wire - shield) 2 kV \(\omega \text{60 s} \) AC withstand voltage (wire - shield) 2 kV \(\omega \text{60 s} \) Min. operating temperature (static) 40 \(^\text{C} \) Max. operating temperature (fixed) 80 \(^\text{C} \) Operating temperature min. (dynamic) 20 \(^\text{C} \) Operating temperature max. (dynamic) 70 \(^\text{C} \) Flame resistance IEC 60332-2-2 UL 1581 \(\green \) 1100 FT2 UL 1581 \(\green \) 1090 chemical resistance Good, application-related testing Gasoline resistance Good, application-related testing Oil resistance Good, application-related testing DIN EN 60811-404 Bending radius (fixed) 7,5 x Outer diameter	. , ,	
Current load capacity (standard) to DIN VDE 0298-4 Current load capacity min. wire 4,5 A Electrical resistance line constant wire 72,2 \(\Omega \text{LMm} \) \(\omega \text{0} \) \(\omega \text{0} \) AC withstand voltage (wire - wire) 2 kV \(\omega \text{0} \text{0} \text{0} \) Electric capacitance 29000 pF/km Power frequency withstand voltage (wire - jacket) 2 kV \(\omega \text{0} \tex	Material conductor wire	Stranded copper wire, bare
Current load capacity min. wire 4,5 A Electrical resistance line constant wire 72,2 Ω/km @ 20 °C AC withstand voltage (wire - wire) 2 kV @ 60 s Electric capacitance 29000 pF/km Power frequency withstand voltage (wire - jacket) 2 kV @ 60 s AC withstand voltage (wire - shield) 2 kV @ 60 s AC withstand voltage (wire - shield) 2 kV @ 60 s Min. operating temperature (static) -40 °C Max. operating temperature (fixed) 80 °C Operating temperature min. (dynamic) -20 °C Operating temperature max. (dynamic) 70 °C Flame resistance IEC 60332-2-2 UL 1581 § 1100 FT2 UL 1581 § 1090 chemical resistance Good, application-related testing Gasoline resistance Good, application-related testing Oil resistance Good, application-related testing DIN EN 60811-404 Bending radius (fixed) 7,5 x Outer diameter Bending radius (dynamic) 12 x Outer diameter	Nominal voltage AC max.	
Electrical resistance line constant wire 72,2 Ω/km @ 20 °C AC withstand voltage (wire - wire) 2 kV @ 60 s Electric capacitance 29000 pF/km Power frequency withstand voltage (wire - jacket) 2 kV @ 60 s AC withstand voltage (wire - shield) 2 kV @ 60 s AC withstand voltage (wire - shield) 2 kV @ 60 s Min. operating temperature (static) -40 °C Max. operating temperature (fixed) 80 °C Operating temperature min. (dynamic) -20 °C Operating temperature max. (dynamic) 70 °C Flame resistance IEC 60332-2-2 UL 1581 § 1100 FT2 UL 1581 § 1090 chemical resistance Good, application-related testing Gasoline resistance Good, application-related testing Oil resistance Good, application-related testing DIN EN 60811-404 Bending radius (fixed) 7,5 x Outer diameter		
AC withstand voltage (wire - wire) 2 kV @ 60 s Electric capacitance 29000 pF/km Power frequency withstand voltage (wire - jacket) 2 kV @ 60 s AC withstand voltage (wire - shield) 2 kV @ 60 s Min. operating temperature (static) -40 °C Max. operating temperature (fixed) 80 °C Operating temperature min. (dynamic) -20 °C Operating temperature max. (dynamic) 70 °C Flame resistance IEC 60332-2-2 UL 1581 § 1100 FT2 UL 1581 § 1090 chemical resistance Good, application-related testing Gasoline resistance Good, application-related testing Oil resistance Good, application-related testing DIN EN 60811-404 Bending radius (fixed) 7,5 x Outer diameter Bending radius (dynamic) 12 x Outer diameter	Current load capacity min. wire	4,5 A
Electric capacitance 29000 pF/km Power frequency withstand voltage (wire - jacket) 2 kV @ 60 s AC withstand voltage (wire - shield) 2 kV @ 60 s Min. operating temperature (static) -40 °C Max. operating temperature (fixed) 80 °C Operating temperature min. (dynamic) -20 °C Operating temperature max. (dynamic) 70 °C Flame resistance IEC 60332-2-2 UL 1581 § 1100 FT2 UL 1581 § 1090 chemical resistance Good, application-related testing Gasoline resistance Good, application-related testing Oil resistance Good, application-related testing DIN EN 60811-404 Bending radius (fixed) 7,5 x Outer diameter Bending radius (dynamic) 12 x Outer diameter	Electrical resistance line constant wire	72,2 Ω/km @ 20 °C
Power frequency withstand voltage (wire - jacket) AC withstand voltage (wire - shield) Ac withstand voltage (with a shield) Ac withstand voltage (wire - shield) Ac withstand voltage (wire withstand) Ac with	AC withstand voltage (wire - wire)	2 kV @ 60 s
jacket) AC withstand voltage (wire - shield) AC withstand voltage (wire shield)	Electric capacitance	29000 pF/km
Min. operating temperature (static) Max. operating temperature (fixed) Operating temperature min. (dynamic) Operating temperature max. (dynamic) Operating temperature max. (dynamic) To °C Flame resistance IEC 60332-2-2 UL 1581 § 1100 FT2 UL 1581 § 1090 Chemical resistance Good, application-related testing Gasoline resistance Good, application-related testing Oil resistance Good, application-related testing DIN EN 60811-404 Bending radius (fixed) 7,5 x Outer diameter Bending radius (dynamic) 12 x Outer diameter	Power frequency withstand voltage (wire - jacket)	2 kV @ 60 s
Max. operating temperature (fixed) Operating temperature min. (dynamic) Operating temperature max. (dynamic) Operating temperature max. (dynamic) Operating temperature max. (dynamic) To °C Flame resistance IEC 60332-2-2 UL 1581 § 1100 FT2 UL 1581 § 1090 chemical resistance Good, application-related testing Gasoline resistance Good, application-related testing Oil resistance Good, application-related testing DIN EN 60811-404 Bending radius (fixed) 7,5 x Outer diameter Bending radius (dynamic) 12 x Outer diameter	AC withstand voltage (wire - shield)	2 kV @ 60 s
Operating temperature min. (dynamic) Operating temperature max. (dynamic) 70 °C Flame resistance IEC 60332-2-2 UL 1581 § 1100 FT2 UL 1581 § 1090 chemical resistance Good, application-related testing Gasoline resistance Good, application-related testing Oil resistance Good, application-related testing DIN EN 60811-404 Bending radius (fixed) 7,5 x Outer diameter Bending radius (dynamic) 12 x Outer diameter	Min. operating temperature (static)	-40 °C
Operating temperature max. (dynamic) 70 °C Flame resistance IEC 60332-2-2 UL 1581 § 1100 FT2 UL 1581 § 1090 chemical resistance Good, application-related testing Gasoline resistance Good, application-related testing Oil resistance Good, application-related testing DIN EN 60811-404 Bending radius (fixed) 7,5 x Outer diameter Bending radius (dynamic) 12 x Outer diameter	Max. operating temperature (fixed)	80 °C
Flame resistance IEC 60332-2-2 UL 1581 § 1100 FT2 UL 1581 § 1090 chemical resistance Good, application-related testing Gasoline resistance Good, application-related testing Oil resistance Good, application-related testing DIN EN 60811-404 Bending radius (fixed) 7,5 x Outer diameter Bending radius (dynamic) 12 x Outer diameter	Operating temperature min. (dynamic)	-20 °C
chemical resistance Good, application-related testing Gasoline resistance Good, application-related testing Oil resistance Good, application-related testing Oil resistance Good, application-related testing DIN EN 60811-404 Bending radius (fixed) 7,5 x Outer diameter Bending radius (dynamic) 12 x Outer diameter	Operating temperature max. (dynamic)	70 °C
Gasoline resistance Good, application-related testing Oil resistance Good, application-related testing DIN EN 60811-404 Bending radius (fixed) 7,5 x Outer diameter Bending radius (dynamic) 12 x Outer diameter	Flame resistance	IEC 60332-2-2 UL 1581 § 1100 FT2 UL 1581 § 1090
Oil resistance Good, application-related testing DIN EN 60811-404 Bending radius (fixed) 7,5 x Outer diameter Bending radius (dynamic) 12 x Outer diameter	chemical resistance	Good, application-related testing
Bending radius (fixed) 7,5 x Outer diameter Bending radius (dynamic) 12 x Outer diameter	Gasoline resistance	Good, application-related testing
Bending radius (dynamic) 12 x Outer diameter	Oil resistance	Good, application-related testing DIN EN 60811-404
	Bending radius (fixed)	7,5 x Outer diameter
Travel speed (C-track) 5 Mio. @ 25 °C	Bending radius (dynamic)	12 x Outer diameter
	Travel speed (C-track)	5 Mio. @ 25 °C