

M12 female recept. B-cod. rear

PUR 1x2xAWG24 shielded vt UL/CSA+drag ch. 2m

Flange female M12, 2-pole B-coded shielded


Rear mounting

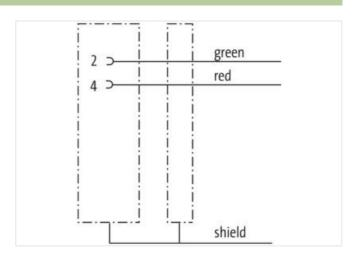
Further cable lengths on request.

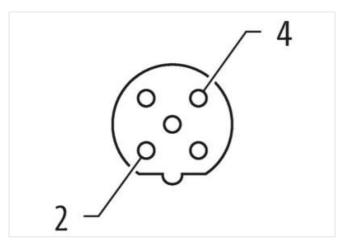
The resistance to aggressive media should be individually tested for your application. Further details on request.

Link to Product

Illustration







Product may differ from Image



Cable length 2 m

Side 1

0,6 Nm Tightening torque



stay connected

d plated 2 2 x 1 sper alloy ss 7 mm d plated 779221 779220 40103 40103 40103 40103 40103 40103 40103 801
2 x 1 oper alloy ss 7 mm d plated 779221 779220 40103 4010
oper alloy ss 7 mm d plated 779221 779220 40103 401
77 mm d plated 779221 779220 40103 40103 40103 40103 40103 40103 40103 40103 40103 601855 44290 8879518338
77 mm d plated 779221 779220 40103 40103 40103 40103 40103 40103 40103 40103 40103 601855 44290 8879518338
77 mm diplated 79221 79220 40103 40103 40103 40103 40103 40103 40103 40103 40103 40103 601855 44290 8879518338
mm d plated 779221 779220 40103 40103 40103 40103 40103 40103 40103 40103 601855 44290 8879518338
mm d plated 779221 779220 40103 40103 40103 40103 40103 40103 40103 40103 601855 44290 8879518338
d plated 79221 79220 40103 40103 40103 40103 40103 001855 44290 8879518338
d plated 79221 79220 40103 40103 40103 40103 40103 001855 44290 8879518338
779221 779220 40103 40103 40103 40103 40103 001855 44290 8879518338
779221 779220 40103 40103 40103 40103 40103 001855 44290 8879518338
779220 40103 40103 40103 40103 40103 001855 44290 8879518338
779220 40103 40103 40103 40103 40103 001855 44290 8879518338
40103 40103 40103 40103 40103 001855 44290 8879518338
40103 40103 40103 40103 40103 001855 44290 8879518338
40103 40103 40103 40103 001855 44290 8879518338
40103 40103 40103 001855 44290 8879518338
40103 40103 001855 44290 8879518338
40103 001855 44290 8879518338 V
001855 44290 8879518338 V
44290 8879518338 V
8879518338 V
V V
V
V
V
mm
6 x 1.5
19
, 6P
erted, screwed
kV
sel plated
rel plated
M
SS
ss
raubgewinde
k K



stay connected

Approvals Ut. 50E yes Installation Cable Cable identification Saled identification Saled identification Saled identification Saled identification Sized Color Volet Type of Certificate Called identification Sized Color Sized Color Sized Saled Sa	Operating temperature min.	-25 °C
Name	Operating temperature max.	85 °C
Usable U	Additional condition temperature range	depending on cable quality
Installation Cable Cable identification 841 Jacket Cofor Volet Type of Certificate CiPus Amount stranding 1 Stranding 2 wises with 2 Filler twisted Cable shelding (type) Copper braid, tinned Cable shelding (coverage) 85 % Standing Filler Wes Stranding Filler Wes Stranding Filler Wes Stranding Filler Wes Stranding Filler Wes Filler	Approvals	
Installation Cable Self and inflication 8 H Jackels Color volet Type of Certificate culPlus Ancount stranding 1 (Pure of Certificate) Cable shielding (type) coppor braid, Inned Cable shielding (type) 5 Mile (g. 85 °C) Cable shielding (type) 70 °G Cable dinability 74 °G °G Cable dinability 15 °S Shore bardiness (type) 15 °S Annount wine 25 °C Culer diameter (braidents (place) 25 °C Culer d	UL 50E	ves
Cable identification 841 Jackel Color violet Type of Certificate cURus Amount stranding 1 Stranding 2 wires with 2 Filler twisted Cable shielding (coverage) 85 % Bandring Filece, Foil Filler yes wire arrangement red, green No. O bending cycles (C-track) 5 Mo, @ 25 °C Cable weight 70.4 g/m Material jacket PUR Shore bardness jacket 87 ± 3 Shore A Freadom from ingredients (jacket) 18 Lead-free, cadminum-free, CFC-free, halogen-free, Bilicone-free Curber diameter (jacket) 7.7 mm Tolerance outer diameter (jacket) ± 5 % Amount wires 2 Quiter diameter (jacket) ± 5 % Amount arrands (wire) 19 5 % Shore hardness wire insulation ± 5 % Amount arrands (wire) 19 0 Diameter of single wires 24 AWG Consultor crosssection (wire) 24 AWG Consultor orosssection (wire) 24 AWG <t< td=""><td>Installation Cable</td><td>,··</td></t<>	Installation Cable	,··
Jacket Color Type of Cerificate URus URus URus URus URus URus URus URus URus Stranding 2 wires with 2 Filler twisted Cable shieding (yope) Coppor braid, tinned Cable shieding (yoverage) 85 % Banding Fileoce, Foll Filler yes wire arrangement red, green No. of bending cycles (C-track) 5 Mo. @ 25 °C Cable weight 70 4 gim Material jacket PUR Shore hardness jacket 87 ± 3 Shore A Freedom from ingredients (jacket) 7,7 mm Tolerance outer diameter (sheath) 7,7 mm Tolerance outer diameter (sheath) 2,55 mm Quiter diameter tolerance core insulation (ingredient freeness wire insulation (ingredient freeness wire insulation (ingredient freeness wire insulation (ingredient coressection (wire) 24 AWG Conductor crosssection (wire) 24 AWG Corrent load capacity (standard) Current load capacity min. wire 4.5 X Electrical resistance line constant wire 4.4 X @ 60 s Electrical resistance in generature (fixed) AC withstand voltage power (wire - wited) AC withstand voltage pow	·	044
Type of Certificate cURus Amount stranding 1 Stranding 2 wires with 2 Filler twisted Cabbe shielding (type) coppor braid, finned Cabbe shielding (coverage) 85 % Bandring Filler yes Bandring Filler yes Wire arrangement red, orean No. of bending cycles (C-track) 5 Mio. @ 25 °C Gable weight 70,4 gm Material jacket PUR Shore hardness jacket 87 ± 3 Shore A Freedom from ingredients (jacket) 12 5 % Shore hardness yield in isualistion Culter diameter (jacket) 2,5 mm Culter diameter (jacket) 3,5 mm Culter diameter (jacket) 4,5 mm Shore hardness wire insulation 2,55 mm Culter diameter (jacket) 8,7 mm Shore hardness wire insulation 3,5 mm Culter diameter (jacket) 4,5 mm Shore hardness wire insulation 3,5 mm Sh		· ·
Amount stranding 1 Stranding 2 wires with 2 Filler twisted Cable shielding (type) copper braid, tinned Cable shielding (coverage) 85 % Banding Fleece, Foil Filler yes wire arrangement red, green No. of bending cycles (C-track) 5 Mio. @ 25 °C Gable weigth 70.4 g/m Material packet PUR Shore hardness jackel 87 ± 3 Shore A Freedom from ingredients (jacket) lead-free, cadmium-free, CFC-free, halogen-free, silicone-free Outer-diameter (jacket) 7,7 mm Tolerance outer diameter (sheath) 1 5 % Amount wires 2 Outer diameter insulation 2,55 mm User diameter insulation 60 ± 3 Shore D Ingredient freeness wire insulation 60 ± 3 Shore D Ingredient freeness wire insulation 1 9 4 AWG Conductor crosssection (wire) 19 Diameter of single wires 2 4 AWG Conductor crosssection (wire) 2 4 AWG Material conductor wire Stranded copper wire, bare <		
Stranding 2 wires with 2 Filler twisted Cable shielding (type) copper braid, tinned Cable shielding (coverage) 85 % Banding Fleece, Foll Filler yes wire arrangement red, green		
Cable shielding (coverage) copper braid, finned Cable shielding (coverage) 85 % Banding Fleece, Foll Filler yes wire arrangement red, green No. Or bending cycles (C-track) 5 Mio. @ 25 °C Cable weight 70.4 g/m Material jackot PUR Shore hardness jacket 87 ± 3 Shore A Freedom from Ingredients (jacket) lead free, cadmium-free, CFC-free, halogen-free, silicone-free Outer-diameter (jacket) 7,7 mm Tolerance outer diameter (sheath) ± 5 % Amount wires 2 Outer diameter tolerance core insulation ± 5 % Annount wires 2 Outer diameter tolerance core insulation ± 5 % Shore bardness wire insulation 60 ± 3 Shore D Outer diameter of single wires 60 ± 3 Way Conductor crossession (wire) 19 Diameter of single wires 24 AWG Material conductor wire 5 tranded copper wire, bare Traversing distance (C-track) 5 m @ 25 °C (Inorizonital Current load capacity min. wire		
Cable shielding (coverage) 85 % Banding Floece, Foll Filler yes wire arrangement red, green No. of bending cycles (C-track) 5 Mio. @ 25 °C Cable weight 70.4 g/m Material jacket PUR Shore hardness jacket Freedom from ingredients (jacket) Freedom from ingredients (jacket) lead-free, cadmium-free, CFC-free, halogen-free, silicone-free Outer-diameter (jacket) 7,7 mm Tolerance outer dameter (sheath) ± 5 % Amount wires 2 Outer diameter tolerance core insulation ± 5 % Shore hardness wire insulation 60 ± 3 Shore D Ingredient freeness wire insulation 60 ± 3 Shore D Ingredient freeness wire insulation lead-free, cadmium-free, CFC-free, halogen-free Amount strands (wire) 19 Diameter of single wires 24 AWG Conductor crosssection (wire) 24 AWG Conductor crosssection (wire) 24 AWG Current load capacity min. wire 5 Irange 25 °C horizontal Current load capacity min. wire 4.5 A		
Fleece, Foil yes		· · · · · · · · · · · · · · · · · · ·
Filler yes red, green		
wire arrangement red, green No. of bending cycles (C-track) 5 Mio. @ 25 °C Cable weight 70.4 g/m Material jacket PUR Shore hardness jacket 87 ± 3 Shore A Freedom from ingredients (jacket) 87 ± 3 Shore A Freedom from ingredients (jacket) 7,7 mm Tolerance outer diameter (sheath) ± 5 % Amount wires 2 Outer diameter insulation ± 5 % Shore hardness wire insulation 60 ± 3 Shore D Ingredient reenass wire insulation 60 ± 3 Shore D Ingredient reenass wire insulation 60 ± 4 Shore D Ingredient reenass wire insulation 60 ± 4 Shore D Ingredient reenass wire insulation 19 Diameter of single wires 24 AWG Conductor crosssection (wire) 24 AWG Material conductor wire Stranded copper wire, bare Traversing distance (C-track) 5 m @ 25 °C horizontal Current load capacity (standard) 10 Din Note 2094 Current load capacity wink, wire 4,5 A Electrical resistance [hower) 29 (Wire @ 0 °C		· · · · · · · · · · · · · · · · · · ·
No. of bending cycles (C-track) 5 Mio. @ 25 °C Cable weight 70,4 g/m Material jacket Shore hardness jacket 87 ± 3 Shore A Freedom from ingredients (jacket) Lead-free, cadmium-free, CFC-free, halogen-free, silicone-free Outer-diameter (jacket) 7,7 mm Tolerance outer diameter (sheath) ± 5 % Amount wires 2 Outer diameter insulation 2,55 mm Outer diameter insulation 5 % Shore hardness wire insulation 60 ± 2 Shore D Ingredient freeness wire insulation Ingredient freeness wire insulation 80 ± 2 Shore D Ingredient freeness wire insulation Ingredient reeness wire insulation 10 ± 4 M/G Shore hardness wire insulation 10 ± 4 AWG Conductor crosssection (wire) 24 AWG Conductor crosssection (wire) 24 AWG Conductor crosssection (wire) 24 AWG Conductor wire Stranded copper wire, baree Traversing distance (C-track) 5 m @ 25 °C horizontal Current load capacity (standard) 10 DIN VDE 0298-4 Curren		· · · · · · · · · · · · · · · · · · ·
Cable weight 70,4 g/m Material jacket PUR Shore hardness jacket 87 ± 3 Shore A Freedom from ingredients (jacket) lead-free, cadmium-free, CFC-free, halogen-free, silicone-free Outer-diameter (jacket) 7,7 mm Tolerance outer diameter (sheath) ± 5 % Amount wires 2 Outer diameter tolerance core insulation ± 5 % Abroe hardness wire insulation ± 5 % Shore hardness wire insulation ± 5 % Big diameter tolerance core insulation ± 5 % Ingredient freeness wire insulation ± 6 ± 3 Shore D Ingredient freeness wire insulation tead-free, cadmium-free, CFC-free, halogen-free Amount strands (wire) 19 Diameter of single wires 24 AWG Conductor cressection (wire) 5 m m m m m m		. •
Material jacket PUR Shore hardness jacket 87 ± 3 Shore A Freedom from ingredients (jacket) lead-free, cadmium-free, CFC-free, halogen-free, silicone-free Outer-diameter (jacket) 7,7 mm Tolerance outer diameter (sheath) ± 5 % Amount wires 2 Outer diameter tolerance core insulation ± 5 % Shore hardness wire insulation 60 ± 3 Shore D Ingredient freeness wire insulation 60 ± 3 Shore D Ingredient freeness wire insulation lead-free, cadmium-free, CFC-free, halogen-free Amount strands (wire) 19 Diameter of single wires 24 AWG Conductor crosssection (wire) 24 AWG Material conductor wire Stranded copper wire, bare Traversing distance (C-track) 5 m @ 25 °C horizontal Current load capacity (standard) to DIN VDE 0298-4 Current load capacity (standard) to DIN VDE 0298-4 Current load capacity min. wire 4,5 A Electrical esistance line constant wire 72,2 Ω/km @ 20 °C Nominal voltage power AC max. 300 V Electrica capacitance (power) 2 kV @ 60 s<		
Shore hardness jacket 87 ± 3 Shore A Freedom from ingredients (jacket) lead-free, cadmium-free, CFC-free, halogen-free, silicone-free Outer-diameter (jacket) 7,7 mm Tolerance outer diameter (sheath) ± 5 % Amount wires 2 Outer diameter insulation ± 5 % Shore hardness wire insulation ± 5 % Shore hardness wire insulation 60 ± 3 Shore D Ingredient freeness wire insulation lead-free, cadmium-free, CFC-free, halogen-free Ingredient freeness wire insulation lead-free, cadmium-free, CFC-free, halogen-free Amount strands (wire) 19 Diameter of single wires 24 AWG Conductor or sessection (wire) 24 AWG Conductor or sessection (wire) 24 AWG Material conductor wire Stranded copper wire, bare Traversing distance (C-track) 5 m @ 25 °C horizontal Current load capacity (standard) to DIN VDE 0298-4 Current load capacity min. wire 4,5 A Electrical resistance line constant wire 72,2 Ω/km @ 20 °C Nominal voltage power (wire - shield) 2 kV @ 60 s Power frequency withst		· •
Freedom from ingredients (jacket) lead-free, cadmium-free, CFC-free, halogen-free, silicone-free Outer-diameter (jacket) 7,7 mm Tolerance outer diameter (sheath) ± 5 % Amount wires 2 Outer diameter insulation 2,55 mm Outer diameter tolerance core insulation 60 ± 3 Shore D Ingredient freeness wire insulation 160 ± 3 Shore D Ingredient freeness wire insulation lead-free, cadmium-free, CFC-free, halogen-free Amount strands (wire) 19 Diameter of single wires 24 AWG Conductor crosssection (wire) 24 AWG Material conductor wire Stranded copper wire, bare Traversing distance (C-track) 5 m @ 25 °C horizontal Current load capacity (standard) to DIN VDE 0298-4 Current load capacity min. wire 4,5 A Electrical resistance line constant wire 72,2 Ω/km @ 20 °C Nominal voltage power (wire - shield) 2 kV @ 60 s Power frequency withstand voltage power (wire - shield) 2 kV @ 60 s Power frequency withstand voltage power (wire - wire) 2 kV @ 60 s Min. operating temperature (static) -40 °C		
Outer-diameter (jacket) 7,7 mm Tolerance outer diameter (sheath) ± 5 % Amount wires 2 Outer diameter insulation ± 5 % Outer diameter tolerance core insulation ± 5 % Shore hardness wire insulation 60 ± 3 Shore D Ingredient freeness wire insulation lead-free, cadmium-free, CFC-free, halogen-free Amount strands (wire) 19 Diameter of single wires 24 AWG Conductor crosssection (wire) 24 AWG Material conductor wire Stranded copper wire, bare Traversing distance (C-track) 5 m @ 25 °C horizontal Current load capacity (standard) to DIN VDE 0298-4 Current load capacity min. wire 4.5 A Electrical resistance line constant wire 72,2 Ω/km @ 20 °C Nominal voltage power AC max. 300 V Electric capacitance (power) 29000 pF/km AC withstand voltage power (wire - shield) 2 kV @ 60 s Power frequency withstand voltage power (wire - wire) 2 kV @ 60 s Min. operating temperature (static) -40 °C Max. operating temperature (intex) 00 °C <t< td=""><td>· ·</td><td></td></t<>	· ·	
Tolerance outer diameter (sheath) ± 5 % Amount wires 2 Outer diameter insulation 2,55 mm Outer diameter tolerance core insulation 5 % Shore hardness wire insulation 60 ± 3 Shore D Ingredient freeness wire insulation 60 ± 3 Shore D Ingredient freeness wire insulation 199 Diameter of single wires 199 Diameter of single wires 24 AWG Conductor crosssection (wire) 24 AWG Material conductor wire 5 Stranded copper wire, bare 17 Traversing distance (C-track) 5 m @ 25 °C horizontal 190 Current load capacity (standard) 10 DIN VDE 0298-4 Current load capacity min. wire 4,5 A Electrical resistance line constant wire 72,2 Ω/km @ 20 °C Nominal voltage power AC max. 300 V Electric apacitance (power) 29000 pF/km AC withstand voltage power (wire - shield) 2 kV @ 60 s Power frequency withstand voltage power (wire - shield) 40 °C Max. operating temperature (static) 40 °C Max. operating temperature (static) 40 °C Max. operating temperature (min. (dynamic) 70 °C Poperating temperature min. (dynamic) 70 °C Flame resistance Good, application-related testing DIN EN 60811-404 Bending radius (fixed) 7,5 x Outer diameter		-
Amount wires 2 Outer diameter insulation 2,55 mm Outer diameter tolerance core insulation ± 5 % Shore hardness wire insulation 60 ± 3 Shore D Ingredient freeness wire insulation lead-free, cadmium-free, CFC-free, halogen-free Amount strands (wire) 19 Diameter of single wires 24 AWG Conductor crossection (wire) 24 AWG Material conductor wire Stranded copper wire, bare Traversing distance (C-track) 5 m @ 25 °C horizontal Current load capacity (standard) to DIN VDE 0298-4 Current load capacity (standard) to DIN VDE 0298-4 Current load capacity (standard) to DIN VDE 0298-4 Current load capacity (wire wire) 4,5 A Electrical resistance line constant wire 72,2 Ω/km @ 20 °C Nominal voltage power AC max. 300 V Electrica capacitance (power) 29000 pF/km AC withstand voltage power (wire - shield) 2 kV @ 60 s Power frequency withstand voltage power (wire - wire) 2 kV @ 60 s Min. operating temperature (static) 40 °C Max. operating temperature (static)		· · · · · · · · · · · · · · · · · · ·
Outer diameter insulation 2,55 mm Outer diameter tolerance core insulation ± 5 % Shore hardness wire insulation 60 ± 3 Shore D Ingredient freeness wire insulation lead-free, cadmium-free, CFC-free, halogen-free Amount strands (wire) 19 Diameter of single wires 24 AWG Conductor crosssection (wire) 24 AWG Material conductor wire Stranded copper wire, bare Traversing distance (C-track) 5 m @ 25 °C horizontal Current load capacity (standard) to DIN VDE 0298-4 Current load capacity (standard) to DIN VDE 0298-4 Current load capacity min. wire 4,5 A Electrical resistance line constant wire 72,2 Ω/km @ 20 °C Nominal voltage power AC max. 300 V Electric capacitance (power) 29000 pF/km AC withstand voltage power (wire - shield) 2 kV @ 60 s Power frequency withstand voltage power (wire - shield) 2 kV @ 60 s AC withstand voltage power (wire - wire) 2 kV @ 60 s Min. operating temperature (static) -40 °C Max. operating temperature (static) -40 °C Max. operating	. ,	
Outer diameter tolerance core insulation ± 5 % Shore hardness wire insulation 60 ± 3 Shore D Ingredient freeness wire insulation lead-free, cadmium-free, CFC-free, halogen-free Amount strands (wire) 19 Diameter of single wires 24 AWG Conductor crosssection (wire) 24 AWG Material conductor wire Stranded copper wire, bare Traversing distance (C-track) 5 m @ 25 °C horizontal Current load capacity (standard) to DIN VDE 0298-4 Current load capacity min. wire 4,5 A Electrical resistance line constant wire 72,2 Ω/km @ 20 °C Nominal voltage power AC max. 300 V Electric capacitance (power) 29000 pF/km AC withstand voltage power (wire - shield) 2 kV @ 60 s Power frequency withstand voltage power (wire - wire) 2 kV @ 60 s Min. operating temperature (stied) 40 °C Max. operating temperature (stied) 80 °C Operating temperature (stied) 80 °C Operating temperature min. (dynamic) -20 °C Operating temperature max. (dynamic) 70 °C Flame resistance		
Shore hardness wire insulation 60 ± 3 Shore D Ingredient freeness wire insulation lead-free, cadmium-free, CFC-free, halogen-free Amount strands (wire) 19 Diameter of single wires 24 AWG Conductor crosssection (wire) 24 AWG Material conductor wire Stranded copper wire, bare Traversing distance (C-track) 5 m @ 25 °C horizontal Current load capacity (standard) to DIN VDE 0298-4 Current load capacity min. wire 4,5 A Electrical resistance line constant wire 72,2 Ω/km @ 20 °C Nominal voltage power AC max. 300 V Electric capacitance (power) 29000 pF/km AC withstand voltage power (wire - shield) 2 kV @ 60 s Power frequency withstand voltage power (wire - wire) 2 kV @ 60 s Min. operating temperature (static) -40 °C Max. operating temperature (static) -40 °C Max. operating temperature min. (dynamic) -20 °C Operating temperature max. (dynamic) 70 °C Flame resistance IEC 60332-2-2 UL 1581 § 1100 FT2 UL 1581 § 1090 chemical resistance Good, application-related testing <t< td=""><td></td><td>· · · · · · · · · · · · · · · · · · ·</td></t<>		· · · · · · · · · · · · · · · · · · ·
Ingredient freeness wire insulation lead-free, cadmium-free, CFC-free, halogen-free Amount strands (wire) 19 Diameter of single wires 24 AWG Conductor crosssection (wire) 24 AWG Material conductor wire Stranded copper wire, bare Traversing distance (C-track) 5 m @ 25 °C horizontal Current load capacity (standard) to DIN VDE 0298-4 Current load capacity min. wire 4,5 A Electrical resistance line constant wire 72,2 C/km @ 20 °C Nominal voltage power AC max. 300 V Electric capacitance (power) 29000 pF/km AC withstand voltage power (wire - shield) 2 kV @ 60 s Power frequency withstand voltage power (wire - shield) 2 kV @ 60 s AC withstand voltage power (wire - wire) 2 kV @ 60 s Min. operating temperature (static) -40 °C Max. operating temperature (fixed) 80 °C Operating temperature min. (dynamic) -20 °C Derating temperature max. (dynamic) 70 °C Flame resistance EC 60332-2-2 UL 1581 § 1100 FT2 UL 1581 § 1090 chemical resistance Good, application-related testing Gasoline resistance Good, application-related testing Gil resistance Good, application-related testing DIN EN 60811-404 Bending radius (fixed) 7,5 x Outer diameter		
Amount strands (wire) Diameter of single wires 24 AWG Conductor crosssection (wire) 24 AWG Material conductor wire Stranded copper wire, bare Traversing distance (C-track) 5 m @ 25 °C horizontal Current load capacity (standard) to DIN VDE 0298-4 Current load capacity min. wire 4,5 A Electrical resistance line constant wire 72,2 \(\Omega \)/m @ 20 °C Nominal voltage power AC max. 300 V Electric capacitance (power) 29000 pF/km AC withstand voltage power (wire - shield) AC withstand voltage power (wire - shield) AC withstand voltage power (wire - wire) AC withstan		
Diameter of single wires 24 AWG Conductor crosssection (wire) 24 AWG Material conductor wire Stranded copper wire, bare Traversing distance (C-track) 5 m @ 25 °C horizontal Current load capacity (standard) to DIN VDE 0298-4 Current load capacity min. wire 4,5 A Electrical resistance line constant wire 72,2 Ω/km @ 20 °C Nominal voltage power AC max. 300 V Electric capacitance (power) 29000 pF/km AC withstand voltage power (wire - shield) 2 kV @ 60 s Power frequency withstand voltage power (wire - shield) 2 kV @ 60 s AC withstand voltage power (wire - wire) 2 kV @ 60 s AC withstand voltage power (wire - wire) 2 kV @ 60 s Min. operating temperature (static) -40 °C Max. operating temperature (static) 30 °C Operating temperature min. (dynamic) 20 °C Operating temperature max. (dynamic) 70 °C Flame resistance EC 60332-2-2 UL 1581 § 1100 FT2 UL 1581 § 1090 chemical resistance Good, application-related testing Gasoline resistance Good, application-related testing Gil resistance Good, application-related testing DIN EN 60811-404 Bending radius (fixed) 7,5 x Outer diameter		
Conductor crosssection (wire) 24 AWG Material conductor wire Stranded copper wire, bare Traversing distance (C-track) 5 m @ 25 °C horizontal Current load capacity (standard) to DIN VDE 0298-4 Current load capacity min. wire 4.5 A Electrical resistance line constant wire 72,2 Ω/km @ 20 °C Nominal voltage power AC max. 300 V Electric capacitance (power) 29000 pF/km AC withstand voltage power (wire - shield) 2 kV @ 60 s Power frequency withstand voltage power (wire - shield) 2 kV @ 60 s AC withstand voltage power (wire - wire) 2 kV @ 60 s Min. operating temperature (static) -40 °C Max. operating temperature (fixed) 80 °C Operating temperature min. (dynamic) -20 °C Operating temperature max. (dynamic) 70 °C Flame resistance EEC 60332-2-2 UL 1581 § 1100 FT2 UL 1581 § 1090 chemical resistance Good, application-related testing Oil resistance Good, application-related testing DIN EN 60811-404 Bending radius (fixed) 7,5 x Outer diameter	, ,	
Material conductor wire Stranded copper wire, bare Traversing distance (C-track) 5 m @ 25 °C horizontal Current load capacity (standard) to DIN VDE 0298-4 Current load capacity min. wire 4,5 A Electrical resistance line constant wire 72,2 Ω/km @ 20 °C Nominal voltage power AC max. 300 V Electric capacitance (power) 29000 pF/km AC withstand voltage power (wire - shield) 2 kV @ 60 s Power frequency withstand voltage power (wire - wire) 2 kV @ 60 s AC withstand voltage power (wire - wire) 2 kV @ 60 s Min. operating temperature (static) 40 °C Max. operating temperature (fixed) 80 °C Operating temperature min. (dynamic) -20 °C Operating temperature max. (dynamic) 70 °C Flame resistance Electrical resistance Good, application-related testing Gasoline resistance Good, application-related testing Oil resistance Good, application-related testing DIN EN 60811-404 Bending radius (fixed) 7,5 x Outer diameter		
Traversing distance (C-track) 5 m @ 25 °C horizontal Current load capacity (standard) to DIN VDE 0298-4 Current load capacity min. wire 4,5 A Electrical resistance line constant wire 72,2 Ω/km @ 20 °C Nominal voltage power AC max. 300 V Electric capacitance (power) 29000 pF/km AC withstand voltage power (wire - shield) 2 kV @ 60 s Power frequency withstand voltage power (wire - shield) 2 kV @ 60 s AC withstand voltage power (wire - wire) 2 kV @ 60 s AC withstand voltage power (wire - wire) 2 kV @ 60 s Min. operating temperature (static) -40 °C Max. operating temperature (fixed) 80 °C Operating temperature min. (dynamic) -20 °C Operating temperature max. (dynamic) 70 °C Flame resistance IEC 60332-2-2 UL 1581 § 1100 FT2 UL 1581 § 1090 chemical resistance Good, application-related testing Gasoline resistance Good, application-related testing Gil resistance Good, application-related testing DIN EN 60811-404 Bending radius (fixed) 7,5 x Outer diameter	. ,	
Current load capacity (standard) to DIN VDE 0298-4 Current load capacity min. wire 4.5 A Electrical resistance line constant wire 72,2 \(\Omega \)/km \(\omega \) 0°C Nominal voltage power AC max. 300 V Electric capacitance (power) 29000 pF/km AC withstand voltage power (wire - shield) 2 kV \(\omega \) 60 s Power frequency withstand voltage power (wire - wire) 2 kV \(\omega \) 60 s AC withstand voltage power (wire - wire) 2 kV \(\omega \) 60 s Min. operating temperature (static) -40 °C Max. operating temperature (fixed) 80 °C Operating temperature min. (dynamic) -20 °C Operating temperature max. (dynamic) 70 °C Flame resistance IEC 60332-2-2 UL 1581 \(\graphi \) 1100 FT2 UL 1581 \(\graphi \) 1090 chemical resistance Good, application-related testing Gasoline resistance Good, application-related testing Oil resistance Good, application-related testing DIN EN 60811-404 Bending radius (fixed) 7,5 x Outer diameter		
Current load capacity min. wire 4,5 A Electrical resistance line constant wire 72,2 Ω/km @ 20 °C Nominal voltage power AC max. 300 V Electric capacitance (power) 29000 pF/km AC withstand voltage power (wire - shield) 2 kV @ 60 s Power frequency withstand voltage power (wire - yacket) 2 kV @ 60 s AC withstand voltage power (wire - wire) 2 kV @ 60 s AC withstand voltage power (wire - wire) 2 kV @ 60 s Min. operating temperature (static) -40 °C Max. operating temperature (fixed) 80 °C Operating temperature min. (dynamic) -20 °C Operating temperature max. (dynamic) 70 °C Flame resistance IEC 60332-2-2 UL 1581 § 1100 FT2 UL 1581 § 1090 chemical resistance Good, application-related testing Gasoline resistance Good, application-related testing Oil resistance Good, application-related testing DIN EN 60811-404 Bending radius (fixed) 7,5 x Outer diameter		
Electrical resistance line constant wire 72,2 Ω/km @ 20 °C Nominal voltage power AC max. 300 V Electric capacitance (power) 29000 pF/km AC withstand voltage power (wire - shield) 2 kV @ 60 s Power frequency withstand voltage power (wire - wire) 2 kV @ 60 s AC withstand voltage power (wire - wire) 2 kV @ 60 s AC withstand voltage power (wire - wire) 2 kV @ 60 s Min. operating temperature (static) -40 °C Max. operating temperature (fixed) 80 °C Operating temperature min. (dynamic) -20 °C Operating temperature max. (dynamic) 70 °C Flame resistance IEC 60332-2-2 UL 1581 § 1100 FT2 UL 1581 § 1090 chemical resistance Good, application-related testing Gasoline resistance Good, application-related testing Oil resistance Good, application-related testing DIN EN 60811-404 Bending radius (fixed) 7,5 x Outer diameter		W-11-12-12-12-1
Nominal voltage power AC max. 300 V Electric capacitance (power) 29000 pF/km AC withstand voltage power (wire - shield) 2 kV @ 60 s Power frequency withstand voltage power (wire - wire) 2 kV @ 60 s AC withstand voltage power (wire - wire) 2 kV @ 60 s Min. operating temperature (static) -40 °C Max. operating temperature (fixed) 80 °C Operating temperature min. (dynamic) -20 °C Operating temperature max. (dynamic) 70 °C Flame resistance IEC 60332-2-2 UL 1581 § 1100 FT2 UL 1581 § 1090 chemical resistance Good, application-related testing Gasoline resistance Good, application-related testing Oil resistance Good, application-related testing DIN EN 60811-404 Bending radius (fixed) 7,5 x Outer diameter		
Electric capacitance (power) AC withstand voltage power (wire - shield) Power frequency withstand voltage power (wire - shield) 2 kV @ 60 s 2 kV @ 60 s AC withstand voltage power (wire - wire) 2 kV @ 60 s Min. operating temperature (static) 40 °C Max. operating temperature (fixed) 80 °C Operating temperature min. (dynamic) -20 °C Operating temperature max. (dynamic) 70 °C Flame resistance IEC 60332-2-2 UL 1581 § 1100 FT2 UL 1581 § 1090 chemical resistance Good, application-related testing Gasoline resistance Good, application-related testing Oil resistance Good, application-related testing DIN EN 60811-404 7,5 x Outer diameter		
AC withstand voltage power (wire - shield) Power frequency withstand voltage power (wire - jacket) AC withstand voltage power (wire - wire) AC withstand voltage power (wire - shield) AC withstand voltage power	<u> </u>	
Power frequency withstand voltage power (wire - jacket) AC withstand voltage power (wire - wire) 2 kV @ 60 s Min. operating temperature (static) 40 °C Max. operating temperature (fixed) 80 °C Operating temperature min. (dynamic) -20 °C Operating temperature max. (dynamic) 70 °C Flame resistance IEC 60332-2-2 UL 1581 § 1100 FT2 UL 1581 § 1090 chemical resistance Good, application-related testing Gasoline resistance Good, application-related testing Oil resistance Good, application-related testing DIN EN 60811-404 Bending radius (fixed) 7,5 x Outer diameter		
(wire - jacket) AC withstand voltage power (wire - wire) AC with and with a comparity temperature (static) AC with a comparity temperature (fixed) AC with a comparity temperature min. (dynamic) AC with a c	<u> </u>	
Min. operating temperature (static) Max. operating temperature (fixed) Operating temperature min. (dynamic) Operating temperature max. (dynamic) Operating temperature max. (dynamic) Operating temperature max. (dynamic) To °C Flame resistance IEC 60332-2-2 UL 1581 § 1100 FT2 UL 1581 § 1090 Chemical resistance Good, application-related testing Gasoline resistance Good, application-related testing Oil resistance Good, application-related testing DIN EN 60811-404 Bending radius (fixed) 7,5 x Outer diameter	(wire - jacket)	2 kV @ 60 s
Max. operating temperature (fixed) Operating temperature min. (dynamic) -20 °C Operating temperature max. (dynamic) 70 °C Flame resistance IEC 60332-2-2 UL 1581 § 1100 FT2 UL 1581 § 1090 chemical resistance Good, application-related testing Gasoline resistance Good, application-related testing Oil resistance Good, application-related testing DIN EN 60811-404 Bending radius (fixed) 7,5 x Outer diameter	AC withstand voltage power (wire - wire)	
Operating temperature min. (dynamic) -20 °C Operating temperature max. (dynamic) 70 °C Flame resistance IEC 60332-2-2 UL 1581 § 1100 FT2 UL 1581 § 1090 chemical resistance Good, application-related testing Gasoline resistance Good, application-related testing Oil resistance Good, application-related testing DIN EN 60811-404 Bending radius (fixed) 7,5 x Outer diameter	Min. operating temperature (static)	-40 °C
Operating temperature max. (dynamic) 70 °C Flame resistance IEC 60332-2-2 UL 1581 § 1100 FT2 UL 1581 § 1090 chemical resistance Good, application-related testing Gasoline resistance Good, application-related testing Oil resistance Good, application-related testing DIN EN 60811-404 Bending radius (fixed) 7,5 x Outer diameter	Max. operating temperature (fixed)	80 °C
Flame resistance IEC 60332-2-2 UL 1581 § 1100 FT2 UL 1581 § 1090 chemical resistance Good, application-related testing Gasoline resistance Good, application-related testing Oil resistance Good, application-related testing DIN EN 60811-404 Bending radius (fixed) 7,5 x Outer diameter	Operating temperature min. (dynamic)	
chemical resistance Good, application-related testing Gasoline resistance Good, application-related testing Oil resistance Good, application-related testing DIN EN 60811-404 Bending radius (fixed) 7,5 x Outer diameter	Operating temperature max. (dynamic)	70 °C
Gasoline resistance Good, application-related testing Oil resistance Good, application-related testing DIN EN 60811-404 Bending radius (fixed) 7,5 x Outer diameter	Flame resistance	
Oil resistance Good, application-related testing DIN EN 60811-404 Bending radius (fixed) 7,5 x Outer diameter	chemical resistance	
Bending radius (fixed) 7,5 x Outer diameter	Gasoline resistance	Good, application-related testing
	Oil resistance	
Bending radius (dynamic) 12 x Outer diameter	Bending radius (fixed)	· · · · · · · · · · · · · · · · · · ·
	Bending radius (dynamic)	12 x Outer diameter