

## M12 female recept. D-cod. shielded rear

PUR 1x4xAWG22 shielded rd UL/CSA+drag ch. 2.5m

**Ethernet CAT5** Flange female M12, 4-pole D-coded shielded


Rear mounting

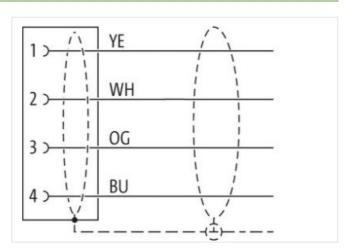
Further cable lengths on request.

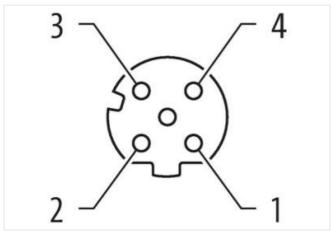
The resistance to aggressive media should be individually tested for your application. Further details on request.

## **Link to Product**

## Illustration







Product may differ from Image









Cable length

2,5 m

Side 1



stay connected

Tightening torque	0,6 Nm
Mounting method	inserted, screwed
Family construction form	M12
Thread	M12 x 1
Coding	D
Material	Brass
Degree of protection (EN IEC 60529)	IP67
Commercial data	
ECLASS-6.0	27279220
ECLASS-6.1	27279220
ECLASS-7.0	27440103
ECLASS-8.0	27440103
ECLASS-9.0	27440103
ECLASS-10.1	27440103
ECLASS-11.1	27440103
ECLASS-12.0	27440103
ETIM-5.0	EC002061
customs tariff number	85444290
GTIN	4048879688888
Packaging unit	1
Electrical data   Supply	
Operating voltage DC max.	60 V
Current operating per contact max.	1,5 A
Industrial communication	
Transfer parameters	CAT5, Class D (ISO/IEC 11801:2002), (EN 50173-1)
Data transmission rate max.	100 MBit/s
Industrial communication   Ethernet func	etionality
duplex	Full duplex
Installation   Connection	
Mounting set	M16 x 1.5
9	C.1 X 01 IVI
Width across flats	SW19
Device protection   Electrical	SW19
Device protection   Electrical Protection NEMA	SW19 3, 4, 6P
Protection NEMA Additional condition protection degree	SW19
Device protection   Electrical Protection NEMA	SW19  3, 4, 6P inserted, screwed
Device protection   Electrical  Protection NEMA  Additional condition protection degree  Pollution Degree	SW19  3, 4, 6P inserted, screwed 3
Protection   Electrical  Protection NEMA  Additional condition protection degree  Pollution Degree  Rated surge voltage	SW19  3, 4, 6P inserted, screwed  3 1,5 kV
Protection NEMA Additional condition protection degree Pollution Degree Rated surge voltage Material group (IEC 60664-1)	SW19  3, 4, 6P inserted, screwed  3 1,5 kV
Protection NEMA Additional condition protection degree Pollution Degree Rated surge voltage Material group (IEC 60664-1) Mechanical data   Material data	SW19  3, 4, 6P inserted, screwed  3 1,5 kV
Protection NEMA Additional condition protection degree Pollution Degree Rated surge voltage Material group (IEC 60664-1)  Mechanical data   Material data Coating locking	SW19  3, 4, 6P inserted, screwed  3 1,5 kV I
Device protection   Electrical  Protection NEMA  Additional condition protection degree  Pollution Degree  Rated surge voltage  Material group (IEC 60664-1)  Mechanical data   Material data  Coating locking  Coating of fitting	SW19  3, 4, 6P inserted, screwed 3 1,5 kV I  nickel plated nickel plated
Device protection   Electrical  Protection NEMA  Additional condition protection degree  Pollution Degree  Rated surge voltage  Material group (IEC 60664-1)  Mechanical data   Material data  Coating locking  Coating of fitting  Locking material	SW19  3, 4, 6P inserted, screwed 3 1,5 kV I  nickel plated nickel plated Brass
Device protection   Electrical  Protection NEMA  Additional condition protection degree  Pollution Degree  Rated surge voltage  Material group (IEC 60664-1)  Mechanical data   Material data  Coating locking  Coating of fitting  Locking material  Material screw connection	SW19  3, 4, 6P inserted, screwed 3 1,5 kV I  nickel plated nickel plated Brass
Protection NEMA Additional condition protection degree Pollution Degree Rated surge voltage Material group (IEC 60664-1)  Mechanical data   Material data Coating locking Coating of fitting Locking material Material screw connection  Mechanical data   Mounting data	SW19  3, 4, 6P inserted, screwed  3 1,5 kV I  nickel plated nickel plated Brass Brass
Protection NEMA Additional condition protection degree Pollution Degree Rated surge voltage Material group (IEC 60664-1)  Mechanical data   Material data Coating locking Coating of fitting Locking material Material screw connection  Mechanical data   Mounting data Mounting method	SW19  3, 4, 6P inserted, screwed  3 1,5 kV I  nickel plated nickel plated Brass Brass Brass
Protection NEMA Additional condition protection degree Pollution Degree Rated surge voltage Material group (IEC 60664-1)  Mechanical data   Material data Coating locking Coating of fitting Locking material Material screw connection  Mechanical data   Mounting data Mounting method Looking techniques	SW19  3, 4, 6P inserted, screwed  3 1,5 kV I  nickel plated nickel plated Brass Brass Brass
Protection NEMA Additional condition protection degree Pollution Degree Rated surge voltage Material group (IEC 60664-1)  Mechanical data   Material data Coating locking Coating of fitting Locking material Material screw connection  Mechanical data   Mounting data Mounting method Looking techniques  Environmental characteristics   Climatic	SW19  3, 4, 6P inserted, screwed  3 1,5 kV I  nickel plated nickel plated Brass Brass  Schraubgewinde  Schraubgewinde
Protection NEMA Additional condition protection degree Pollution Degree Rated surge voltage Material group (IEC 60664-1)  Mechanical data   Material data Coating locking Coating of fitting Locking material Material screw connection  Mechanical data   Mounting data Mounting method Looking techniques  Environmental characteristics   Climatic Operating temperature min.	SW19  3, 4, 6P inserted, screwed  3 1,5 kV I  nickel plated nickel plated Brass Brass  Schraubgewinde  Schraubgewinde



stay connected

Note on strain relief	Protect the connectors by suitable measures from mechanical loads, e.g. by the usage of cable ties.
Note on bending radius	<b>Attention:</b> Observe the permissible bending radii when laying cables, as the IP protection class can be endangered by excessive bending forces.
Approvals	
UL 50E	yes
Installation   Cable	
	700
Cable identification  Jacket Color	792
	red
Type of Certificate	cURus
Amount stranding	1
Stranding	4 wires around Core filler twisted
Cable shielding (type)	copper braid, tinned
Cable shielding (coverage)	85 %
Banding	Fleece, Foil
Filler	yes
wire arrangement	white, yellow, blue, orange
Traversing distance (C-track)	5 m @ 25 °C
Cable weigth	69,3 g/m
Material jacket	PUR
Shore hardness jacket	89 Shore A
Freedom from ingredients (jacket)	lead-free, cadmium-free, CFC-free, halogen-free, silicone-free
Outer-diameter (jacket)	6,7 mm
Tolerance outer diameter (sheath)	± 5 %
Material inner jacket	FRNC
Color (inner jacket)	natur
Material wire insulation	PE
Amount wires	4
Outer diameter insulation	1,4 mm
Outer diameter tolerance core insulation	±5%
Shore hardness wire insulation	65 Shore D
Ingredient freeness wire insulation	lead-free, CFC-free, halogen-free
Amount strands (wire)	7
Diameter of single wires	22 AWG
Conductor crosssection (wire)	22 AWG
Material conductor wire	Stranded copper wire, bare
Loop resistance	5000 M $\Omega$ × km
Nominal voltage AC max.	300 V
Current load capacity (standard)	to DIN VDE 0298-4
Current load capacity min. wire	4,8 A
Characteristic impedance	$100~\Omega$ ± $15~\%$ @ $100~MHz$
Electrical resistance line constant wire	55 Ω/km @ 20 °C
AC withstand voltage (wire - wire)	2 kV @ 60 s
Electrical capacity line constant (wire - wire)	50000 pF/km
Power frequency withstand voltage (wire - jacket)	2 kV @ 60 s
AC withstand voltage (wire - shield)	2 kV @ 60 s
Min. operating temperature (static)	-40 °C
Max. operating temperature (fixed)	80 °C
Operating temperature (inced)	-30 °C
Operating temperature max. (dynamic)	70 °C
Flame resistance	UL 1581 § 1090   UL 1581 § 1100 FT2   IEC 60332-2-2
	Good, application-related testing
chemical resistance	



Oil resistance	DIN EN 60811-404   Good, application-related testing
Bending radius (fixed)	5 x Outer diameter
Bending radius (dynamic)	12 x Outer diameter
Travel speed (C-track)	3 Mio.
No. of torsion cycles	1 Mio.
Torsion stress	± 180 °/m