

## M12 male 0° D-cod. with cable shielded

PUR 1x4xAWG22 shielded gn UL/CSA+robot 0.6m

**Ethernet CAT5** 

Transmission properties with channel transmission up to 100 m

Male straight

M12, 4-pole

D-coded

shielded

Further cable lengths on request.

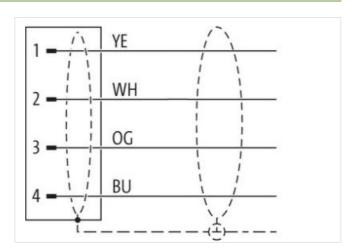
Plastic housings with good resistance against chemicals and oils.

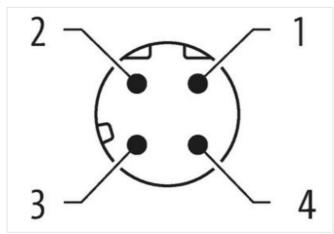
The resistance to aggressive media should be individually tested for your application. Further details on request.

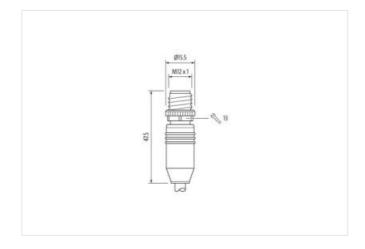
## **Link to Product**

## Illustration









Product may differ from Image











Cable length

0,6 m



stay connected

Side 1	
Tightening torque	0,6 Nm
Mounting method	inserted, screwed
Family construction form	M12
Thread	M12 x 1
Coding	D
Material	PUR
Width across flats	SW13
Degree of protection (EN IEC 60529)	IP65, IP66K, IP67
Commercial data	
ECLASS-6.0	27061801
ECLASS-6.1	27060307
ECLASS-7.0	27060307
ECLASS-8.0	27060307
ECLASS-9.0	27060307
ECLASS-10.1	27060307
ECLASS-11.1	27060307
ECLASS-12.0	27060307
ETIM-5.0	EC002599
customs tariff number	85444290
GTIN	4065909075227
Packaging unit	1
Electrical data   Supply	
Operating voltage DC max.	60 V
Current operating per contact max.	1,5 A
Industrial communication	
Transfer parameters	CAT5, Class D (ISO/IEC 11801:2002), (EN 50173-1)
Data transmission rate max.	100 MBit/s
Industrial communication   Ethernet fun	ctionality
duplex	Full duplex
Installation   Connection	
Mounting set	M12 x 1
	WILCAT
Device protection   Electrical	
Additional condition protection degree	inserted, screwed
Pollution Degree	3
Rated surge voltage	1,5 kV
Material group (IEC 60664-1)	<u> </u>
Mechanical data	
Contour for corrugated hose	without
Mechanical data   Material data	
Coating locking	Nickeled
Coating of fitting	nickel plated
Locking material	Zinc die-casting
Material screw connection	Zinc die-casting
Mechanical data   Mounting data	
Mounting method	inserted, screwed, Shaking protection
Environmental characteristics   Climatic	
Operating temperature min.	-25 °C
Operating temperature max.	85 °C
Additional condition temperature range	depending on cable quality
Additional condition temperature range	acponding on capic quality



stay connected

Important installation notes		
Note on strain relief	Protect the connectors by suitable measures from mechanical loads, e.g. by the usage of cable ties.	
Note on bending radius	<b>Attention:</b> Observe the permissible bending radii when laying cables, as the IP protection class can be endangered by excessive bending forces.	
Conformity		
Product standard	DIN EN 61076-2-101 (M12)	
Installation   Cable		
	Data	
STOOW style jacket	Data	
Cable identification	768	
Jacket Color	green	
Type of Certificate	cURus	
Amount stranding	1	
Stranding	4 wires around Core filler twisted	
Cable shielding (type)	copper braid, tinned	
Cable shielding (coverage)	85 %	
Banding	Fleece, Foil	
Filler	yes	
vire arrangement	white, yellow, blue, orange	
Cable weigth	77 g/m	
Material jacket	PUR F5 Chara D	
Shore hardness jacket	55 Shore D	
Freedom from ingredients (jacket)	lead-free, cadmium-free, CFC-free, halogen-free, silicone-free	
Outer-diameter (jacket)	6,8 mm	
Tolerance outer diameter (sheath)	±5%	
Material inner jacket	TPE-V	
Color (inner jacket)	natur	
Material wire insulation	PP	
Amount wires	4	
Outer diameter insulation	1,6 mm	
Outer diameter tolerance core insulation	±5%	
Shore hardness wire insulation	90 Shore A	
ngredient freeness wire insulation	lead-free, cadmium-free, CFC-free, halogen-free, silicone-free	
Amount strands (wire)	19	
Diameter of single wires	22 AWG	
Conductor crosssection (wire)	22 AWG	
Material conductor wire	Stranded copper wire, bare	
Electrical function wire	Data	
Fraversing distance (C-track)	5 m @ 25 °C	
Nominal voltage AC max.	300 V	
Current load capacity (standard)	to DIN VDE 0298-4	
Current load capacity min. wire	4,8 A	
Electrical function wire	Data	
Characteristic impedance	100 Ω ± 15 % @ 100 MHz	
Electrical resistance line constant wire	55,4 Ω/km @ 20 °C	
AC withstand voltage (wire - wire)	0,7 kV @ 60 s	
Electric capacitance	1600 pF/km	
Electrical capacity line constant (wire - wire)	47 pF/km	
Power frequency withstand voltage (wire - acket)	0,7 kV @ 60 s	
AC withstand voltage (wire - shield)	0,7 kV @ 60 s	
oop resistance	5000 MΩ × km	
Min. operating temperature (static)	-40 °C	
Max. operating temperature (fixed)	80 °C	
Operating temperature min. (dynamic)	-40 °C	

The information in this Product-PDF has been compiled with the utmost care. Liability for the correctness completeness and topicality of the information is restricted to gross negligence. Version: 2024-05-20



Operating temperature max. (dynamic)	75 °C
Flame resistance	IEC 60332-2-2   UL 1581 § 1090   UL 1581 § 1100 FT2
chemical resistance	Good, application-related testing
Gasoline resistance	Good, application-related testing
Oil resistance	DIN EN 60811-404   Good, application-related testing
Bending radius (fixed)	5 x Outer diameter
Bending radius (dynamic)	12 x Outer diameter
Travel speed (C-track)	5 Mio.
No. of torsion cycles	5 Mio.
Torsion stress	± 180 °/m