

M12 male 0° Y-cod. with cable shielded

PUR AWG20/26 shielded gn UL/CSA+drag ch. 20m

Ethernet CAT5 Male straight M12, 8-pole Y-coded shielded

Further cable lengths on request.

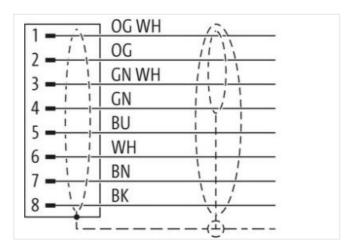
Plastic housings with good resistance against chemicals and oils.

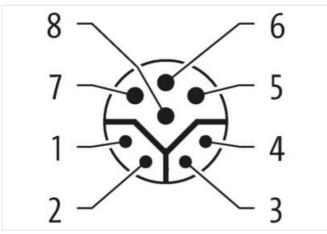
The resistance to aggressive media should be individually tested for your application. Further details on request.

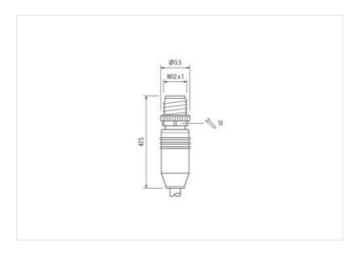
Link to Product

Illustration









Product may differ from Image



Cable length

20 m

Side 1

The information in this Product-PDF has been compiled with the utmost care.

Liability for the correctness completeness and topicality of the information is restricted to gross negligence. Version: 2024-05-18



Tightening torque	0,6 Nm	
Mounting method	inserted, screwed	
Family construction form	M12	
Thread	M12 x 1	
Coding	Υ	
Material	PUR	
Width across flats	SW13	
Degree of protection (EN IEC 60529)	IP67	
Commercial data		
ECLASS-6.0	27279218	
ECLASS-6.1	27060307	
ECLASS-7.0	27060307	
ECLASS-8.0	27060307	
ECLASS-9.0	27060307	
ECLASS-10.1	27060307	
ECLASS-11.1	27060307	
ECLASS-12.0	27060307	
ETIM-5.0	EC001855	
customs tariff number	85444290	
GTIN	4048879600699	
Packaging unit	1	
Electrical data Supply		
Operating voltage AC max.	50 V	
Operating voltage DC max.	50 V	
Operating voltage AC (UL-listed)	30 V	
Operating voltage DC (UL-listed)	30 V	
Current operating per contact (UL)	3,3 A	
Operating current per data contact max.	0,5 A	
Operating current per power contact max.	6 A	
Industrial communication		
Transfer parameters	CAT5, Class D (ISO/IEC 11801:2002), (EN 50173-1)	
Data transmission rate max.	100 MBit/s	
Industrial communication Ethernet functionality		
duplex	Full duplex	
Installation Connection		
Mounting set	M12 x 1	
Device protection Electrical		
Additional condition protection degree	inserted, screwed	
Pollution Degree	3	
Rated surge voltage	0,8 kV	
Material group (IEC 60664-1)	T T	
Mechanical data Material data		
Coating locking	Nickeled	
Coating of fitting	nickel plated	
Locking material	Zinc die-casting	
Material screw connection	Zinc die-casting	
Mechanical data Mounting data		
Mounting method	inserted, screwed, Shaking protection	
Environmental characteristics Climatic		
Operating temperature min.	-25 °C	



stay connected

Operating temperature max.	85 °C
Additional condition temperature range	depending on cable quality
Important installation notes	
Note on strain relief	Protect the connectors by suitable measures from mechanical loads, e.g. by the usage of cable ties.
Note on bending radius	Attention: Observe the permissible bending radii when laying cables, as the IP protection class can be endangered by excessive bending forces.
Conformity	
Product standard	DIN EN 61076-2-101 (M12)
Installation Cable	
Cable identification	805
lacket Color	green
Type of Certificate	cURus
Amount stranding	1
Stranding	4 wires around 1 Filler twisted
Amount stranding (type 2)	1
Stranding (type 2)	4 wires around Stranding combination with Filler twisted
Cable shielding (type)	copper braid, tinned
Cable shielding (coverage)	85 %
Pair shielding (type)	copper braid, tinned
Banding	Fleece, Foil
Filler	· · · · · · · · · · · · · · · · · · ·
	black, brown, white, blue, (orange-white, green, orange, green-white)
vire arrangement	
Cable weigth	107,8 g/m
Material jacket	PUR
Shore hardness jacket	90 ± 5 Shore A
Freedom from ingredients (jacket)	lead-free, cadmium-free, CFC-free, halogen-free, silicone-free
Outer-diameter (jacket)	8,1 mm
Tolerance outer diameter (sheath)	±5%
Material wire insulation	PP
Amount wires	4
Outer diameter insulation	1,5 mm
Outer diameter tolerance core insulation	±5%
Shore hardness wire insulation	55 ± 5 Shore D
ngredient freeness wire insulation	lead-free, cadmium-free, CFC-free, halogen-free, silicone-free
Amount strands (wire)	19
Diameter of single wires	20 AWG
Conductor crosssection (wire)	20 AWG
Material conductor wire	Stranded copper wire, bare
Material wire insulation (Data)	PP
Outer diameter wire insulation (Data)	1,1 mm
olerance outer diameter wire insulation (data) ±5%
Shore hardness wire insulation (Data)	55 ± 5 Shore D
ngredient freeness wire insulation (Data)	lead-free, cadmium-free, CFC-free, halogen-free, silicone-free
Amount wires (Data)	4
Amount strands wire (Data)	19
Diameter of single wires (Data)	26 AWG
Conductor crosssection wire (Data)	26 AWG
Material conductor wire (Data)	Stranded copper wire, bare
Fraversing distance (C-track)	5 m
Nominal voltage AC max.	60 V
Current load capacity (standard)	to DIN VDE 0298-4
Current load capacity min. wire	5,9 A
	-,



Characteristic impedance	100 Ω ± 15 % @ 1 MHz
Electrical resistance line constant wire	35 Ω/km
Electrical resistance coating wire (Data)	140 Ω/km
AC withstand voltage (wire - wire)	1 kV @ 60 s
Electrical capacity line constant (wire - wire)	52000 pF/km
Power frequency withstand voltage (wire - jacket)	1 kV @ 60 s
AC withstand voltage (wire - shield)	1 kV @ 60 s
Min. operating temperature (static)	-50 °C
Max. operating temperature (fixed)	80 °C / 90 °C @ 10000 h Operation
Operating temperature min. (dynamic)	-40 °C
Operating temperature max. (dynamic)	80 °C / 90 °C @ 10000 h Operation
Flame resistance	UL 1581 § 1100 FT2 IEC 60332-2-2 UL 1581 § 1090
chemical resistance	Good, application-related testing
Gasoline resistance	Good, application-related testing
Oil resistance	Good, application-related testing DIN EN 60811-404
Bending radius (installation)	x Outer diameter
Bending radius (fixed)	5 x Outer diameter
Bending radius (dynamic)	10 x Outer diameter
Travel speed (C-track)	5 Mio.
No. of torsion cycles	2 Mio.
Torsion stress	± 30 °/m
Torsion speed	35 cycles/min