

stay connected

## M12 female 0° A-cod. with cable

PVC 8x0.25 bk UL/CSA 5.5m

Female straight

M12, 8-pole

Art-No. 7005 - M12 Lite - (plastic hexagonal screw) on request

with cable sleeves


Plastic housings with good resistance against chemicals and oils.

The resistance to aggressive media should be individually tested for your application. Further details on request.

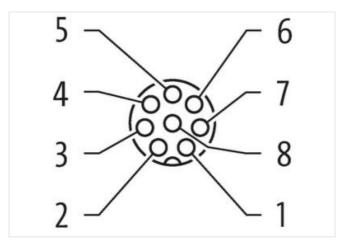
Further cable lengths on request.

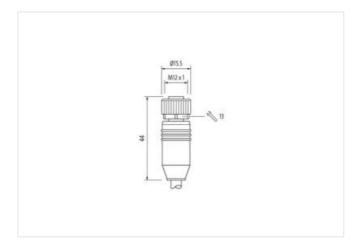
## **Link to Product**

## Illustration









Product may differ from Image











Cable length

5,5 m

Side 1

Tightening torque

0,6 Nm

The information in this Product-PDF has been compiled with the utmost care.

Liability for the correctness completeness and topicality of the information is restricted to gross negligence. Version: 2024-05-13



Mounting method inserted, screwed Family construction form M12 PUR Material SW13 Width across flats Commercial data ECLASS-6.0 27279218 ECLASS-7.0 27279218 ECLASS-8.0 27279218 ECLASS-9.0 27060311 ECLASS-10.1 27060311 ECLASS-11.1 27060311 ECLASS-12.0 27060311 ETIM-5.0 EC001855 customs tariff number 85444290 GTIN 4048879845465 Packaging unit Electrical data | Supply Operating voltage AC max. 30 V 30 V Operating voltage DC max. Installation | Connection M12 x 1 Mounting set Device protection | Electrical Pollution Degree 3 Rated surge voltage 0,8 kV Material group (IEC 60664-1) Mechanical data | Material data Coating of fitting nickel plated Material screw connection Zinc die-casting Environmental characteristics | Climatic Operating temperature min. -25 °C Operating temperature max. 85 °C Additional condition temperature range depending on cable quality Important installation notes Note on strain relief Protect the connectors by suitable measures from mechanical loads, e.g. by the usage of cable ties. Attention: Observe the permissible bending radii when laying cables, as the IP protection class can be Note on bending radius endangered by excessive bending forces. Installation | Cable Cable identification 607 Cable Type 1 Jacket Color black Type of Certificate cURus Amount stranding Stranding 8 wires around Core filler twisted Filler yes wire arrangement brown, white, red, blue, pink, gray, yellow, green 58,3 g/m Cable weigth Material jacket PVC Shore hardness jacket 85 ± 5 Shore A Freedom from ingredients (jacket) lead-free, cadmium-free, CFC-free, silicone-free Outer-diameter (jacket) 6 mm

Tolerance outer diameter (sheath)

±5%



Material wire insulation	PVC
Amount wires	8
Outer diameter insulation	1,2 mm
Outer diameter tolerance core insulation	± 5 %
Shore hardness wire insulation	45 ± 5 Shore D
Material properties wire insulation	good machinability
Ingredient freeness wire insulation	lead-free, cadmium-free, CFC-free, silicone-free
Amount strands (wire)	32
Diameter of single wires	0,1 mm
Conductor crosssection (wire)	0,25 mm <sup>2</sup>
Material conductor wire	Stranded copper wire, bare
Conductor type (wire)	strand class 6
Nominal voltage AC max.	300 V
Current load capacity (standard)	to DIN VDE 0298-4
Current load capacity min. wire	3 A
Electrical resistance line constant wire	79 Ω/km @ 20 °C
AC withstand voltage (wire - wire)	2 kV @ 60 s
Power frequency withstand voltage (wire - jacket)	2 kV @ 60 s
Min. operating temperature (static)	-30 °C
Max. operating temperature (fixed)	80 °C
Operating temperature min. (dynamic)	-5 °C
Operating temperature max. (dynamic)	80 °C
UV resistance	DIN EN ISO 4892-2 A
Flame resistance	UL 1581 § 1100 FT2   UL 1581 § 1090   IEC 60332-2-2
chemical resistance	Good, application-related testing
Gasoline resistance	Good, application-related testing
Oil resistance	Good, application-related testing   DIN EN 60811-404
Bending radius (fixed)	5 x Outer diameter
Bending radius (dynamic)	10 x Outer diameter