

M12 male 90° A-cod. with cable shielded

PUR 8x0.25 shielded bk UL/CSA+drag ch. 0.5m

Male 90° M12, 8-pole shielded with cable sleeves

Plastic housings with good resistance against chemicals and oils.

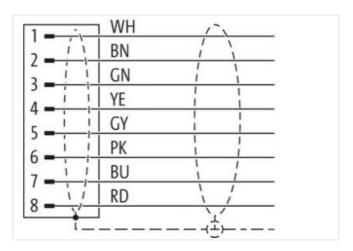
The resistance to aggressive media should be individually tested for your application. Further details on request.

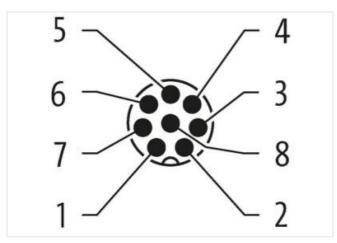
Further cable lengths on request.

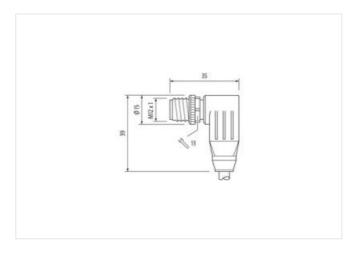
Link to Product

Illustration









Product may differ from Image











Cable length

0,5 m

Side 1

Tightening torque

0,6 Nm



stay connected

Mounting method	inserted, screwed
Family construction form	M12
Thread	M12 x 1
Material	PUR
Width across flats	SW13
Degree of protection (EN IEC 60529)	IP65, IP66K, IP67
Commercial data	
ECLASS-6.0	27279218
ECLASS-7.0	27279218
ECLASS-8.0	27279218
ECLASS-9.0	27060311
ECLASS-10.1	27060311
ECLASS-11.1	27060311
ECLASS-12.0	27060311
ETIM-5.0	EC001855
customs tariff number	85444290
GTIN	4048879587259
Packaging unit	1
Electrical data Supply	
Operating voltage AC max.	30 V
Operating voltage DC max.	30 V
Operating voltage AC (UL-listed)	30 V
Operating voltage DC (UL-listed)	30 V
Current operating per contact max.	2 A
Installation Connection	
Mounting set	M12 x 1
Device protection Electrical	
Additional condition protection degree	inserted, screwed
Pollution Degree	3
Rated surge voltage	0,8 kV
Material group (IEC 60664-1)	I
Mechanical data Material data	
Coating locking	Nickeled
Coating of fitting	nickel plated
Locking material	Zinc die-casting
Material screw connection	Zinc die-casting
Mechanical data Mounting data	
Mounting method	inserted, screwed, Shaking protection
Environmental characteristics Climatic	
Operating temperature min.	-25 °C
Operating temperature max.	85 °C
Additional condition temperature range	depending on cable quality
Important installation notes	
Note on strain relief	Protect the connectors by suitable measures from mechanical loads, e.g. by the usage of cable ties.
Note on bending radius	Attention: Observe the permissible bending radii when laying cables, as the IP protection class can be endangered by excessive bending forces.
Installation Cable	
Cable identification	717
Cable Type	3
Jacket Color	black
Jacket Goldi	

The information in this Product-PDF has been compiled with the utmost care. Liability for the correctness completeness and topicality of the information is restricted to gross negligence. Version: 2024-05-18



stay connected

Stranding S wires around Core filler twisted	Amount stranding	1
Cabbe shielding (coverage) 89 % Banding Flaece, Foil Filler yes wis arrangement brown, while, rad, blue, pink, gray, yellow, green Cabbe weight 66 gm Material jacket PUR Shore hardness jacket 90 ± 5 Shore A Freedom from ligordents (gacket) 7 mm Outer diameter (jacket) 7 mm Outer diameter (jacket) 7 mm Outer diameter insulation PP Annount wives 8 User diameter insulation 1.2 mm Outer diameter insulation 1.2 mm Outer diameter insulation 1.2 mm Outer diameter insulation 1.2 5 % Shore hardness were insulation 1.2 5 % Outer diameter insulation 1.2 5 % Ingredient freeness were insulation 1.2 5 % Outer diameter insulation 1.2 5 mm² Outer diameter insulation 1.2 5 mm² Outer diameter (oberance core insulation 1.2 5 mm² Outer diameter (oberance were insulation) 1.2 5 mm² Outer diameter (oberance were in	Stranding	8 wires around Core filler twisted
Sandring Fisce Foil	Cable shielding (type)	copper braid, tinned
Filter yes wire arrangement brown, white, red, blue, pink, gray, yellow, green Cable weigh 66 g/m Material jacket PUR Shore hardness jacket 90 ± 5 Shore A Freedom from ingredients (jacket) lead-free, cadmirum-free, CFC-free, halogen-free, silicone-free Outer diameter (jacket) 7 mm Toferance outer diameter freeath) ± 5 % Material wire insulation PP Amount wires 8 Outer diameter losterance core insulation ± 5 % Shore hardness wire insulation 1.2 mm Outer diameter tolerance swire insulation 1.2 mm Outer diameter tolerance swire insulation 1.2 mm Outer diameter view insulation 1.2 mm Outer diameter tolerance swire insulation 1.2 mm Outer diameter view insulation 1.2 mm Outer diameter view insulation 1.2 mm Outer diameter view insulation 1.2 mm Outer diameter (wire view insulation) 3.2 Diameter of single wire swire insulation 1.2 mm Conductor crossection (wire) 2.2 mm	Cable shielding (coverage)	80 %
wire arrangement brown, white, red, blue, pink, gray, yellow, green (Banding	Fleece, Foil
Cable weight 66 g/m Material jacket PUR Material jacket 90.1 5 Shore A Freedom from ingredients (jacket) lead-free, cadmium-free, CFC-free, halogen-free, silicone-free Outer-diameter (jacket) 7 mm Tofferance outer diameter (sheath) 1.5 % Material wire insulation PP Amount wires B Outer diameter toferance order insulation 1,2 mm Outer diameter toferance order insulation 2.5 % Shore hardness wire insulation 70.5 Shore D Ingredient freeness wire insulation 70.5 Shore D Ingredient freeness wire insulation 8 Damateter of single wires 0,1 mm Conductor or signal wires 0,1 mm Conductor or signal wires 0,1 mm Conductor type (wire) 5 made acquire wire, bare Conductor type (wire) 5 made acquire wire, bare Conductor type (wire) 5 maded copper wire, bare Tavorsing distance (C-track) 5 m @ 25 °C horizontal Nominal voltage AC max 300 V Current load capacity min. wire 3 A <tr< td=""><td>Filler</td><td>yes</td></tr<>	Filler	yes
Material Jacket	wire arrangement	brown, white, red, blue, pink, gray, yellow, green
Shore hardness jacket 90 ± 5 Shore A	Cable weigth	66 g/m
Freedom from Ingredients (jacket) lead-free, cadmium-free, CFC-free, halogen-free, silicone-free Outer-diameter (jacket) ± 5 % Material wire insulation PP Amount wires 8 Outer diameter (behance core insulation ± 5 % Nor Andreess wire insulation 1,2 mm Outer diameter tolerance core insulation ± 5 % Shore hardness wire insulation 10 ± 5 Shore D Ingredient freeness wire insulation 10 ± 5 Shore D Ingredient freeness wire insulation 10 ± 5 Shore D Ingredient freeness wire insulation 10 ± 5 Shore D Ingredient freeness wire insulation 10 ± 5 Shore D Ingredient freeness wire insulation 10 ± 5 Shore D Ingredient freeness wire insulation 10 ± 1 Shore D Ingredient freeness wire insulation 10 ± 1 Shore D Amount strands (wire) 32 Diameter of single wires 0,1 mm Conductor crossection (wire) 9.2 Smm² Material work wire of single wires 10 Mm² Shore of Stranded copper wire, bare 15 m 22 5 T (brizontal Conductor type (wire) 3 m 25 5 T (brizontal	Material jacket	PUR
Outer-diameter (sacket) 7 mm Tolerance outer diameter (sheath) ± 5 % Material wire insulation PP Amount wires 8 Outer diameter insulation 1.2 mm Outer diameter insulation ± 5 % Shore hardness wire insulation 1.2 mm Ingredient freeness wire insulation lead-free, cadmium-free, CFC-free, halogen-free, silicone-free Amount strands (wire) 32 Diameter of single wires 0,1 mm Conductor crosssection (wire) 0,25 mm² Material conductor wire Stranded copper wire, bare Conductor type (wire) stranded copper wire, bare Taversing distance (C-track) 5 m @ 25 °C horizontal Nominal vollage AC max. 300 V Current load capacity (standard) to DIN VDE 0298-4 Current load capacity wint. wire 3 A Electrical resistance line constant wire 79 Dkm @ 20 °C AC withstand voltage (wire - shield) 2 kV @ 60 s Power frequency withstand voltage (wire - shield) 2 kV @ 60 s Min. operating temperature (static) 40 °C Max. operating tem	Shore hardness jacket	90 ± 5 Shore A
Tolerance outer diameter (sheath) ± 5 % Material wire insulation PP Amount wires 8 Outer diameter lostraines core insulation ± 5 % Shore hardness wire insulation 70 ± 5 Shore D Ingredient freeness wire insulation 80 € 5 % Amount strands (wire) 32 Diameter of single wires 0,1 mm Conductor crosssection (wire) 0,25 mm² Material conductor wire Stranded copper wire, bare Conductor type (wire) strand class 6 Traversing distance (C-track) 5 m@ 25 °C horizontal Nominal voltage AC max. 300 V Current load capacity (standard) to DIN VDE 0298-4 Current load capacity (standard) to DIN VDE 0298-4 Current load capacity (wire very) 2 kV @ 60 s Power frequency withstand voltage (wire - shield) 2 kV @ 60 s AC withstand voltage (wire - shield) 2 kV @ 60 s AC withstand voltage (wire - shield) 2 kV @ 60 s Min. operating temperature (static) 40 °C Operating temperature (with diance) 25 °C Operating temperature min.	Freedom from ingredients (jacket)	lead-free, cadmium-free, CFC-free, halogen-free, silicone-free
Material wire insulation PP Amount wires 8 Outer diameter insulation 1,2 mm Outer diameter bolerance core insulation 70 ± 5 Shore D Shore hardness wire insulation 70 ± 5 Shore D Ingredient freeness wire insulation 19 ± 5 Shore D Ingredient freeness wire insulation 19 ± 5 Shore D Amount strands (wire) 32 Diameter of single wires 0,1 mm Conductor crosssection (wire) 0,25 mm² Conductor vire Stranded copper wire, bare Conductor type (wire) strand class 6 Traversing distance (C-track) 5 m @ 25 °C horizontal Nominal voltage AC max. 300 V Current load capacity min. wire 3 A Electrical resistance line constant vire 79 Ω/m @ 20 °C AC withstand voltage (wire - wire) 2 kV @ 60 s Power frequency withstand voltage (wire - shield) 2 kV @ 60 s Min. operating temperature (static) 40 °C Max. operating temperature (fixed) 80 °C / 90 °C @ 10000 h Operation UV resistance DIN EN ISO 4992-2 A Flame resistance	Outer-diameter (jacket)	7 mm
Amount wires 8 Outer diameter insulation 1,2 mm Outer diameter insulation ± 5 % Shore hardness wire insulation 70 ± 5 Shore D Ingredient freeness wire insulation lead-free, cadmium-free, CFC-free, halogen-free, silicone-free Amount strands (wire) 32 Dameter of single wires 0,1 mm Conductor osssection (wire) 0,25 mm² Material conductor wire Stranded copper wire, bare Conductor type (wire) strand class 6 Traversing distance (C-track) 5 m @ 25 °C horizontal Nominal voltage AC max. 300 V Current load capacity (standard) 10 DIN VDE 0298-4 Current load capacity (standard) 10 DIN VDE 0298-4 Current load capacity (wire - wire) 2 kV @ 60 s Power frequency withstand voltage (wire - wire) 2 kV @ 60 s AC withstand voltage (wire - wire) 2 kV @ 60 s Min. operating temperature (static) -40 °C Max. operating temperature (static) -40 °C Max. operating temperature (wixed) 80 °C / 90 °C @ 10000 h Operation UV resistance DIN EN ISO 4892-2 A	Tolerance outer diameter (sheath)	±5%
Outer diameter insulation 1,2 mm Outer diameter tolerance core insulation ± 5 % Shore hardness wire insulation test 5 hore D Ingredient freeness wire insulation lead-free, cadmium-free, CFC-free, halogen-free, silicone-free Amount strands (wire) 32 Diameter of single wires 0,1 mm Conductor crosssection (wire) 0,25 mm² Material conductor wire Stranded copper wire, bare Conductor type (wire) strand class 6 Traversing distance (C-track) 5 m @ 25 °C horizontal Nominal voltage AC max. 300 V Current load capacity (standard) to DIN VDE 0298-4 Current load capacity min. wire 3 A Electrical resistance line constant wire 79 0/km @ 20 °C AC withstand voltage (wire - wire) 2 kV @ 60 s Max. operating temperature (static) -40 °C Max. operating temperature (fixed) 80 °C / 90 °C @ 10000 h Operation Operating temperature min. (dynamic) -25 °C Operating temperature min. (dynamic) -25 °C Operating temperature (fixed) 80 °C / 90 °C @ 100000 h Operation UV resistance	Material wire insulation	PP
Outer diameter tolerance core insulation ± 5 % Shore hardness wire insulation 70 ± 5 Shore D Ingredient freeness wire insulation lead-free, cadmium-free, CFC-free, halogen-free, silicone-free Amount strands (wire) 32 Diameter of single wires 0,1 mm Conductor crosssection (wire) 0,25 mm² Material conductor wire Stranded copper wire, bare Conductor type (wire) strand class 6 Taversing distance (C-track) 5 m @ 25 °C horizontal Nominal voltage AC max 300 V Current load capacity (standard) to DIN VDE 0298-4 Current load capacity (min. wire 3 A Electrical resistance line constant wire 79 Ω/km @ 20 °C AC withstand voltage (wire - wire) 2 kV @ 60 s Power frequency withstand voltage (wire - shield) 2 kV @ 60 s Max. operating temperature (static) 40 °C Min. operating temperature (static) 40 °C Max. operating temperature min. (dynamic) -25 °C Operating temperature min. (dynamic) -25 °C Operating temperature min. (dynamic) -25 °C Operating temperature max. (Amount wires	8
Shore hardness wire insulation 70 ± 5 Shore D Ingredient freeness wire insulation lead-free, cadmium-free, CFC-free, halogen-free, silicone-free Amount strands (wire) 32 Dameter of single wires 0,1 mm Conductor cosssection (wire) 0,25 mm² Material conductor wire Stranded copper wire, bare Conductor type (wire) strand class 6 Traversing distance (C-track) 5 m @ 25 °C horizontal Nominal voltage AC max 300 V Current load capacity (standard) to DIN VDE 0298-4 Current load capacity (standard) to DIN VDE 0298-4 Current load capacity (wire - wire) 3 A Electrical resistance line constant wire 79 Ω/km @ 20 °C AC withstand voltage (wire - wire) 2 kV @ 60 s Power frequency withstand voltage (wire - wire) 2 kV @ 60 s Min. operating temperature (static) -40 °C Max. operating temperature (static) 40 °C Max. operating temperature (static) 80 °C / 90 °C @ 10000 h Operation UV resistance DIN EN ISO 4892-2 A Flame resistance IEC 60332-2-2 UL 1581 § 1100 FT2 UL 1581 § 1090	Outer diameter insulation	1,2 mm
Ingredient freeness wire insulation lead-free, cadmium-free, CFC-free, halogen-free, silicone-free Amount strands (wire) 32 Diameter of single wires 0,1 mm Conductor crosssection (wire) 0,25 mm² Material conductor wire Stranded copper wire, bare Conductor type (wire) strand class 6 Traversing distance (C-track) 5 m @ 25 °C horizontal Nominal voltage AC max. 300 V Current load capacity (standard) to DIN VDE 0298-4 Current load capacity (standard) to DIN VDE 0298-4 Current load capacity (wire - wire) 2 kV @ 60 s Electrical resistance line constant wire 79 \(\Omega \text{Chr} \) @ 0 s Power frequency withstand voltage (wire - wire) 2 kV @ 60 s AC withstand voltage (wire - shield) 2 kV @ 60 s Min. operating temperature (static) 40 °C Max. operating temperature (static) 80 °C / 90 °C @ 10000 h Operation Operating temperature max. (dynamic) 25 °C Operating temperature max. (dynamic) 80 °C / 90 °C @ 10000 h Operation UV resistance DINE NISO 4892-2 A Flame resistance Good, application-related testing Gasoline resistance Good, application-related testing Gasoline resistance Good, application-related testing Bending radius (fixed) 5 x Outer diameter Enveloped (C-track) 5 Mio. @ 25 °C No. of torsion cycles 2 Mio. Torsion stress ± 30 °/m	Outer diameter tolerance core insulation	± 5 %
Amount strands (wire) 32 Diameter of single wires 0,1 mm Conductor crosssection (wire) 0,25 mm² Material conductor wire Stranded copper wire, bare Conductor type (wire) strand class 6 Traversing distance (C-track) 5 m @ 25 °C horizontal Nominal voltage AC max. 300 V Current load capacity (standard) to DIN VDE 0298-4 Current load capacity min. wire 3 A Electrical resistance line constant wire 79 Ω/km @ 20 °C AC withstand voltage (wire - wire) 2 kV @ 60 s Power frequency withstand voltage (wire - shield) 2 kV @ 60 s AC withstand voltage (wire - shield) 2 kV @ 60 s Min. operating temperature (static) 40 °C Max. operating temperature (static) 40 °C Max. operating temperature (fixed) 80 °C / 90 °C @ 10000 h Operation UV resistance DIN EN ISO 4892.2 A Flame resistance IEC 60332-2-2 UL 1581 § 1100 FT2 UL 1581 § 1090 chemical resistance Good, application-related testing Gasoline resistance Good, application-related testing Gil resistance	Shore hardness wire insulation	70 ± 5 Shore D
Diameter of single wires 0,1 mm Conductor crosssection (wire) 0,25 mm² Material conductor wire Stranded copper wire, bare Conductor type (wire) strand class 6 Traversing distance (C-track) 5 m @ 25 °C horizontal Nominal voltage AC max. 300 V Current load capacity (standard) to DIN VDE 0298-4 Current load capacity min. wire 3 A Electrical resistance line constant wire 79 Ω/km @ 20 °C AC withstand voltage (wire - wire) 2 kV @ 60 s Power frequency withstand voltage (wire - shield) 2 kV @ 60 s AC withstand voltage (wire - shield) 2 kV @ 60 s Min. operating temperature (static) -40 °C Max. operating temperature (fixed) 80 °C / 90 °C @ 10000 h Operation Operating temperature min. (dynamic) -25 °C Operating temperature max. (dynamic) 80 °C / 90 °C @ 10000 h Operation UV resistance IEC 60332-2-2 UL 1581 § 1100 FT2 UL 1581 § 1090 chemical resistance Good, application-related testing Gasoline resistance Good, application-related testing DIN EN 60811-404 Bending radius (fixed) 5 × Outer	Ingredient freeness wire insulation	lead-free, cadmium-free, CFC-free, halogen-free, silicone-free
Conductor crosssection (wire) O,25 mm² Material conductor wire Stranded copper wire, bare Conductor type (wire) strand class 6 Traver sing distance (C-track) 5 m @ 25 °C horizontal Nominal voltage AC max. 300 V Current load capacity (standard) to DIN VDE 0298-4 Current load capacity min. wire 3 A Electrical resistance line constant wire 79 C/km @ 20 °C AC withstand voltage (wire - wire) 2 kV @ 60 s Power frequency withstand voltage (wire - jacket) 2 kV @ 60 s AC withstand voltage (wire - shield) 2 kV @ 60 s Min. operating temperature (stade) 80 °C / 90 °C @ 10000 h Operating Operating temperature (stade) 80 °C / 90 °C @ 10000 h Operation UV resistance DIN EN ISO 4892-2 A Flame resistance LEC 60332-2-2 UL 1581 § 1100 FT2 UL 1581 § 1090 chemical resistance Good, application-related testing Gasoline resistance Good, application-related testing Gasoline resistance Good, application-related testing Bending radius (fixed) 5 m(a) @ 25 °C No. of torsion cycles ± 30 °/m	Amount strands (wire)	32
Material conductor wire Stranded copper wire, bare Conductor type (wire) strand class 6 Traversing distance (C-track) 5 m @ 25 °C horizontal Nominal voltage AC max. 300 V Current load capacity (standard) to DIN VDE 0298-4 Current load capacity (standard) to DIN VDE 0298-4 Electrical resistance line constant wire 79 Ω/km @ 20 °C AC withstand voltage (wire - wire) 2 kV @ 60 s Power frequency withstand voltage (wire - lack) 2 kV @ 60 s AC withstand voltage (wire - shield) 2 kV @ 60 s AC withstand voltage (wire - shield) 2 kV @ 60 s Min. operating temperature (fixed) 80 °C / 90 °C @ 10000 h Operation Operating temperature min. (dynamic) -25 °C Operating temperature max. (dynamic) 80 °C / 90 °C @ 10000 h Operation UV resistance DIN EN ISO 4892-2 A Flame resistance IEC 60332-2-2 UL 1581 § 1100 FT2 UL 1581 § 1090 chemical resistance Good, application-related testing Gasoline resistance Good, application-related testing Bending radius (fixed) 5 x Outer diameter Bending radius (fixed) 5 x Outer diameter Travel speed (C-track) 5 Mio. 25 °C No. of torsion cycles 2 Mio. Torsion stress ± 30 °/m	Diameter of single wires	0,1 mm
Conductor type (wire) strand class 6 Traversing distance (C-track) 5 m @ 25 °C horizontal Nominal voltage AC max. 300 V Current load capacity (standard) to DIN VDE 0298-4 Current load capacity min. wire 3 A Electrical resistance line constant wire 79 Ω/km @ 20 °C AC withstand voltage (wire - wire) 2 kV @ 60 s Power frequency withstand voltage (wire - jacket) 2 kV @ 60 s AC withstand voltage (wire - shield) 2 kV @ 60 s Min. operating temperature (fixed) 80 °C / 90 °C @ 10000 h Operation Operating temperature min. (dynamic) -25 °C Operating temperature max. (dynamic) 80 °C / 90 °C @ 10000 h Operation UV resistance DIN EN ISO 4892-2 A Flame resistance IEC 60332-2-2 UL 1581 § 1100 FT2 UL 1581 § 1090 chemical resistance Good, application-related testing Gasoline resistance Good, application-related testing Oil resistance Good, application-related testing DIN EN 60811-404 Bending radius (fixed) 5 x Outer diameter Travel speed (C-track) 5 Mio. @ 25 °C No. of torsion cycles 2 Mio. Torsion stress ± 30 °/m	Conductor crosssection (wire)	0,25 mm ²
Traversing distance (C-track) 5 m @ 25 °C horizontal Nominal voltage AC max. 300 V Current load capacity (standard) to DIN VDE 0298-4 Current load capacity min. wire 3 A Electrical resistance line constant wire 79 Ω/km @ 20 °C AC withstand voltage (wire - wire) 2 kV @ 60 s Power frequency withstand voltage (wire - shield) 2 kV @ 60 s AC withstand voltage (wire - shield) 2 kV @ 60 s Min. operating temperature (static) -40 °C Max. operating temperature (fixed) 80 °C / 90 °C @ 10000 h Operation Operating temperature min. (dynamic) -25 °C Operating temperature max. (dynamic) 80 °C / 90 °C @ 10000 h Operation UV resistance DIN EN ISO 4892-2 A Flame resistance IEC 60332-2-2 UL 1581 § 1100 FT2 UL 1581 § 1090 chemical resistance Good, application-related testing Gasoline resistance Good, application-related testing Oil resistance Good, application-related testing DIN EN 60811-404 Bending radius (fixed) 5 x Outer diameter Travel speed (C-track) 5 Mio. @ 25 °C No. of torsion cycles 2 Mio. Torsion stress ± 30 °/m	Material conductor wire	Stranded copper wire, bare
Nominal voltage AC max. 300 V Current load capacity (standard) to DIN VDE 0298-4 Current load capacity min. wire 3 A Electrical resistance line constant wire 79 Ω/km @ 20 °C AC withstand voltage (wire - wire) 2 kV @ 60 s Power frequency withstand voltage (wire - shield) 2 kV @ 60 s AC withstand voltage (wire - shield) 2 kV @ 60 s AC withstand voltage (wire - shield) 2 kV @ 60 s Min. operating temperature (static) -40 °C Max. operating temperature (fixed) 80 °C / 90 °C @ 10000 h Operation Operating temperature min. (dynamic) -25 °C Operating temperature max. (dynamic) 80 °C / 90 °C @ 10000 h Operation UV resistance DIN EN ISO 4892-2 A Flame resistance IEC 60332-2-2 UL 1581 § 1100 FT2 UL 1581 § 1090 chemical resistance Good, application-related testing Gasoline resistance Good, application-related testing Oil resistance Good, application-related testing DIN EN 60811-404 Bending radius (fixed) 5 x Outer diameter Bending radius (dynamic) 10 x Outer diameter Travel speed (C-track) 5 Mio. @ 25 °C No. of torsion cycles 2 Mio. Torsion stress ± 30 °/m	Conductor type (wire)	strand class 6
Current load capacity (standard) to DIN VDE 0298-4 Current load capacity min. wire 3 A Electrical resistance line constant wire 79 Ω/km @ 20 °C AC withstand voltage (wire - wire) 2 kV @ 60 s Power frequency withstand voltage (wire - jacket) 2 kV @ 60 s AC withstand voltage (wire - shield) 2 kV @ 60 s Min. operating temperature (static) -40 °C Max. operating temperature (fixed) 80 °C / 90 °C @ 10000 h Operation Operating temperature min. (dynamic) -25 °C Operating temperature max. (dynamic) 80 °C / 90 °C @ 10000 h Operation UV resistance DIN EN ISO 4892-2 A Flame resistance IEC 60332-22-2 UL 1581 § 1100 FT2 UL 1581 § 1090 chemical resistance Good, application-related testing Gasoline resistance Good, application-related testing Oil resistance Good, application-related testing DIN EN 60811-404 Bending radius (fixed) 5 x Outer diameter Bending radius (dynamic) 10 x Outer diameter Travel speed (C-track) 5 Mio. @ 25 °C No. of torsion cycles 2 Mio. Torsion stress ± 30 °/m	Traversing distance (C-track)	5 m @ 25 °C horizontal
Current load capacity min. wire 3 A Electrical resistance line constant wire 79 Ω/km @ 20 °C AC withstand voltage (wire - wire) 2 kV @ 60 s Power frequency withstand voltage (wire - shield) 2 kV @ 60 s AC withstand voltage (wire - shield) 2 kV @ 60 s Min. operating temperature (static) -40 °C Max. operating temperature (fixed) 80 °C / 90 °C @ 10000 h Operation Operating temperature min. (dynamic) -25 °C Operating temperature max. (dynamic) 80 °C / 90 °C @ 10000 h Operation UV resistance DIN EN ISO 4892-2 A Flame resistance IEC 60332-2-2 UL 1581 § 1100 FT2 UL 1581 § 1090 chemical resistance Good, application-related testing Gasoline resistance Good, application-related testing Oil resistance Good, application-related testing DIN EN 60811-404 Bending radius (fixed) 5 x Outer diameter Bending radius (dynamic) 10 x Outer diameter Travel speed (C-track) 5 Mio. @ 25 °C No. of torsion cycles 2 Mio. Torsion stress ± 30 °/m	Nominal voltage AC max.	300 V
Electrical resistance line constant wire 79 Ω/km @ 20 °C AC withstand voltage (wire - wire) 2 kV @ 60 s Power frequency withstand voltage (wire - jacket) 2 kV @ 60 s AC withstand voltage (wire - shield) 2 kV @ 60 s Min. operating temperature (static) -40 °C Max. operating temperature (fixed) 80 °C / 90 °C @ 10000 h Operation Operating temperature min. (dynamic) -25 °C Operating temperature max. (dynamic) 80 °C / 90 °C @ 10000 h Operation UV resistance DIN EN ISO 4892-2 A Flame resistance IEC 60332-2-2 UL 1581 § 1100 FT2 UL 1581 § 1090 chemical resistance Good, application-related testing Gasoline resistance Good, application-related testing Oil resistance Good, application-related testing DIN EN 60811-404 Bending radius (fixed) 5 × Outer diameter Travel speed (C-track) 5 Mio. @ 25 °C No. of torsion stress ± 30 °/m	Current load capacity (standard)	to DIN VDE 0298-4
AC withstand voltage (wire - wire) Power frequency withstand voltage (wire - jacket) 2 kV @ 60 s 2 kV @ 60 s AC withstand voltage (wire - shield) 2 kV @ 60 s Min. operating temperature (static) 40 °C Max. operating temperature (fixed) 80 °C / 90 °C @ 10000 h Operation Operating temperature min. (dynamic) -25 °C Operating temperature max. (dynamic) 80 °C / 90 °C @ 10000 h Operation UV resistance DIN EN ISO 4892-2 A Flame resistance IEC 60332-2-2 UL 1581 § 1100 FT2 UL 1581 § 1090 chemical resistance Good, application-related testing Gasoline resistance Good, application-related testing Oil resistance Good, application-related testing DIN EN 60811-404 Bending radius (fixed) 5 x Outer diameter Travel speed (C-track) 5 Mio. @ 25 °C No. of torsion cycles ± 30 °/m	Current load capacity min. wire	3 A
Power frequency withstand voltage (wire - jacket) AC withstand voltage (wire - shield) AC withstand voltag	Electrical resistance line constant wire	79 Ω/km @ 20 °C
Jacket) AC withstand voltage (wire - shield) AC withstand voltage (w	AC withstand voltage (wire - wire)	2 kV @ 60 s
Min. operating temperature (static) Max. operating temperature (fixed) 80 °C / 90 °C @ 10000 h Operation Operating temperature min. (dynamic) -25 °C Operating temperature max. (dynamic) 80 °C / 90 °C @ 10000 h Operation UV resistance DIN EN ISO 4892-2 A Flame resistance IEC 60332-2-2 UL 1581 § 1100 FT2 UL 1581 § 1090 chemical resistance Good, application-related testing Gasoline resistance Good, application-related testing Oil resistance Good, application-related testing DIN EN 60811-404 Bending radius (fixed) 5 x Outer diameter Bending radius (dynamic) 10 x Outer diameter Travel speed (C-track) 5 Mio. @ 25 °C No. of torsion cycles ± 30 °/m		2 kV @ 60 s
Max. operating temperature (fixed) Operating temperature min. (dynamic) -25 °C Operating temperature max. (dynamic) 80 °C / 90 °C @ 10000 h Operation UV resistance DIN EN ISO 4892-2 A Flame resistance IEC 60332-2-2 UL 1581 § 1100 FT2 UL 1581 § 1090 chemical resistance Good, application-related testing Gasoline resistance Good, application-related testing Oil resistance Good, application-related testing DIN EN 60811-404 Bending radius (fixed) 5 x Outer diameter Bending radius (dynamic) 10 x Outer diameter Travel speed (C-track) 5 Mio. @ 25 °C No. of torsion cycles ± 30 °/m	AC withstand voltage (wire - shield)	2 kV @ 60 s
Operating temperature min. (dynamic) Operating temperature max. (dynamic) 80 °C / 90 °C @ 10000 h Operation UV resistance DIN EN ISO 4892-2 A Flame resistance IEC 60332-2-2 UL 1581 § 1100 FT2 UL 1581 § 1090 chemical resistance Good, application-related testing Gasoline resistance Good, application-related testing Oil resistance Good, application-related testing DIN EN 60811-404 Bending radius (fixed) 5 x Outer diameter Bending radius (dynamic) 10 x Outer diameter Travel speed (C-track) 5 Mio. @ 25 °C No. of torsion cycles 2 Mio. Torsion stress ± 30 °/m	Min. operating temperature (static)	-40 °C
Operating temperature max. (dynamic) 80 °C / 90 °C @ 10000 h Operation UV resistance DIN EN ISO 4892-2 A Flame resistance IEC 60332-2-2 UL 1581 § 1100 FT2 UL 1581 § 1090 chemical resistance Good, application-related testing Gasoline resistance Good, application-related testing Oil resistance Good, application-related testing DIN EN 60811-404 Bending radius (fixed) 5 x Outer diameter Bending radius (dynamic) 10 x Outer diameter Travel speed (C-track) 5 Mio. @ 25 °C No. of torsion cycles 2 Mio. Torsion stress ± 30 °/m	Max. operating temperature (fixed)	80 °C / 90 °C @ 10000 h Operation
UV resistance DIN EN ISO 4892-2 A Flame resistance IEC 60332-2-2 UL 1581 § 1100 FT2 UL 1581 § 1090 chemical resistance Good, application-related testing Gasoline resistance Good, application-related testing Oil resistance Good, application-related testing DIN EN 60811-404 Bending radius (fixed) 5 x Outer diameter Bending radius (dynamic) 10 x Outer diameter Travel speed (C-track) 5 Mio. @ 25 °C No. of torsion cycles 2 Mio. Torsion stress ± 30 °/m	Operating temperature min. (dynamic)	-25 °C
Flame resistance IEC 60332-2-2 UL 1581 § 1100 FT2 UL 1581 § 1090 chemical resistance Good, application-related testing Gasoline resistance Good, application-related testing Oil resistance Good, application-related testing DIN EN 60811-404 Bending radius (fixed) 5 x Outer diameter Bending radius (dynamic) 10 x Outer diameter Travel speed (C-track) 5 Mio. @ 25 °C No. of torsion cycles 2 Mio. Torsion stress ± 30 °/m	1 0 1 7	80 °C / 90 °C @ 10000 h Operation
chemical resistance Good, application-related testing Gasoline resistance Good, application-related testing Oil resistance Good, application-related testing DIN EN 60811-404 Bending radius (fixed) 5 x Outer diameter Bending radius (dynamic) 10 x Outer diameter Travel speed (C-track) 5 Mio. @ 25 °C No. of torsion cycles 2 Mio. Torsion stress ± 30 °/m	UV resistance	DIN EN ISO 4892-2 A
Gasoline resistance Good, application-related testing Oil resistance Good, application-related testing DIN EN 60811-404 Bending radius (fixed) 5 x Outer diameter Bending radius (dynamic) 10 x Outer diameter Travel speed (C-track) 5 Mio. @ 25 °C No. of torsion cycles 2 Mio. Torsion stress ± 30 °/m	Flame resistance	IEC 60332-2-2 UL 1581 § 1100 FT2 UL 1581 § 1090
Oil resistance Good, application-related testing DIN EN 60811-404 Bending radius (fixed) 5 x Outer diameter Bending radius (dynamic) 10 x Outer diameter Travel speed (C-track) 5 Mio. @ 25 °C No. of torsion cycles 2 Mio. Torsion stress ± 30 °/m	chemical resistance	Good, application-related testing
Bending radius (fixed) 5 x Outer diameter Bending radius (dynamic) 10 x Outer diameter Travel speed (C-track) 5 Mio. @ 25 °C No. of torsion cycles 2 Mio. Torsion stress ± 30 °/m	Gasoline resistance	Good, application-related testing
Bending radius (dynamic) 10 x Outer diameter Travel speed (C-track) 5 Mio. @ 25 °C No. of torsion cycles 2 Mio. Torsion stress ± 30 °/m	Oil resistance	Good, application-related testing DIN EN 60811-404
Travel speed (C-track) 5 Mio. @ 25 °C No. of torsion cycles 2 Mio. Torsion stress ± 30 °/m	Bending radius (fixed)	5 x Outer diameter
No. of torsion cycles 2 Mio. Torsion stress ± 30 °/m	Bending radius (dynamic)	10 x Outer diameter
Torsion stress $\pm 30 \text{ °/m}$	Travel speed (C-track)	5 Mio. @ 25 °C
	No. of torsion cycles	2 Mio.
Torsion speed 35 cycles/min	Torsion stress	± 30 °/m
	Torsion speed	35 cycles/min