

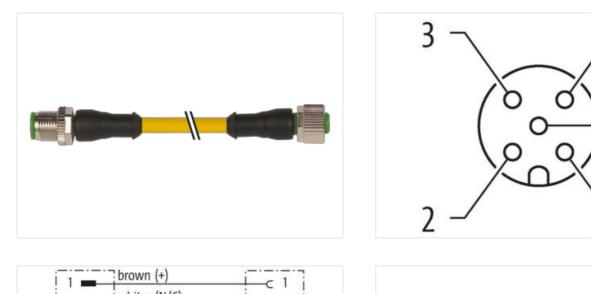
M12 male 0° / M12 female 0° A-cod.

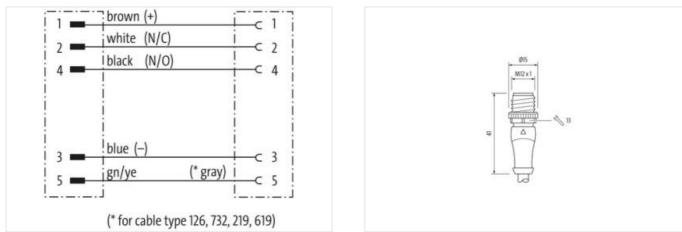
PUR 5x0.34 ye UL/CSA+drag ch. 21m

Male straight – female straight M12 – M12, 5-pole A-coded Art-No. 7005 - M12 Lite - (plastic hexagonal screw) on request Plastic housings with good resistance against chemicals and oils. The resistance to aggressive media should be individually tested for your application. Further details on request. Further cable lengths on request.

Link to Product

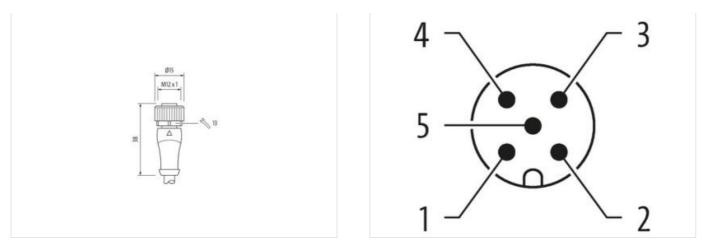
Illustration





The information in this Product-PDF has been compiled with the utmost care. Liability for the correctness completeness and topicality of the information is restricted to gross negligence. Version: 2024-05-18





Product may differ from Image



Cable length	21 m
Side 1	
Tightening torque	0,6 Nm
Mounting method	inserted, screwed
Family construction form	M12
Thread	M12 x 1
suitable for corrugated tube (internal \emptyset)	10 mm
Cable outlet	straight
Coding	А
Material	PUR
No. of poles	5
Width across flats	SW13
Degree of protection (EN IEC 60529)	IP65, IP66K, IP67
Side 2	
Tightening torque	0,6 Nm
Mounting method	inserted, screwed
Family construction form	M12
Thread	M12 x 1
suitable for corrugated tube (internal Ø)	10 mm
Cable outlet	straight
Coding	А
Material	PUR
No. of poles	5
Width across flats	SW13
Degree of protection (EN IEC 60529)	IP65, IP66K, IP67
Commercial data	
ECLASS-6.0	27279218
ECLASS-7.0	27279218
ECLASS-8.0	27279218
ECLASS-9.0	27060311
ETIM-5.0	EC001855
customs tariff number	85444290

The information in this Product-PDF has been compiled with the utmost care. Liability for the correctness completeness and topicality of the information is restricted to gross negligence. Version: 2024-05-18



GTIN	4065909057308	
Packaging unit	1	
Electrical data Supply		
Operating voltage AC max.	125 V	
Operating voltage DC max.	125 V	
Operating voltage AC (UL-listed)	30 V	
Operating voltage DC (UL-listed)	30 V	
Current operating per contact max.	4A	
Installation Connection		
Mounting set	M12 x 1	
Device protection Electrical		
Degree of protection (EN IEC 60529)	IP65, IP67, IP66K	
Additional condition protection degree	inserted, screwed	
Pollution Degree	3	
Rated surge voltage	1,5 kV	
Material group (IEC 60664-1)		
Mechanical data Material data		
Coating locking	Nickeled	
Coating of fitting	nickel plated	
Locking material	Zinc die-casting	
Material screw connection	Zinc die-casting	
Mechanical data Mounting data		
Mounting method	inserted, screwed, Shaking protection	
Environmental characteristics Climatic		
Operating temperature min.	-25 °C	
Operating temperature max.	85 °C	
Additional condition temperature range	depending on cable quality	
Important installation notes		
Note on strain relief	Protect the connectors by suitable measures from mechanical loads, e.g. by the usage of cable ties	
Note on strain relief	Protect the connectors by suitable measures from mechanical loads, e.g. by the usage of cable ties. Attention: Observe the permissible bending radii when laying cables, as the IP protection class can be	
Note on strain relief Note on bending radius		
	Attention: Observe the permissible bending radii when laying cables, as the IP protection class can be	
Note on bending radius	Attention: Observe the permissible bending radii when laying cables, as the IP protection class can be	
Note on bending radius Conformity	Attention: Observe the permissible bending radii when laying cables, as the IP protection class can be endangered by excessive bending forces.	
Note on bending radius Conformity Product standard	Attention: Observe the permissible bending radii when laying cables, as the IP protection class can be endangered by excessive bending forces.	
Note on bending radius Conformity Product standard Installation Cable	Attention: Observe the permissible bending radii when laying cables, as the IP protection class can be endangered by excessive bending forces. DIN EN 61076-2-101 (M12)	
Note on bending radius Conformity Product standard Installation Cable Cable identification	Attention: Observe the permissible bending radii when laying cables, as the IP protection class can be endangered by excessive bending forces. DIN EN 61076-2-101 (M12) 035	
Note on bending radius Conformity Product standard Installation Cable Cable identification Cable Type	Attention: Observe the permissible bending radii when laying cables, as the IP protection class can be endangered by excessive bending forces. DIN EN 61076-2-101 (M12) 035 3	
Note on bending radius Conformity Product standard Installation Cable Cable identification Cable Type Jacket Color	Attention: Observe the permissible bending radii when laying cables, as the IP protection class can be endangered by excessive bending forces. DIN EN 61076-2-101 (M12) 035 3 yellow	
Note on bending radius Conformity Product standard Installation Cable Cable identification Cable Type Jacket Color Type of Certificate	Attention: Observe the permissible bending radii when laying cables, as the IP protection class can be endangered by excessive bending forces. DIN EN 61076-2-101 (M12) 035 3 yellow cURus	
Note on bending radius Conformity Product standard Installation Cable Cable identification Cable Type Jacket Color Type of Certificate Amount stranding	Attention: Observe the permissible bending radii when laying cables, as the IP protection class can be endangered by excessive bending forces. DIN EN 61076-2-101 (M12) 035 3 yellow cURus 1	
Note on bending radius Conformity Product standard Installation Cable Cable identification Cable Type Jacket Color Type of Certificate Amount stranding Stranding	Attention: Observe the permissible bending radii when laying cables, as the IP protection class can be endangered by excessive bending forces. DIN EN 61076-2-101 (M12) 035 3 yellow cURus 1 5 wires around Core filler twisted	
Note on bending radius Conformity Product standard Installation Cable Cable identification Cable identification Cable Type Jacket Color Type of Certificate Amount stranding Stranding Filler	Attention: Observe the permissible bending radii when laying cables, as the IP protection class can be endangered by excessive bending forces. DIN EN 61076-2-101 (M12) 035 3 yellow cURus 1 5 wires around Core filler twisted yes	
Note on bending radius Conformity Product standard Installation Cable Cable identification Cable identification Cable Type Jacket Color Type of Certificate Amount stranding Stranding Filler wire arrangement	Attention: Observe the permissible bending radii when laying cables, as the IP protection class can be endangered by excessive bending forces. DIN EN 61076-2-101 (M12) 035 3 yellow cURus 1 5 wires around Core filler twisted yes brown, black, blue, white, green-yellow	
Note on bending radius Conformity Product standard Installation Cable Cable identification Cable identification Cable Type Jacket Color Type of Certificate Amount stranding Stranding Filler wire arrangement Cable weigth	Attention: Observe the permissible bending radii when laying cables, as the IP protection class can be endangered by excessive bending forces. DIN EN 61076-2-101 (M12) 035 3 yellow cURus 1 5 wires around Core filler twisted yes brown, black, blue, white, green-yellow 41,8 g/m	
Note on bending radius Conformity Product standard Installation Cable Cable identification Cable Type Jacket Color Type of Certificate Amount stranding Stranding Filler wire arrangement Cable weigth Material jacket	Attention: Observe the permissible bending radii when laying cables, as the IP protection class can be endangered by excessive bending forces. DIN EN 61076-2-101 (M12) 035 3 yellow cURus 1 5 wires around Core filler twisted yes brown, black, blue, white, green-yellow 41,8 g/m PUR	
Note on bending radius Conformity Product standard Installation Cable Cable identification Cable identification Cable Type Jacket Color Type of Certificate Amount stranding Stranding Filler wire arrangement Cable weigth Material jacket Shore hardness jacket	Attention: Observe the permissible bending radii when laying cables, as the IP protection class can be endangered by excessive bending forces. DIN EN 61076-2-101 (M12) 035 3 yellow cURus 1 5 wires around Core filler twisted yes brown, black, blue, white, green-yellow 41,8 g/m PUR 90 ± 5 Shore A	
Note on bending radius Conformity Product standard Installation Cable Cable identification Cable identification Cable Type Jacket Color Type of Certificate Amount stranding Stranding Filler wire arrangement Cable weigth Material jacket Shore hardness jacket Freedom from ingredients (jacket)	Attention: Observe the permissible bending radii when laying cables, as the IP protection class can be endangered by excessive bending forces. DIN EN 61076-2-101 (M12) 035 3 yellow cURus 1 5 wires around Core filler twisted yes brown, black, blue, white, green-yellow 41,8 g/m PUR 90 ± 5 Shore A lead-free, cadmium-free, CFC-free, halogen-free, silicone-free	
Note on bending radius Conformity Product standard Installation Cable Cable identification Cable identification Cable Type Jacket Color Type of Certificate Amount stranding Stranding Filler wire arrangement Cable weigth Material jacket Shore hardness jacket Freedom from ingredients (jacket) Outer-diameter (jacket)	Attention: Observe the permissible bending radii when laying cables, as the IP protection class can be endangered by excessive bending forces. DIN EN 61076-2-101 (M12) 035 3 yellow cURus 1 5 wires around Core filler twisted yes brown, black, blue, white, green-yellow 41,8 g/m PUR 90 ± 5 Shore A lead-free, cadmium-free, CFC-free, halogen-free, silicone-free 4,8 mm	
Note on bending radius Conformity Product standard Installation Cable Cable identification Cable identification Cable Type Jacket Color Type of Certificate Amount stranding Stranding Filler wire arrangement Cable weigth Material jacket Shore hardness jacket Freedom from ingredients (jacket) Outer-diameter (jacket) Tolerance outer diameter (sheath)	Attention: Observe the permissible bending radii when laying cables, as the IP protection class can be endangered by excessive bending forces. DIN EN 61076-2-101 (M12) 035 3 yellow cURus 1 5 wires around Core filler twisted yes brown, black, blue, white, green-yellow 41,8 g/m PUR 90 ± 5 Shore A lead-free, cadmium-free, CFC-free, halogen-free, silicone-free 4,8 mm ± 5 %	
Note on bending radius Conformity Product standard Installation Cable Cable identification Cable identification Cable Type Jacket Color Type of Certificate Amount stranding Stranding Filler wire arrangement Cable weigth Material jacket Shore hardness jacket Freedom from ingredients (jacket) Outer-diameter (jacket) Tolerance outer diameter (sheath) Material wire insulation	Attention: Observe the permissible bending radii when laying cables, as the IP protection class can be endangered by excessive bending forces. DIN EN 61076-2-101 (M12) 035 3 yellow cURus 1 5 wires around Core filler twisted yes brown, black, blue, white, green-yellow 41,8 g/m PUR 90 ± 5 Shore A lead-free, cadmium-free, CFC-free, halogen-free, silicone-free 4,8 mm ± 5 % PP	

The information in this Product-PDF has been compiled with the utmost care. Liability for the correctness completeness and topicality of the information is restricted to gross negligence. Version: 2024-05-18



Outer diameter tolerance core insulation	± 5 %	
Shore hardness wire insulation	70 ± 5 Shore D	
Ingredient freeness wire insulation	lead-free, cadmium-free, CFC-free, halogen-free, silicone-free	
Amount strands (wire)	42	
Diameter of single wires	0,1 mm	
Conductor crosssection (wire)	0,34 mm ²	
Material conductor wire	Stranded copper wire, bare	
Conductor type (wire)	strand class 6	
Traversing distance (C-track)	10 m @ 25 °C horizontal	
Nominal voltage AC max.	300 V	
Current load capacity (standard)	to DIN VDE 0298-4	
Current load capacity min. wire	4,5 A	
Electrical resistance line constant wire	57 Ω/km @ 20 °C	
AC withstand voltage (wire - wire)	2,5 kV @ 60 s	
Power frequency withstand voltage (wire - jacket)	2,5 kV @ 60 s	
Min. operating temperature (static)	-40 °C	
Max. operating temperature (fixed)	80 °C / 90 °C @ 10000 h Operation	
Operating temperature min. (dynamic)	-25 °C	
Operating temperature max. (dynamic)	80 °C / 90 °C @ 10000 h Operation	
Flame resistance	UL 1581 § 1100 FT2 IEC 60332-2-2 UL 1581 § 1090	
chemical resistance	Good, application-related testing	
Gasoline resistance	Good, application-related testing	
Oil resistance	DIN EN 60811-404 Good, application-related testing	
Bending radius (fixed)	5 x Outer diameter	
Bending radius (dynamic)	10 x Outer diameter	
Travel speed (C-track)	10 Mio. @ 25 °C	
No. of torsion cycles	2 Mio.	
Torsion stress	± 180 °/m	
Torsion speed	35 cycles/min	