

M12 male 0° / M12 female 0° A-cod.

PVC 5x0.34 bk UL/CSA 60m

Male straight – female straight M12 – M12, 5-pole

A-coded


Art-No. 7005 - M12 Lite - (plastic hexagonal screw) on request

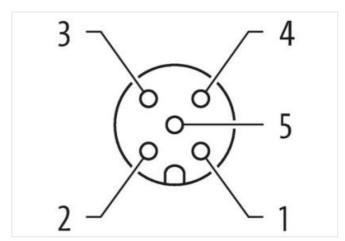
Plastic housings with good resistance against chemicals and oils.

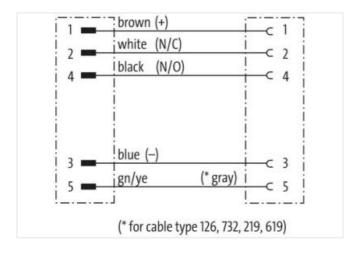
The resistance to aggressive media should be individually tested for your application. Further details on request. Further cable lengths on request.

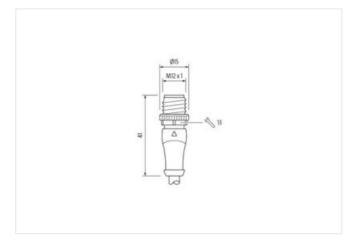
Link to Product

Illustration



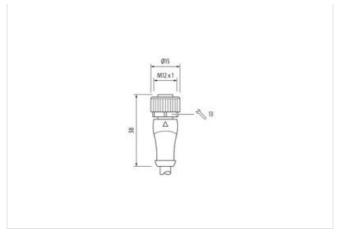


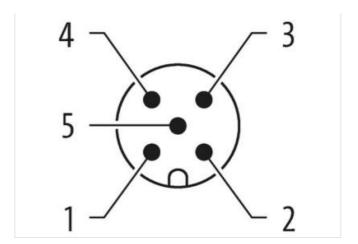






stay connected





Product may differ from Image













Cable length	60 m
Side 1	
Tightening torque	0,6 Nm
Mounting method	inserted, screwed
Family construction form	M12
Thread	M12 x 1
suitable for corrugated tube (internal Ø)	10 mm
Cable outlet	straight
Coding	A
Material	PUR
No. of poles	5
Width across flats	SW13
Degree of protection (EN IEC 60529)	IP65, IP66K, IP67
Side 2	
Tightening torque	0,6 Nm
Mounting method	inserted, screwed
Family construction form	M12
Thread	M12 x 1
suitable for corrugated tube (internal Ø)	10 mm
Cable outlet	straight
Coding	A
Material	PUR
No. of poles	5
Width across flats	SW13
Degree of protection (EN IEC 60529)	IP65, IP66K, IP67
Commercial data	
ECLASS-6.0	27279218
ECLASS-7.0	27279218
ECLASS-8.0	27279218
ECLASS-9.0	27060311
ECLASS-10.1	27060311
ECLASS-11.1	27060311



stay connected

ECLASS-12.0	27060311
ETIM-5.0	EC001855
customs tariff number	85444290
GTIN	4048879561471
Packaging unit	1
	'
Electrical data Supply	
Operating voltage AC max.	125 V
Operating voltage DC max.	125 V
Operating voltage AC (UL-listed)	30 V
Operating voltage DC (UL-listed)	30 V
Current operating per contact max.	4 A
Installation Connection	
Mounting set	M12 x 1
Device protection Electrical	
Degree of protection (EN IEC 60529)	IP65, IP67, IP66K
Additional condition protection degree	inserted, screwed
Pollution Degree	3
Rated surge voltage	1,5 kV
Material group (IEC 60664-1)	1,5 KV
	'
Mechanical data Material data	
Coating locking	Nickeled
Coating of fitting	nickel plated
Locking material	Zinc die-casting
Material screw connection	Zinc die-casting
Mechanical data Mounting data	
Mounting method	inserted, screwed, Shaking protection
Environmental characteristics Climatic	
Operating temperature min.	
- I	-25 °C
Operating temperature max.	-25 °C 85 °C
Operating temperature max.	85 °C
Operating temperature max. Additional condition temperature range Important installation notes	85 °C depending on cable quality
Operating temperature max. Additional condition temperature range	85 °C depending on cable quality Protect the connectors by suitable measures from mechanical loads, e.g. by the usage of cable ties. Attention: Observe the permissible bending radii when laying cables, as the IP protection class can be
Operating temperature max. Additional condition temperature range Important installation notes Note on strain relief Note on bending radius	85 °C depending on cable quality Protect the connectors by suitable measures from mechanical loads, e.g. by the usage of cable ties.
Operating temperature max. Additional condition temperature range Important installation notes Note on strain relief Note on bending radius Conformity	depending on cable quality Protect the connectors by suitable measures from mechanical loads, e.g. by the usage of cable ties. Attention: Observe the permissible bending radii when laying cables, as the IP protection class can be endangered by excessive bending forces.
Operating temperature max. Additional condition temperature range Important installation notes Note on strain relief Note on bending radius	85 °C depending on cable quality Protect the connectors by suitable measures from mechanical loads, e.g. by the usage of cable ties. Attention: Observe the permissible bending radii when laying cables, as the IP protection class can be
Operating temperature max. Additional condition temperature range Important installation notes Note on strain relief Note on bending radius Conformity	depending on cable quality Protect the connectors by suitable measures from mechanical loads, e.g. by the usage of cable ties. Attention: Observe the permissible bending radii when laying cables, as the IP protection class can be endangered by excessive bending forces.
Operating temperature max. Additional condition temperature range Important installation notes Note on strain relief Note on bending radius Conformity Product standard	depending on cable quality Protect the connectors by suitable measures from mechanical loads, e.g. by the usage of cable ties. Attention: Observe the permissible bending radii when laying cables, as the IP protection class can be endangered by excessive bending forces.
Operating temperature max. Additional condition temperature range Important installation notes Note on strain relief Note on bending radius Conformity Product standard Installation Cable	depending on cable quality Protect the connectors by suitable measures from mechanical loads, e.g. by the usage of cable ties. Attention: Observe the permissible bending radii when laying cables, as the IP protection class can be endangered by excessive bending forces. DIN EN 61076-2-101 (M12)
Operating temperature max. Additional condition temperature range Important installation notes Note on strain relief Note on bending radius Conformity Product standard Installation Cable wire arrangement	85 °C depending on cable quality Protect the connectors by suitable measures from mechanical loads, e.g. by the usage of cable ties. Attention: Observe the permissible bending radii when laying cables, as the IP protection class can be endangered by excessive bending forces. DIN EN 61076-2-101 (M12) brown, black, blue, white, green-yellow
Operating temperature max. Additional condition temperature range Important installation notes Note on strain relief Note on bending radius Conformity Product standard Installation Cable wire arrangement Cable identification	85 °C depending on cable quality Protect the connectors by suitable measures from mechanical loads, e.g. by the usage of cable ties. Attention: Observe the permissible bending radii when laying cables, as the IP protection class can be endangered by excessive bending forces. DIN EN 61076-2-101 (M12) brown, black, blue, white, green-yellow 615
Operating temperature max. Additional condition temperature range Important installation notes Note on strain relief Note on bending radius Conformity Product standard Installation Cable wire arrangement Cable identification Cable Type	depending on cable quality Protect the connectors by suitable measures from mechanical loads, e.g. by the usage of cable ties. Attention: Observe the permissible bending radii when laying cables, as the IP protection class can be endangered by excessive bending forces. DIN EN 61076-2-101 (M12) brown, black, blue, white, green-yellow 615
Operating temperature max. Additional condition temperature range Important installation notes Note on strain relief Note on bending radius Conformity Product standard Installation Cable wire arrangement Cable identification Cable Type Jacket Color	85 °C depending on cable quality Protect the connectors by suitable measures from mechanical loads, e.g. by the usage of cable ties. Attention: Observe the permissible bending radii when laying cables, as the IP protection class can be endangered by excessive bending forces. DIN EN 61076-2-101 (M12) brown, black, blue, white, green-yellow 615 1 black
Operating temperature max. Additional condition temperature range Important installation notes Note on strain relief Note on bending radius Conformity Product standard Installation Cable wire arrangement Cable identification Cable Type Jacket Color Type of Certificate	depending on cable quality Protect the connectors by suitable measures from mechanical loads, e.g. by the usage of cable ties. Attention: Observe the permissible bending radii when laying cables, as the IP protection class can be endangered by excessive bending forces. DIN EN 61076-2-101 (M12) brown, black, blue, white, green-yellow 615 1 black cURus
Operating temperature max. Additional condition temperature range Important installation notes Note on strain relief Note on bending radius Conformity Product standard Installation Cable wire arrangement Cable identification Cable Type Jacket Color Type of Certificate Amount stranding	depending on cable quality Protect the connectors by suitable measures from mechanical loads, e.g. by the usage of cable ties. Attention: Observe the permissible bending radii when laying cables, as the IP protection class can be endangered by excessive bending forces. DIN EN 61076-2-101 (M12) brown, black, blue, white, green-yellow 615 1 black cURus 1
Operating temperature max. Additional condition temperature range Important installation notes Note on strain relief Note on bending radius Conformity Product standard Installation Cable wire arrangement Cable identification Cable Type Jacket Color Type of Certificate Amount stranding Stranding	depending on cable quality Protect the connectors by suitable measures from mechanical loads, e.g. by the usage of cable ties. Attention: Observe the permissible bending radii when laying cables, as the IP protection class can be endangered by excessive bending forces. DIN EN 61076-2-101 (M12) brown, black, blue, white, green-yellow 615 1 black cURus 1 5 wires around Core filler twisted
Operating temperature max. Additional condition temperature range Important installation notes Note on strain relief Note on bending radius Conformity Product standard Installation Cable wire arrangement Cable identification Cable Type Jacket Color Type of Certificate Amount stranding Stranding Filler	depending on cable quality Protect the connectors by suitable measures from mechanical loads, e.g. by the usage of cable ties. Attention: Observe the permissible bending radii when laying cables, as the IP protection class can be endangered by excessive bending forces. DIN EN 61076-2-101 (M12) brown, black, blue, white, green-yellow 615 1 black cURus 1 5 wires around Core filler twisted yes
Operating temperature max. Additional condition temperature range Important installation notes Note on strain relief Note on bending radius Conformity Product standard Installation Cable wire arrangement Cable identification Cable Type Jacket Color Type of Certificate Amount stranding Stranding Filler wire arrangement	depending on cable quality Protect the connectors by suitable measures from mechanical loads, e.g. by the usage of cable ties. Attention: Observe the permissible bending radii when laying cables, as the IP protection class can be endangered by excessive bending forces. DIN EN 61076-2-101 (M12) brown, black, blue, white, green-yellow 615 1 black cURus 1 5 wires around Core filler twisted yes brown, black, blue, white, green-yellow
Operating temperature max. Additional condition temperature range Important installation notes Note on strain relief Note on bending radius Conformity Product standard Installation Cable wire arrangement Cable identification Cable Type Jacket Color Type of Certificate Amount stranding Stranding Filler wire arrangement Cable weigth	depending on cable quality Protect the connectors by suitable measures from mechanical loads, e.g. by the usage of cable ties. Attention: Observe the permissible bending radii when laying cables, as the IP protection class can be endangered by excessive bending forces. DIN EN 61076-2-101 (M12) brown, black, blue, white, green-yellow 615 1 black cURus 1 5 wires around Core filler twisted yes brown, black, blue, white, green-yellow 48,4 g/m
Operating temperature max. Additional condition temperature range Important installation notes Note on strain relief Note on bending radius Conformity Product standard Installation Cable wire arrangement Cable identification Cable Type Jacket Color Type of Certificate Amount stranding Stranding Filler wire arrangement Cable weigth Material jacket	85 °C depending on cable quality Protect the connectors by suitable measures from mechanical loads, e.g. by the usage of cable ties. Attention: Observe the permissible bending radii when laying cables, as the IP protection class can be endangered by excessive bending forces. DIN EN 61076-2-101 (M12) brown, black, blue, white, green-yellow 615 1 black cURus 1 5 wires around Core filler twisted yes brown, black, blue, white, green-yellow 48,4 g/m PVC
Operating temperature max. Additional condition temperature range Important installation notes Note on strain relief Note on bending radius Conformity Product standard Installation Cable wire arrangement Cable identification Cable Type Jacket Color Type of Certificate Amount stranding Stranding Filler wire arrangement Cable weigth Material jacket Shore hardness jacket	85 °C depending on cable quality Protect the connectors by suitable measures from mechanical loads, e.g. by the usage of cable ties. Attention: Observe the permissible bending radii when laying cables, as the IP protection class can be endangered by excessive bending forces. DIN EN 61076-2-101 (M12) brown, black, blue, white, green-yellow 615 1 black cURus 1 5 wires around Core filler twisted yes brown, black, blue, white, green-yellow 48,4 g/m PVC 85 ± 5 Shore A

The information in this Product-PDF has been compiled with the utmost care. Liability for the correctness completeness and topicality of the information is restricted to gross negligence. Version: 2024-05-20



Tolerance outer diameter (sheath)	±5%
Material wire insulation	PVC
Amount wires	5
Outer diameter insulation	1,25 mm
Outer diameter tolerance core insulation	± 5 %
Shore hardness wire insulation	45 ± 5 Shore D
Material properties wire insulation	good machinability
Ingredient freeness wire insulation	lead-free, cadmium-free, CFC-free, silicone-free
Amount strands (wire)	19
Diameter of single wires	0,15 mm
Conductor crosssection (wire)	0,34 mm²
Material conductor wire	Stranded copper wire, bare
Conductor type (wire)	Strand class 5
Nominal voltage AC max.	300 V
Current load capacity (standard)	to DIN VDE 0298-4
Current load capacity min. wire	4,5 A
Electrical resistance line constant wire	57 Ω/km @ 20 °C
AC withstand voltage (wire - wire)	2 kV @ 60 s
Power frequency withstand voltage (wire - jacket)	2 kV @ 60 s
Min. operating temperature (static)	-30 °C
Max. operating temperature (fixed)	80 °C
Operating temperature min. (dynamic)	-5 °C
Operating temperature max. (dynamic)	80 °C
UV resistance	DIN EN ISO 4892-2 A
Flame resistance	IEC 60332-2-2 UL 1581 § 1100 FT2 UL 1581 § 1090
chemical resistance	Good, application-related testing
Gasoline resistance	Good, application-related testing
Oil resistance	DIN EN 60811-404 Good, application-related testing
Bending radius (fixed)	5 x Outer diameter
Bending radius (dynamic)	10 x Outer diameter