

M12 male 0° / M12 female 0° A-cod.

PUR 5x0.34 bk UL/CSA+drag ch. 2m

Male straight – female straight M12 – M12, 5-pole

A-coded

Art-No. 7005 - M12 Lite - (plastic hexagonal screw) on request

Plastic housings with good resistance against chemicals and oils.

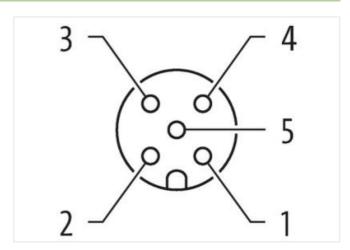
The resistance to aggressive media should be individually tested for your application. Further details on request.


Further cable lengths on request.

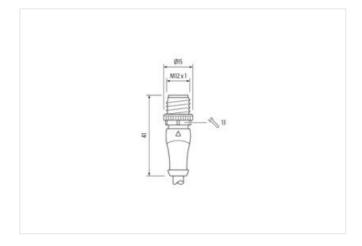
Link to Product

Illustration



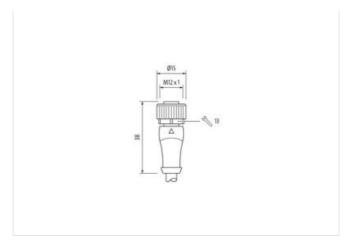


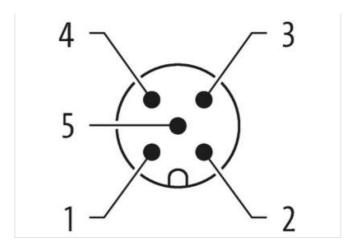






stay connected





Product may differ from Image













Cable length	2 m
Side 1	
Tightening torque	0,6 Nm
Mounting method	inserted, screwed
Family construction form	M12
Thread	M12 x 1
suitable for corrugated tube (internal Ø)	10 mm
Cable outlet	straight
Coding	A
Material	PUR
No. of poles	5
Width across flats	SW13
Degree of protection (EN IEC 60529)	IP65, IP66K, IP67
Side 2	
Tightening torque	0,6 Nm
Mounting method	inserted, screwed
Family construction form	M12
Thread	M12 x 1
suitable for corrugated tube (internal Ø)	10 mm
Cable outlet	straight
Coding	A
Material	PUR
No. of poles	5
Width across flats	SW13
Degree of protection (EN IEC 60529)	IP65, IP66K, IP67
Commercial data	
ECLASS-6.0	27279218
ECLASS-7.0	27279218
ECLASS-8.0	27279218
ECLASS-9.0	27060311
ECLASS-10.1	27060311
ECLASS-11.1	27060311



stay connected

ECLASS-12.0	27060311
ETIM-5.0	EC001855
customs tariff number	85444290
GTIN	4048879181174
Packaging unit	1
Electrical data Supply	
Operating voltage AC max.	125 V
Operating voltage DC max.	125 V
Operating voltage AC (UL-listed)	30 V
Operating voltage DC (UL-listed)	30 V
Current operating per contact max.	4 A
	7//
Installation Connection	. Was a
Mounting set	M12 x 1
Device protection Electrical	
Degree of protection (EN IEC 60529)	IP65, IP67, IP66K
Additional condition protection degree	inserted, screwed
Pollution Degree	3
Rated surge voltage	1,5 kV
Material group (IEC 60664-1)	I
Mechanical data Material data	
Coating locking	Nickeled
Coating of fitting	nickel plated
Locking material	Zinc die-casting
Material screw connection	Zinc die-casting
Mechanical data Mounting data	
Mounting method	inserted, screwed, Shaking protection
Environmental characteristics Climatic	
Operating temperature min.	-25 °C
Operating temperature max.	85 °C
Additional condition temperature range	depending on cable quality
Important installation notes	
Note on strain relief	Protect the connectors by suitable measures from mechanical loads, e.g. by the usage of cable ties.
Note on bending radius	Attention: Observe the permissible bending radii when laying cables, as the IP protection class can be endangered by excessive bending forces.
Conformity	
Product standard	DIN EN 61076-2-101 (M12)
Installation Cable	
wire arrangement	brown, black, blue, white, gray
Cable identification	732
Cable Type	3
Jacket Color	black
Type of Certificate	cURus
Amount stranding	1
Stranding	5 wires around Core filler twisted
Filler	yes
wire arrangement	brown, black, blue, white, gray
	41,8 g/m
Cable weigth	
Cable weigth Material jacket	PUR
Material jacket	PUR 90 ± 5 Shore A

Torsion speed



Material wire insulation PP Amount wires 5 Outer diameter insulation 1,25 mm Outer diameter tolerance core insulation ± 5 % Shore hardness wire insulation 70 ± 5 Shore D Ingredient freeness wire insulation lead-free, cadmium-free, CFC-free, halogen-free, silicone-free Amount strands (wire) 42 Diameter of single wires 0,1 mm Conductor crosssection (wire) 0,34 mm² Material conductor wire Stranded copper wire, bare Conductor type (wire) strand class 6 Nominal voltage AC max. 300 V Current load capacity (standard) to DIN VDE 0298-4 Current load capacity min. wire 4,5 A Electrical resistance line constant wire 57 Ω/km @ 20 °C AC withstand voltage (wire - wire) 2,5 kV @ 60 s Power frequency withstand voltage (wire - iacket) 40 °C Max. operating temperature (fixed) 80 °C / 90 °C @ 10000 h Operation Operating temperature min. (dynamic) -25 °C
Outer diameter insulation 1,25 mm Outer diameter tolerance core insulation ± 5 % Shore hardness wire insulation 70 ± 5 Shore D Ingredient freeness wire insulation lead-free, cadmium-free, CFC-free, halogen-free, silicone-free Amount strands (wire) 42 Diameter of single wires 0,1 mm Conductor crosssection (wire) 0,34 mm² Material conductor wire Stranded copper wire, bare Conductor type (wire) strand class 6 Nominal voltage AC max. 300 V Current load capacity (standard) to DIN VDE 0298-4 Current load capacity min. wire 4,5 A Electrical resistance line constant wire 57 Ω/km @ 20 °C AC withstand voltage (wire - wire) 2,5 kV @ 60 s Power frequency withstand voltage (wire - acket) 40 °C Max. operating temperature (static) 40 °C Max. operating temperature (fixed) 80 °C / 90 °C @ 10000 h Operation
Outer diameter tolerance core insulation ± 5 % Shore hardness wire insulation 70 ± 5 Shore D Ingredient freeness wire insulation lead-free, cadmium-free, CFC-free, halogen-free, silicone-free Amount strands (wire) 42 Diameter of single wires 0,1 mm Conductor crosssection (wire) 0,34 mm² Material conductor wire Stranded copper wire, bare Conductor type (wire) strand class 6 Nominal voltage AC max. 300 V Current load capacity (standard) to DIN VDE 0298-4 Current load capacity min. wire 4,5 A Electrical resistance line constant wire 57 \(\Omega / \text{km} \) \(\omega \) 00 \(\omega / \text{constant} \) AC withstand voltage (wire - wire) 2,5 kV \(\omega \) 60 \(\omega / \text{constant} \) Power frequency withstand voltage (wire - aiacket) -40 °C Max. operating temperature (fixed) 80 °C / 90 °C \(\omega \) 10000 h Operation
Shore hardness wire insulation 70 ± 5 Shore D Ingredient freeness wire insulation lead-free, cadmium-free, CFC-free, halogen-free, silicone-free Amount strands (wire) 42 Diameter of single wires 0,1 mm Conductor crosssection (wire) 0,34 mm² Material conductor wire Stranded copper wire, bare Conductor type (wire) strand class 6 Nominal voltage AC max. 300 V Current load capacity (standard) to DIN VDE 0298-4 Current load capacity min. wire 4,5 A Electrical resistance line constant wire 57 Ω/km @ 20 °C AC withstand voltage (wire - wire) 2,5 kV @ 60 s Power frequency withstand voltage (wire - jacket) -40 °C Max. operating temperature (static) 40 °C @ 10000 h Operation
Ingredient freeness wire insulation lead-free, cadmium-free, CFC-free, halogen-free, silicone-free Amount strands (wire) 42 Diameter of single wires 0,1 mm Conductor crosssection (wire) 0,34 mm² Material conductor wire Stranded copper wire, bare Conductor type (wire) strand class 6 Nominal voltage AC max. 300 V Current load capacity (standard) to DIN VDE 0298-4 Current load capacity min. wire 4,5 A Electrical resistance line constant wire 57 Ω/km @ 20 °C AC withstand voltage (wire - wire) 2,5 kV @ 60 s Power frequency withstand voltage (wire - jacket) Min. operating temperature (static) -40 °C Max. operating temperature (fixed) 80 °C / 90 °C @ 10000 h Operation
Amount strands (wire) 42 Diameter of single wires 0,1 mm Conductor crosssection (wire) 0,34 mm² Material conductor wire Stranded copper wire, bare Conductor type (wire) strand class 6 Nominal voltage AC max. 300 V Current load capacity (standard) to DIN VDE 0298-4 Current load capacity min. wire 4,5 A Electrical resistance line constant wire 57 Ω/km @ 20 °C AC withstand voltage (wire - wire) 2,5 kV @ 60 s Power frequency withstand voltage (wire - igiacket) Min. operating temperature (static) 40 °C Max. operating temperature (fixed) 80 °C / 90 °C @ 10000 h Operation
Diameter of single wires O,1 mm Conductor crosssection (wire) O,34 mm² Material conductor wire Stranded copper wire, bare Conductor type (wire) strand class 6 Nominal voltage AC max. 300 V Current load capacity (standard) to DIN VDE 0298-4 Current load capacity min. wire 4,5 A Electrical resistance line constant wire 57 Ω/km @ 20 °C AC withstand voltage (wire - wire) 2,5 kV @ 60 s Power frequency withstand voltage (wire - giacket) Min. operating temperature (static) -40 °C Max. operating temperature (fixed) 80 °C / 90 °C @ 10000 h Operation
Conductor crosssection (wire) Material conductor wire Stranded copper wire, bare Conductor type (wire) strand class 6 Nominal voltage AC max. 300 V Current load capacity (standard) to DIN VDE 0298-4 Current load capacity min. wire 4,5 A Electrical resistance line constant wire 57 Ω/km @ 20 °C AC withstand voltage (wire - wire) 2,5 kV @ 60 s Power frequency withstand voltage (wire - jacket) Min. operating temperature (static) 40 °C Max. operating temperature (fixed) 9,34 mm² Stranded copper wire, bare 50 C N O V 60 S
Material conductor wire Stranded copper wire, bare Conductor type (wire) strand class 6 Nominal voltage AC max. 300 V Current load capacity (standard) Current load capacity min. wire 4,5 A Electrical resistance line constant wire AC withstand voltage (wire - wire) Power frequency withstand voltage (wire - jacket) Min. operating temperature (static) Stranded copper wire, bare strand class 6 Nominal voltage (AC max. 300 V to DIN VDE 0298-4 4,5 A Electrical resistance line constant wire 57 Ω/km @ 20 °C 2,5 kV @ 60 s 2,5 kV @ 60 s Min. operating temperature (static) 40 °C Max. operating temperature (fixed) 80 °C / 90 °C @ 10000 h Operation
Conductor type (wire) strand class 6 Nominal voltage AC max. 300 V Current load capacity (standard) to DIN VDE 0298-4 Current load capacity min. wire 4,5 A Electrical resistance line constant wire 57 Ω/km @ 20 °C AC withstand voltage (wire - wire) 2,5 kV @ 60 s Power frequency withstand voltage (wire - jacket) 2,5 kV @ 60 s Min. operating temperature (static) -40 °C Max. operating temperature (fixed) 80 °C / 90 °C @ 10000 h Operation
Nominal voltage AC max. 300 V Current load capacity (standard) to DIN VDE 0298-4 Current load capacity min. wire 4,5 A Electrical resistance line constant wire 57 \(\Omega/km \) \(\omega 20 \cdot \text{C} \) AC withstand voltage (wire - wire) 2,5 kV \(\omega 60 \text{ s} \) Power frequency withstand voltage (wire - aicket) Min. operating temperature (static) -40 \(\cdot \text{C} \) Max. operating temperature (fixed) 80 \(\cdot \cdot \text{C} \) \(\omega 00000 h \text{ Operation} \)
Current load capacity (standard) to DIN VDE 0298-4 Current load capacity min. wire 4,5 A Electrical resistance line constant wire 57 Ω/km @ 20 °C AC withstand voltage (wire - wire) 2,5 kV @ 60 s Power frequency withstand voltage (wire - jacket) 2,5 kV @ 60 s Min. operating temperature (static) -40 °C Max. operating temperature (fixed) 80 °C / 90 °C @ 10000 h Operation
Current load capacity min. wire 4,5 A Electrical resistance line constant wire 57 Ω/km @ 20 °C AC withstand voltage (wire - wire) 2,5 kV @ 60 s Power frequency withstand voltage (wire - jacket) 2,5 kV @ 60 s Min. operating temperature (static) -40 °C Max. operating temperature (fixed) 80 °C / 90 °C @ 10000 h Operation
Electrical resistance line constant wire 57 Ω/km @ 20 °C AC withstand voltage (wire - wire) 2,5 kV @ 60 s Power frequency withstand voltage (wire - jacket) 2,5 kV @ 60 s Min. operating temperature (static) -40 °C Max. operating temperature (fixed) 80 °C / 90 °C @ 10000 h Operation
AC withstand voltage (wire - wire) 2,5 kV @ 60 s Power frequency withstand voltage (wire - jacket) 2,5 kV @ 60 s Min. operating temperature (static) 40 °C Max. operating temperature (fixed) 80 °C / 90 °C @ 10000 h Operation
Power frequency withstand voltage (wire - 2,5 kV @ 60 s Min. operating temperature (static) -40 °C Max. operating temperature (fixed) 80 °C / 90 °C @ 10000 h Operation
Jacket) 2,5 kV @ 60 s Min. operating temperature (static) 40 °C Max. operating temperature (fixed) 80 °C / 90 °C @ 10000 h Operation
Max. operating temperature (fixed) 80 °C / 90 °C @ 10000 h Operation
Operating temperature min. (dynamic) -25 °C
Operating temperature max. (dynamic) 80 °C / 90 °C @ 10000 h Operation
UV resistance DIN EN ISO 4892-2 A
Flame resistance UL 1581 § 1090 UL 1581 § 1100 FT2 IEC 60332-2-2
chemical resistance Good, application-related testing
Gasoline resistance Good, application-related testing
Oil resistance DIN EN 60811-404 Good, application-related testing
Bending radius (fixed) 5 x Outer diameter
Bending radius (dynamic) 10 x Outer diameter
No. of bending cycles (C-track) 10 Mio. @ 25 °C
Traversing distance (C-track) 10 m @ 25 °C horizontal
Travel speed (C-track) 3 m/s @ 25 °C
No. of torsion cycles 2 Mio.
Torsion stress ± 180 °/m

35 cycles/min