

## M12 male 90° / M12 female 90° A-cod. LED

PVC 3x0.34 gy UL/CSA 2m

Male 90° – female 90° M12 – M12, 3-pole

2× LED (PNP), (NPN) on request Art-No. 7005 - M12 Lite - (plastic hexagonal screw) on request

Plastic housings with good resistance against chemicals and oils.

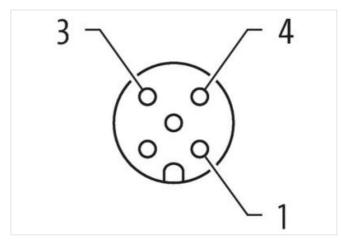
The resistance to aggressive media should be individually tested for your application. Further details on request.

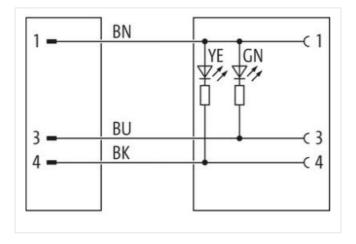
Further cable lengths on request.

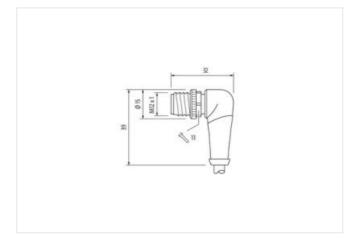
## **Link to Product**

## Illustration



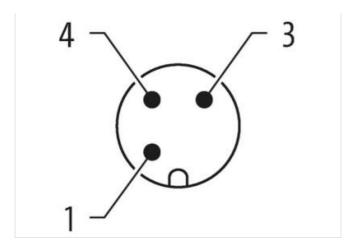


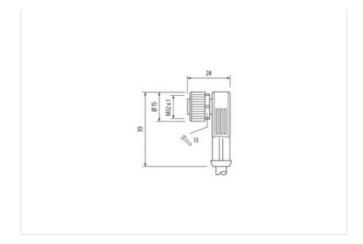






stay connected





Product may differ from Image





Side 1   Tightening torque 0,6 Nm   Mounting method inserted, screwed   Family construction form M12   Thread M12 x 1   suitable for corrugated tube (internal Ø) 10 mm   Coding A   Material PUR   Width across flats SW13   Degree of protection (EN IEC 60529) IP66K, IP67   Side 2 Tightening torque 0,6 Nm   Mounting method inserted, screwed   Family construction form M12	
Mounting method       inserted, screwed         Family construction form       M12         Thread       M12 x 1         suitable for corrugated tube (internal Ø)       10 mm         Coding       A         Material       PUR         Width across flats       SW13         Degree of protection (EN IEC 60529)       IP66K, IP67         Side 2       Tightening torque         Mounting method       inserted, screwed	
Family construction form       M12         Thread       M12 x 1         suitable for corrugated tube (internal Ø)       10 mm         Coding       A         Material       PUR         Width across flats       SW13         Degree of protection (EN IEC 60529)       IP66K, IP67         Side 2       Tightening torque         Mounting method       inserted, screwed	
Thread M12 x 1 suitable for corrugated tube (internal Ø) 10 mm  Coding A  Material PUR  Width across flats SW13  Degree of protection (EN IEC 60529) IP66K, IP67  Side 2  Tightening torque 0,6 Nm  Mounting method inserted, screwed	
suitable for corrugated tube (internal Ø) 10 mm  Coding A  Material PUR  Width across flats SW13  Degree of protection (EN IEC 60529) IP66K, IP67  Side 2  Tightening torque 0,6 Nm  Mounting method inserted, screwed	
Coding A  Material PUR  Width across flats SW13  Degree of protection (EN IEC 60529) IP66K, IP67  Side 2  Tightening torque 0,6 Nm  Mounting method inserted, screwed	
Material PUR Width across flats SW13 Degree of protection (EN IEC 60529) IP66K, IP67  Side 2 Tightening torque 0,6 Nm Mounting method inserted, screwed	
Width across flats  Degree of protection (EN IEC 60529)  Side 2  Tightening torque  0,6 Nm  Mounting method  inserted, screwed	
Degree of protection (EN IEC 60529)  Side 2  Tightening torque  0,6 Nm  Mounting method  inserted, screwed	
Tightening torque 0,6 Nm  Mounting method inserted, screwed	
Tightening torque 0,6 Nm  Mounting method inserted, screwed	
Mounting method inserted, screwed	
Family construction form M12	
Thread M12 x 1	
suitable for corrugated tube (internal $\emptyset$ ) 10 mm	
Coding A	
Material PUR	
Width across flats SW13	
Degree of protection (EN IEC 60529) IP66K, IP67	
Commercial data	
ECLASS-6.0 27061801	
customs tariff number 85444290	
Packaging unit 1	
Electrical data   Supply	
Operating voltage DC 24 V	
Operating voltage DC min. 18 V	
Operating voltage DC max. 30 V	•
Operating voltage DC max. (UL-listed) 30 V	
Current operating per contact max. 4 A	
Installation   Connection	



stay connected

Mounting set	M12 x 1
Device protection   Electrical	
Additional condition protection degree	inserted, screwed
Pollution Degree	3
Material group (IEC 60664-1)	I
Mechanical data   Material data	
Coating locking	Nickeled
Coating of fitting	nickel plated
Locking material	Zinc die-casting
Material screw connection	Zinc die-casting
Mechanical data   Mounting data	
Mounting method	inserted, screwed, Shaking protection
Environmental characteristics   Climatic	
Operating temperature min.	-25 °C
Operating temperature max.	85 °C
Additional condition temperature range	depending on cable quality
Important installation notes	
Note on strain relief	Protect the connectors by suitable measures from mechanical loads, e.g. by the usage of cable ties.
Note on bending radius	<b>Attention:</b> Observe the permissible bending radii when laying cables, as the IP protection class can be endangered by excessive bending forces.
Conformity	
Product standard	DIN EN 61076-2-101 (M12)
Installation   Cable	
Cable identification	213
Cable Type	1
Jacket Color	gray
Type of Certificate	cURus
Amount stranding	1
Stranding	3 wires twisted
wire arrangement	brown, black, blue
Cable weigth	34,1 g/m
Material jacket	PVC
Shore hardness jacket	85 ± 5 Shore A
Freedom from ingredients (jacket)	lead-free, cadmium-free, CFC-free, silicone-free
Outer-diameter (jacket)	4,6 mm
Tolerance outer diameter (sheath)	±5%
Material wire insulation	PVC
Amount wires	3
Outer diameter insulation	1,25 mm
Outer diameter tolerance core insulation	±5%
Shore hardness wire insulation	45 ± 5 Shore D
Material properties wire insulation	good machinability
Ingredient freeness wire insulation	lead-free, cadmium-free, CFC-free, silicone-free
Amount strands (wire)	19
Diameter of single wires	0,15 mm
Conductor crosssection (wire)	0,34 mm <sup>2</sup>
Material conductor wire	Stranded copper wire, bare
Conductor type (wire)	Strand class 5
Nominal voltage AC max.	300 V
Current load capacity (standard)	to DIN VDE 0298-4
Current load capacity min. wire	6 A



Electrical resistance line constant wire	57 Ω/km @ 20 °C
AC withstand voltage (wire - wire)	2 kV @ 60 s
Power frequency withstand voltage (wire - jacket)	2 kV @ 60 s
Min. operating temperature (static)	-30 °C
Max. operating temperature (fixed)	80 °C
Operating temperature min. (dynamic)	-5 °C
Operating temperature max. (dynamic)	80 °C
Flame resistance	IEC 60332-2-2   UL 1581 § 1100 FT2   UL 1581 § 1090
chemical resistance	Good, application-related testing
Gasoline resistance	Good, application-related testing
Oil resistance	Good, application-related testing   DIN EN 60811-404
Bending radius (fixed)	5 x Outer diameter
Bending radius (dynamic)	10 x Outer diameter