

## M12 male 0° / M8 female 0° A-cod.

PVC 4x0.25 bk UL/CSA 0.3m

Male straight - female straight

M12-M8, 4-pole

Art-No. 7005 - M12/M8 Lite - (plastic hexagonal screw) on request

with cable sleeves


Plastic housings with good resistance against chemicals and oils.

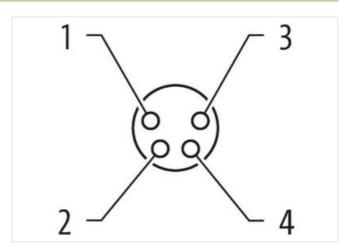
The resistance to aggressive media should be individually tested for your application. Further details on request.

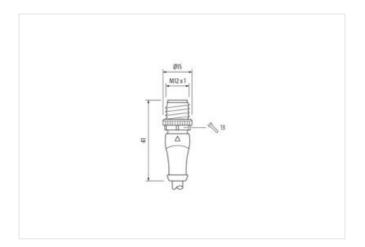
Further cable lengths on request.

## **Link to Product**

## Illustration





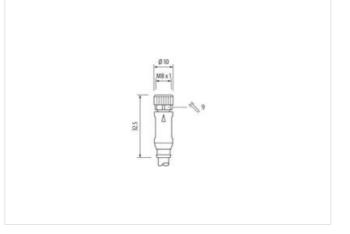






stay connected





Product may differ from Image











| Cable length                              | 0,3 m             |
|---|-------------------|
| Side 1                                    |                   |
| Tightening torque                         | 0,6 Nm            |
| Mounting method                           | inserted, screwed |
| Family construction form                  | M12               |
| Thread                                    | M12 x 1           |
| suitable for corrugated tube (internal Ø) | 10 mm             |
| Coding                                    | A                 |
| Material contact                          | Copper alloy      |
| Material                                  | PUR               |
| No. of poles                              | 4                 |
| Width across flats                        | SW13              |
| Degree of protection (EN IEC 60529)       | IP65, IP66K, IP67 |
| Side 2                                    |                   |
| Tightening torque                         | 0,4 Nm            |
| Mounting method                           | inserted, screwed |
| Family construction form                  | M8                |
| Thread                                    | M8 x 1            |
| suitable for corrugated tube (internal Ø) | 6,5 mm            |
| Coding                                    | A                 |
| Material contact                          | Copper alloy      |
| Material                                  | PUR               |
| No. of poles                              | 4                 |
| Width across flats                        | SW9               |
| Degree of protection (EN IEC 60529)       | IP65, IP66K, IP67 |
| Commercial data                           |                   |
| ECLASS-6.0                                | 27279218          |
| ECLASS-7.0                                | 27279218          |
| ECLASS-8.0                                | 27279218          |
| ECLASS-9.0                                | 27060311          |
| ECLASS-10.1                               | 27060311          |
| ECLASS-11.1                               | 27060311          |



stay connected

| ECLASS-12.0   | 27060311   |
|---|--|
| ETIM-5.0  | EC001855   |
| customs tariff number   | 85444290   |
| GTIN  | 4048879162074  |
| Packaging unit  | 1  |
| Electrical data   Supply  | ·  |
|   |  |
| Operating voltage AC max.   | 50 V   |
| Operating voltage DC max.   | 60 V   |
| Operating voltage AC (UL-listed)  | 30 V   |
| Operating voltage DC (UL-listed)  | 30 V   |
| Current operating per contact max.  | 4 A  |
| Diagnostics   |  |
| Status indication LED   | no   |
| Device protection   Electrical  |  |
| Additional condition protection degree  | inserted, screwed  |
| Pollution Degree  | 3  |
| Rated surge voltage   | 1,5 kV   |
| Material group (IEC 60664-1)  |  |
|   | ·  |
| Mechanical data   Material data   |  |
| Coating locking   | Nickeled   |
| Coating of fitting  | nickel plated  |
| Material gasket   | FKM  |
| Locking material  | Zinc die-casting   |
| Material screw connection   | Zinc die-casting   |
| Mechanical data   Mounting data   |  |
| Mounting method   | inserted, screwed, Shaking protection  |
| Environmental characteristics   Climatic  |  |
| Operating temperature min.  | -25 °C   |
| Operating temperature max.  | 85 °C  |
| Additional condition temperature range  | depending on cable quality   |
| Important installation notes  |  |
| Note on strain relief   | Protect the connectors by suitable measures from mechanical loads, e.g. by the usage of cable ties.    |
| Note on bending radius  | Attention: Observe the permissible bending radii when laying cables, as the IP protection class can be |
| Note on bending radius  | endangered by excessive bending forces.  |
| Conformity  |  |
| Product standard  | DIN EN 61076-2-101 (M12), DIN EN 61076-2-114 (M8)  |
| Installation   Cable  |  |
| wire arrangement  | brown, black, blue, white  |
| Cable identification  | 611  |
|   |  |
| Cable Type  | 1  |
| Cable Type Jacket Color   | 1<br>black   |
| Jacket Color  |  |
|   | black  |
| Jacket Color Type of Certificate  | black<br>cURus   |
| Jacket Color Type of Certificate Amount stranding Stranding   | black cURus 1 4 wires twisted  |
| Jacket Color Type of Certificate Amount stranding Stranding wire arrangement  | black cURus 1 4 wires twisted brown, black, blue, white  |
| Jacket Color Type of Certificate Amount stranding Stranding wire arrangement Cable weigth                                       | black cURus 1 4 wires twisted  |
| Jacket Color Type of Certificate Amount stranding Stranding wire arrangement Cable weigth Material jacket                       | black cURus 1 4 wires twisted brown, black, blue, white 34,76 g/m PVC                                  |
| Jacket Color Type of Certificate Amount stranding Stranding wire arrangement Cable weigth Material jacket Shore hardness jacket | black cURus 1 4 wires twisted brown, black, blue, white 34,76 g/m PVC 85 ± 5 Shore A                   |
| Jacket Color Type of Certificate Amount stranding Stranding wire arrangement Cable weigth Material jacket                       | black cURus 1 4 wires twisted brown, black, blue, white 34,76 g/m PVC                                  |



## stay connected

| Material wire insulation                          | PVC  |
|---|--|
| Amount wires                                      | 4  |
| Outer diameter insulation                         | 1,25 mm  |
| Outer diameter tolerance core insulation          | ± 5 %  |
| Shore hardness wire insulation                    | 45 ± 5 Shore D                                       |
| Material properties wire insulation               | good machinability                                   |
| Ingredient freeness wire insulation               | lead-free, cadmium-free, CFC-free, silicone-free     |
| Amount strands (wire)                             | 14   |
| Diameter of single wires                          | 0,15 mm  |
| Conductor crosssection (wire)                     | 0,25 mm <sup>2</sup>                                 |
| Material conductor wire                           | Stranded copper wire, bare                           |
| Conductor type (wire)                             | Strand class 5                                       |
| Nominal voltage AC max.                           | 300 V  |
| Current load capacity (standard)                  | to DIN VDE 0298-4                                    |
| Current load capacity min. wire                   | 3,6 A  |
| Electrical resistance line constant wire          | 79 Ω/km @ 20 °C                                      |
| AC withstand voltage (wire - wire)                | 2 kV @ 60 s  |
| Power frequency withstand voltage (wire - jacket) | 2 kV @ 60 s  |
| Min. operating temperature (static)               | -30 °C   |
| Max. operating temperature (fixed)                | 80 °C  |
| Operating temperature min. (dynamic)              | -5 °C  |
| Operating temperature max. (dynamic)              | 80 °C  |
| UV resistance                                     | DIN EN ISO 4892-2 A                                  |
| Flame resistance                                  | IEC 60332-2-2   UL 1581 § 1090   UL 1581 § 1100 FT2  |
| chemical resistance                               | Good, application-related testing                    |
| Gasoline resistance                               | Good, application-related testing                    |
| Oil resistance                                    | DIN EN 60811-404   Good, application-related testing |
| Bending radius (fixed)                            | 5 x Outer diameter                                   |
| Bending radius (dynamic)                          | 10 x Outer diameter                                  |