


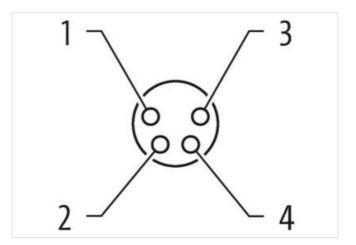
M12 male 0° / M8 female 0° A-cod. shielded

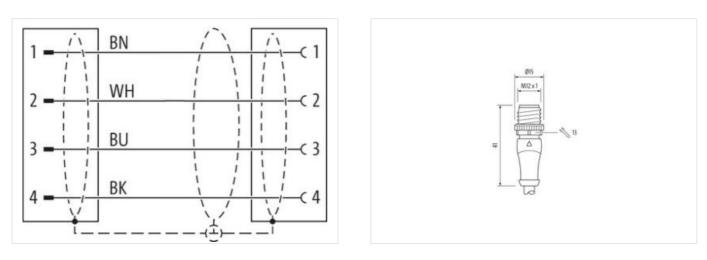
PUR 4x0.34 shielded gy UL/CSA+drag ch. 1.5m

Male straight – female straight M12 – M8, 4-pole shielded Plastic housings with good resistance against chemicals and oils. The resistance to aggressive media should be individually tested for your application. Further details on request. Further cable lengths on request.

Link to Product

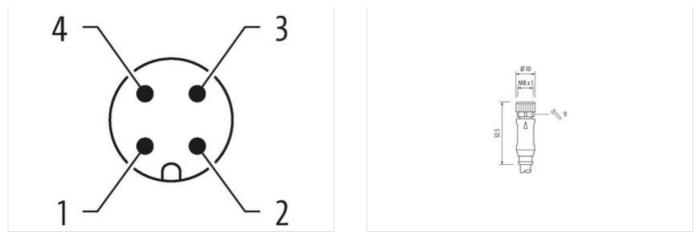






The information in this Product-PDF has been compiled with the utmost care. Liability for the correctness completeness and topicality of the information is restricted to gross negligence. Version: 2024-05-19 Murrelektronik ApS | Alexander Foss Gade 13, 1. | 9000 Aalborg | Fon +45 96 35 06 06 | Fax | shop@murrelektronik.dk | shop.murrelektronik.dk





Product may differ from Image



Cable length	1,5 m
Side 1	
Tightening torque	0,6 Nm
Mounting method	inserted, screwed
Family construction form	M12
Thread	M12 x 1
Coding	A
Material	PUR
No. of poles	4
Width across flats	SW13
Side 2	
Tightening torque	0,4 Nm
Mounting method	inserted, screwed
Family construction form	M8
Thread	M8 x 1
suitable for corrugated tube (internal \emptyset)	6,5 mm
Coding	A
Material	PUR
No. of poles	4
Width across flats	SW9
Commercial data	
ECLASS-6.0	27279218
ECLASS-6.1	27279218
ECLASS-7.0	27279218
ECLASS-8.0	27279218
ECLASS-9.0	27060311
ECLASS-10.1	27060311
ECLASS-11.1	27060311
ECLASS-12.0	27060311
ETIM-5.0	EC001855
customs tariff number	85444290
GTIN	4048879671866

The information in this Product-PDF has been compiled with the utmost care. Liability for the correctness completeness and topicality of the information is restricted to gross negligence. Version: 2024-05-19

Murrelektronik ApS | Alexander Foss Gade 13, 1. | 9000 Aalborg | Fon +45 96 35 06 06 | Fax | shop@murrelektronik.dk | shop.murrelektronik.dk



Packaging unit	1
Electrical data Supply	
Operating voltage AC max.	50 V
Operating voltage DC max.	60 V
Operating voltage AC (UL-listed)	30 V
Operating voltage DC (UL-listed)	30 V
Current operating per contact max.	4 A
Device protection Electrical	
Degree of protection (EN IEC 60529)	IP65, IP67, IP68, IP66K
Additional condition protection degree	inserted, screwed
Pollution Degree	3
Material group (IEC 60664-1)	
Mechanical data Material data	
Coating locking	Nickeled
Locking material	Zinc die-casting
Mechanical data Mounting data	-
Mounting method	inserted, screwed, Shaking protection
5	
Environmental characteristics Climatic	
Operating temperature min.	-25 °C
Operating temperature max.	85 °C
Additional condition temperature range	depending on cable quality
Important installation notes	
Note on strain relief	Protect the connectors by suitable measures from mechanical loads, e.g. by the usage of cable ties.
Note on bending radius	Attention: Observe the permissible bending radii when laying cables, as the IP protection class can be endangered by excessive bending forces.
Conformity	
Product standard	DIN EN 61076-2-101 (M12), DIN EN 61076-2-114 (M8)
Installation Cable	
Cable identification	241
Cable Type	3
Jacket Color	
	gray
Type of Certificate	gray cURus
Type of Certificate Amount stranding	
Amount stranding	cURus 1
Amount stranding Stranding	cURus 1 4 wires twisted
Amount stranding Stranding Cable shielding (type)	cURus 1 4 wires twisted copper braid, tinned
Amount stranding Stranding Cable shielding (type) Cable shielding (coverage)	cURus 1 4 wires twisted copper braid, tinned 80 %
Amount stranding Stranding Cable shielding (type) Cable shielding (coverage) Banding	cURus 1 4 wires twisted copper braid, tinned 80 % Fleece, Foil
Amount stranding Stranding Cable shielding (type) Cable shielding (coverage) Banding wire arrangement	cURus 1 4 wires twisted copper braid, tinned 80 % Fleece, Foil brown, black, blue, white
Amount stranding Stranding Cable shielding (type) Cable shielding (coverage) Banding wire arrangement Cable weigth	cURus 1 4 wires twisted copper braid, tinned 80 % Fleece, Foil brown, black, blue, white 50,6 g/m
Amount stranding Stranding Cable shielding (type) Cable shielding (coverage) Banding wire arrangement Cable weigth Material jacket	cURus 1 4 wires twisted copper braid, tinned 80 % Fleece, Foil brown, black, blue, white 50,6 g/m PUR
Amount stranding Stranding Cable shielding (type) Cable shielding (coverage) Banding wire arrangement Cable weigth Material jacket Shore hardness jacket	cURus 1 4 wires twisted copper braid, tinned 80 % Fleece, Foil brown, black, blue, white 50,6 g/m PUR 90 ± 5 Shore A lead-free, cadmium-free, CFC-free, halogen-free, silicone-free 5,3 mm
Amount stranding Stranding Cable shielding (type) Cable shielding (coverage) Banding wire arrangement Cable weigth Material jacket Shore hardness jacket Freedom from ingredients (jacket)	cURus 1 4 wires twisted copper braid, tinned 80 % Fleece, Foil brown, black, blue, white 50,6 g/m PUR 90 ± 5 Shore A lead-free, cadmium-free, CFC-free, halogen-free 5,3 mm ± 5 %
Amount stranding Stranding Cable shielding (type) Cable shielding (coverage) Banding wire arrangement Cable weigth Material jacket Shore hardness jacket Freedom from ingredients (jacket) Outer-diameter (jacket) Tolerance outer diameter (sheath) Material wire insulation	cURus 1 4 wires twisted copper braid, tinned 80 % Fleece, Foil brown, black, blue, white 50,6 g/m PUR 90 ± 5 Shore A lead-free, cadmium-free, CFC-free, halogen-free, silicone-free 5,3 mm ± 5 % PP
Amount stranding Stranding Cable shielding (type) Cable shielding (coverage) Banding wire arrangement Cable weigth Material jacket Shore hardness jacket Freedom from ingredients (jacket) Outer-diameter (jacket) Tolerance outer diameter (sheath) Material wire insulation Amount wires	cURus 1 4 wires twisted copper braid, tinned 80 % Fleece, Foil brown, black, blue, white 50,6 g/m PUR 90 ± 5 Shore A lead-free, cadmium-free, CFC-free, halogen-free, silicone-free 5,3 mm ± 5 % PP 4
Amount stranding Stranding Cable shielding (type) Cable shielding (coverage) Banding wire arrangement Cable weigth Material jacket Shore hardness jacket Freedom from ingredients (jacket) Outer-diameter (jacket) Tolerance outer diameter (sheath) Material wire insulation Amount wires Outer diameter insulation	cURus 1 4 wires twisted copper braid, tinned 80 % Fleece, Foil brown, black, blue, white 50,6 g/m PUR 90 ± 5 Shore A lead-free, cadmium-free, CFC-free, halogen-free, silicone-free 5,3 mm ± 5 % PP 4 1,25 mm
Amount stranding Stranding Cable shielding (type) Cable shielding (coverage) Banding wire arrangement Cable weigth Material jacket Shore hardness jacket Freedom from ingredients (jacket) Outer-diameter (jacket) Tolerance outer diameter (sheath) Material wire insulation Amount wires Outer diameter tolerance core insulation	cURus 1 4 wires twisted copper braid, tinned 80 % Fleece, Foil brown, black, blue, white 50,6 g/m PUR 90 ± 5 Shore A lead-free, cadmium-free, CFC-free, halogen-free, silicone-free 5,3 mm ± 5 % PP 4 1,25 mm ± 5 %
Amount stranding Stranding Cable shielding (type) Cable shielding (coverage) Banding wire arrangement Cable weigth Material jacket Shore hardness jacket Freedom from ingredients (jacket) Outer-diameter (jacket) Tolerance outer diameter (sheath) Material wire insulation Amount wires Outer diameter tolerance core insulation Shore hardness wire insulation	cURus 1 4 wires twisted copper braid, tinned 80 % Fleece, Foil brown, black, blue, white 50,6 g/m PUR 90 ± 5 Shore A lead-free, cadmium-free, CFC-free, halogen-free, silicone-free 5,3 mm ± 5 % PP 4 1,25 mm ± 5 % 70 ± 5 Shore D
Amount stranding Stranding Cable shielding (type) Cable shielding (coverage) Banding wire arrangement Cable weigth Material jacket Shore hardness jacket Freedom from ingredients (jacket) Outer-diameter (jacket) Tolerance outer diameter (sheath) Material wire insulation Amount wires Outer diameter tolerance core insulation	cURus 1 4 wires twisted copper braid, tinned 80 % Fleece, Foil brown, black, blue, white 50,6 g/m PUR 90 ± 5 Shore A lead-free, cadmium-free, CFC-free, halogen-free, silicone-free 5,3 mm ± 5 % PP 4 1,25 mm ± 5 %

The information in this Product-PDF has been compiled with the utmost care. Liability for the correctness completeness and topicality of the information is restricted to gross negligence. Version: 2024-05-19

Murrelektronik ApS | Alexander Foss Gade 13, 1. | 9000 Aalborg | Fon +45 96 35 06 06 | Fax | shop@murrelektronik.dk | shop.murrelektronik.dk



Diameter of single wires	0,1 mm
Conductor crosssection (wire)	0,34 mm ²
Material conductor wire	Stranded copper wire, bare
Conductor type (wire)	strand class 6
Traversing distance (C-track)	5 m @ 25 °C horizontal
Nominal voltage AC max.	300 V
Current load capacity (standard)	to DIN VDE 0298-4
Current load capacity min. wire	4,8 A
Electrical resistance line constant wire	57 Ω/km @ 20 °C
AC withstand voltage (wire - wire)	2 kV @ 60 s
Power frequency withstand voltage (wire - jacket)	2 kV @ 60 s
AC withstand voltage (wire - shield)	2 kV @ 60 s
Min. operating temperature (static)	-40 °C
Max. operating temperature (fixed)	80 °C / 90 °C @ 10000 h Operation
Operating temperature min. (dynamic)	-25 °C
Operating temperature max. (dynamic)	80 °C / 90 °C @ 10000 h Operation
Flame resistance	UL 1581 § 1100 FT2 UL 1581 § 1090 IEC 60332-2-2
chemical resistance	Good, application-related testing
Gasoline resistance	Good, application-related testing
Oil resistance	DIN EN 60811-404 Good, application-related testing
Bending radius (fixed)	5 x Outer diameter
Bending radius (dynamic)	10 x Outer diameter
Travel speed (C-track)	5 Mio. @ 25 °C
No. of torsion cycles	2 Mio.
Torsion stress	± 30 °/m
Torsion speed	35 cycles/min

Murrelektronik ApS | Alexander Foss Gade 13, 1. | 9000 Aalborg | Fon +45 96 35 06 06 | Fax | shop@murrelektronik.dk | shop.murrelektronik.dk