

M12 male 0° / M12 male 0° D-cod. shielded

PUR 1x4xAWG22 shielded gn UL/CSA 1m

Ethernet CAT5e

Transmission properties with channel transmission up to 100 m Male straight - male straight

M12 - M12, 4-pole

D-coded

shielded


Further cable lengths on request.

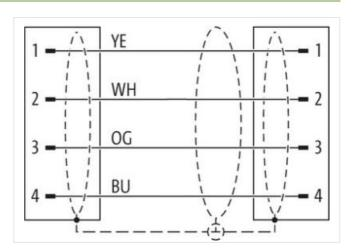
Plastic housings with good resistance against chemicals and oils.

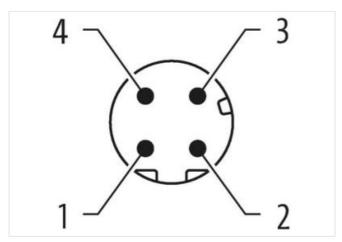
The resistance to aggressive media should be individually tested for your application. Further details on request.

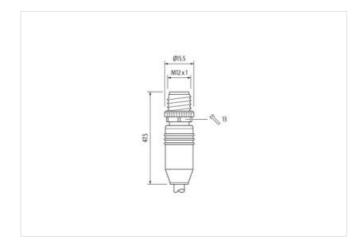
Link to Product

Illustration









Product may differ from Image











Cable length



stay connected

Side 1	
Tightening torque	0,6 Nm
Mounting method	inserted, screwed
Family construction form	M12
Thread	M12 x 1
Cable outlet	straight
Coding	D
Material	PUR
No. of poles	4
Width across flats	SW13
Degree of protection (EN IEC 60529)	IP65, IP66K, IP67
Side 2	
	0.0 N -
Tightening torque	0,6 Nm
Mounting method	inserted, screwed
Family construction form	M12
Thread	M12 x 1
Cable outlet	straight
Coding	D
Material	PUR
No. of poles	4
Width across flats	SW13
Degree of protection (EN IEC 60529)	IP65, IP66K, IP67
Commercial data	
ECLASS-6.0	27061801
ECLASS-6.1	27060307
ECLASS-7.0	27060307
ECLASS-8.0	27060307
ECLASS-9.0	27060307
ECLASS-10.1	27060307
ECLASS-11.1	27060307
ECLASS-12.0	27060307
ETIM-5.0	EC002599
customs tariff number	85444290
GTIN	4048879435840
Packaging unit	1
Electrical data Supply	
Operating voltage DC max.	60 V
Current operating per contact max.	1,5 A
Industrial communication	
Transfer parameters	CAT5e, Class D (ISO/IEC 11801:2002), (EN 50173-1)
Data transmission rate max.	100 MBit/s
Industrial communication Ethernet fur	ctionality
duplex	Full duplex
Device protection Electrical	
Degree of protection (EN IEC 60529)	IP65, IP67, IP66K
Additional condition protection degree	inserted, screwed
Pollution Degree	3
Rated surge voltage	1,5 kV
Material group (IEC 60664-1)	1,010
	•
Mechanical data	
Contour for corrugated hose	without



stay connected

Mechanical data Material data		
Coating locking	Nickeled	
Locking material	Zinc die-casting	
Mechanical data Mounting data		
Mounting method	inserted, screwed, Shaking protection	
Environmental characteristics Climatic	, , , , , , , , , , , , , , , , , , ,	
·	-25 °C	
Operating temperature min.		
Operating temperature max. Additional condition temperature range	85 °C	
	depending on cable quality	
Important installation notes		
Note on strain relief	Protect the connectors by suitable measures from mechanical loads, e.g. by the usage of cable ties.	
Note on bending radius	Attention: Observe the permissible bending radii when laying cables, as the IP protection class can be endangered by excessive bending forces.	
Conformity		
Product standard	DIN EN 61076-2-101 (M12)	
Installation Cable		
Cable identification	794	
Jacket Color	green	
Type of Certificate	cURus	
Amount stranding	1	
Stranding	4 wires around Filler twisted	
Cable shielding (type)	copper braid, tinned	
Cable shielding (coverage)	85 %	
Banding	Fleece, Foil	
Filler	yes	
wire arrangement	white, yellow, blue, orange	
Cable weigth	75,87 g/m	
Material jacket	PUR	
Shore hardness jacket	89 Shore A	
Freedom from ingredients (jacket)	lead-free, cadmium-free, CFC-free, halogen-free, silicone-free	
Outer-diameter (jacket)	6,7 mm	
Tolerance outer diameter (sheath)	±5%	
Material inner jacket	FRNC	
Color (inner jacket)	white	
Material wire insulation	PE	
Amount wires	4	
Outer diameter insulation	1,55 mm	
Outer diameter tolerance core insulation	±5%	
Shore hardness wire insulation	65 Shore D	
Ingredient freeness wire insulation	lead-free, CFC-free, halogen-free	
Amount strands (wire)	7	
Diameter of single wires	22 AWG	
Conductor crosssection (wire)	22 AWG	
Material conductor wire	Stranded copper wire, bare	
Nominal voltage AC max.	300 V	
Current load capacity (standard)	to DIN VDE 0298-4	
Current load capacity min. wire	4,8 A	
Characteristic impedance	100 Ω ± 15 %	
Electrical resistance line constant wire	55 Ω/km @ 20 °C	
AC withstand voltage (wire - wire)	2 kV @ 60 s	
Electrical capacity line constant (wire - wire)	52000 pF/km	
Power frequency withstand voltage (wire - jacket)	2 kV @ 60 s	



AC withstand voltage (wire - shield)	2 kV @ 60 s
Min. operating temperature (static)	-40 °C
Max. operating temperature (fixed)	80 °C
Operating temperature min. (dynamic)	-30 °C
Operating temperature max. (dynamic)	70 °C
Flame resistance	UL 1581 § 1090 IEC 60332-2-2 UL 1581 § 1100 FT2
chemical resistance	Good, application-related testing
Gasoline resistance	Good, application-related testing
Oil resistance	Good, application-related testing DIN EN 60811-404
Bending radius (fixed)	6 x Outer diameter
Bending radius (dynamic)	12 x Outer diameter