

M12 fem. recept. D-cod. rear/RJ45 male 0° shielded

PUR 1x4xAWG22 shielded gn UL/CSA+drag ch. 1.15m

Product fulfills requirements according to UN/ECE R118

Ethernet CAT5

Plastic housings with good resistance against chemicals and oils.

Flange female straight - male straight

M12 - RJ45, 4-pole

D-coded

shielded

8-pole partly used


Rear mounting

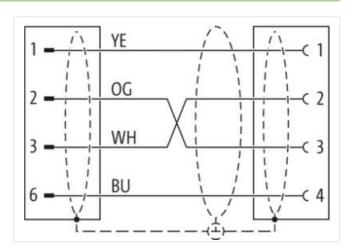
Transmission properties with channel transmission up to 100 m

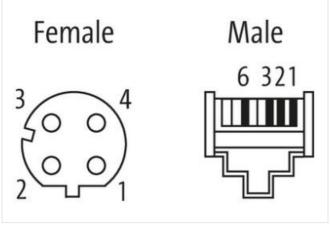
Further cable lengths on request.

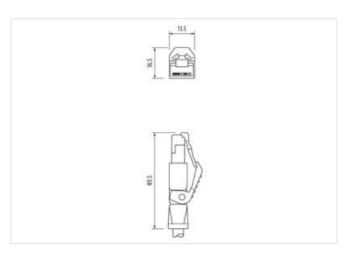
Link to Product

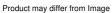
Illustration





















stay connected

Cable length	1,15 m	
Side 1		
Tightening torque	0,6 Nm	
Family construction form	M12	
Thread	M12 x 1	
suitable for corrugated tube (internal Ø)	10 mm	
Coding	D	
Material	PUR	
Degree of protection (EN IEC 60529)	IP67	
Side 2		
Coating head	nickel plated	
Family construction form	RJ45	
Material	Brass	
Degree of protection (EN IEC 60529)	IP20	
Commercial data		
ECLASS-6.0	27061801	
ECLASS-6.1	27279220	
ECLASS-7.0	27440103	
ECLASS-8.0	27440103	
ECLASS-9.0	27440103	
ECLASS-10.1	27440103	
ECLASS-11.1	27440103	
ECLASS-12.0	27440103	
ETIM-5.0	EC002599	
customs tariff number	85444290	
GTIN	4048879894692	
Packaging unit	1	
Electrical data Supply		
Operating voltage DC max.	60 V	
Operating voltage DC max. (UL-listed)	30 V	
Current operating per contact max.	1,5 A	
Industrial communication		
Transfer parameters	CAT5, Class D (ISO/IEC 11801:2002), (EN 50173-1)	
Data transmission rate max.	100 MBit/s	
Industrial communication Ethernet functionality		
duplex	Full duplex	
·	ι αιι αυριολ	
Installation Connection		
Mounting set	M16 x 1.5	
Family construction form	M12	
Width across flats	SW19	
Device protection Electrical		
Protection NEMA	3, 4, 6P	
Pollution Degree	3	
Rated surge voltage	1 kV	
Material group (IEC 60664-1)	I	
Mechanical data Material data		
Coating locking	nickel plated	
Locking material	Brass	
Mechanical data Mounting data		



stay connected

Operating temperature min. Operating temperature max.	
	85 °C
Additional condition temperature range	depending on cable quality
Important installation notes	
lote on strain relief	Protect the connectors by suitable measures from mechanical loads, e.g. by the usage of cable ties.
	Attention: Observe the permissible bending radii when laying cables, as the IP protection class can be
lote on bending radius	endangered by excessive bending forces.
Conformity	
Product standard	DIN EN 61076-2-101 (M12)
Approvals	
JL 50E	yes
Installation Cable	
Cable identification	796
acket Color	green
Type of Certificate	cURus
Amount stranding	1
Stranding	4 wires around Core filler twisted
Cable shielding (type)	copper braid, tinned
cable shielding (coverage)	85 %
Banding	Fleece, Foil
iller	yes
rire arrangement	white, yellow, blue, orange
able weigth	69,3 g/m
laterial jacket	PUR
hore hardness jacket	89 Shore A
reedom from ingredients (jacket)	lead-free, cadmium-free, CFC-free, halogen-free, silicone-free
uter-diameter (jacket)	6,7 mm
olerance outer diameter (sheath)	± 5 %
faterial inner jacket	FRNC
Color (inner jacket)	natur
laterial wire insulation	PE
mount wires	4
Outer diameter insulation	1,4 mm
Outer diameter tolerance core insulation	±5%
Shore hardness wire insulation	65 Shore D
ngredient freeness wire insulation	lead-free, CFC-free, halogen-free
mount strands (wire)	7
iameter of single wires	22 AWG
Conductor crosssection (wire)	22 AWG
faterial conductor wire	Stranded copper wire, bare
raversing distance (C-track)	5 m @ 25 °C
ravel speed (C-track)	3 Mio. @ 25 °C
ravel speed (C-track)	3,3 m/s @ 25 °C
ominal voltage AC max.	300 V
Current load capacity (standard)	to DIN VDE 0298-4
current load capacity min. wire	4,8 A
Characteristic impedance	100 Ω ± 15 % @ 100 MHz
	55 Ω/km @ 20 °C
C withstand voltage (wire - wire)	2 kV @ 60 s
Electrical resistance line constant wire AC withstand voltage (wire - wire) Electrical capacity line constant (wire - wire) Power frequency withstand voltage (wire -	2 kV @ 60 s 50000 pF/km



AC withstand voltage (wire - shield)	2 kV @ 60 s
Loop resistance	5000 MΩ × km
Min. operating temperature (static)	-40 °C
Max. operating temperature (fixed)	80 °C
Operating temperature min. (dynamic)	-30 °C
Operating temperature max. (dynamic)	70 °C
Flame resistance	IEC 60332-2-2 UL 1581 § 1090 UL 1581 § 1100 FT2
chemical resistance	Good, application-related testing
Gasoline resistance	Good, application-related testing
Oil resistance	DIN EN 60811-404 Good, application-related testing
Bending radius (fixed)	5 x Outer diameter
Bending radius (dynamic)	12 x Outer diameter
No. of torsion cycles	1 Mio. 25 °C
Torsion stress	± 180 °/m