


7/8" male 0° / 7/8" female 0°

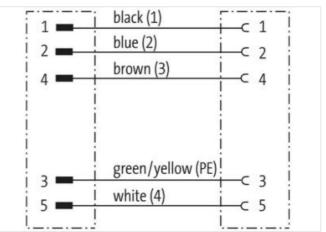
PUR 5x1.5 gy UL/CSA+drag ch. 0.6m

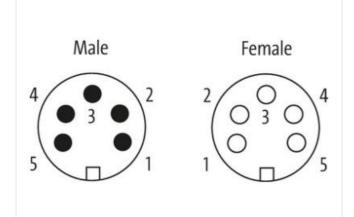
Male straight – female straight 7/8" – 7/8", 5-pole Power cable Further cable lengths on request. Plastic housings with good resistance against chemicals and oils. The resistance to aggressive media should be individually tested for your application. Further details on request.

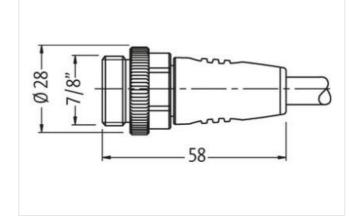
Link to Product

Illustration



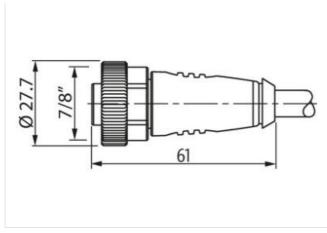






The information in this Product-PDF has been compiled with the utmost care. Liability for the correctness completeness and topicality of the information is restricted to gross negligence. Version: 2024-04-27 Murrelektronik ApS | Alexander Foss Gade 13, 1. | 9000 Aalborg | Fon +45 96 35 06 06 | Fax | shop@murrelektronik.dk | shop.murrelektronik.dk





Product may differ from Image



Cable length	0.6 m
Side 1	•,• ···
Tightening torque	1,5 Nm
Thread	7/8"
Side 2	
Tightening torque	1,5 Nm
Thread	7/8"
Commercial data	
ECLASS-6.0	27279218
ECLASS-6.1	27279218
ECLASS-7.0	27279218
ECLASS-8.0	27279218
ECLASS-9.0	27060327
ECLASS-10.1	27060311
ECLASS-11.1	27060311
ECLASS-12.0	27060327
ETIM-5.0	EC001855
customs tariff number	85444290
GTIN	4048879138772
Packaging unit	1
Electrical data Supply	
Current operating per contact max.	12 A
Current phase - neutral	230 V
Current phase - phase	400 V
Device protection Electrical	
Degree of protection (EN IEC 60529)	IP67
Additional condition protection degree	inserted, screwed
Rated surge voltage	3 kV
Mechanical data Mounting data	
Mounting method	inserted, screwed, Shaking protection
Environmental characteristics Climation	C

The information in this Product-PDF has been compiled with the utmost care. Liability for the correctness completeness and topicality of the information is restricted to gross negligence. Version: 2024-04-27

Murrelektronik ApS | Alexander Foss Gade 13, 1. | 9000 Aalborg | Fon +45 96 35 06 06 | Fax | shop@murrelektronik.dk | shop.murrelektronik.dk



Operating temperature max. 85 °C Additional condition temperature maye Operating temperature max. Destination [Cable] Cable forge Cable Type 3 Printing color of wire involution PB1 Cable Tope 3 Printing color of wire involution Uses Amount stranding 1 Stranding 5 Wires amount Filter twelved Filter yee Wire amangement grass, yound Filter twelved Reading cycles (C-track) S Mio. @ 25 °C Cable weigh 128 & gin Material jacket PUR Store hardness global S 5 Store A Freadom tom ingredies (gackat) 4 5 % S Cade weigh 5 Store A Freadom tom ingredies (gackat) 4 5 % S Cade weigh weigh weigh 5 Store A Freadom tom ingredies (gackat) 5 % S Additional store insulation 1 5 % Store hardness weigh mutation 1 5 % Amount wires 5 Store D Ingredient fonones wire involution 1 5 % <t< th=""><th>Operating temperature min.</th><th>-25 °C</th></t<>	Operating temperature min.	-25 °C
Additional condition temperature range depending on cable quality Installation (Cable Cable (institution) 961 Cable (Fype) 3 Priming color of wine insulation black (white isolation blue), white (isolation blue), white (isolation blue)) Additional (Cable) gray Priming color of wine insulation black (white isolation blue), white (isolation blue), white (isolation blue), white (isolation blue) Additional (Cable) gray Prescience Gray Type of Certificate cuPus Second Prescience Gray Filer yes yes Yes Gray (Cable Wes) Second Prescience Cable weight 128,8 g/m Material (Second Prescience) Gray (Cable Wes) Gray (Cable Wes) Cable weight 128,8 g/m Material (Second Prescience) Gray (Cable Wes) Gray (Cable Wes) Cable distribution 90 1 5 Store A Freedom free Gray (Cable Wes) Gray (Cable Wes) Cable distribution 9 2 5 Store A Freedom Free (Cable Wes) Gray (Cable Wes) Gray (Cable Wes) Gray (Cable Wes) Freedom Free (Cable Wes) Freedom Free (Cable Wes) Freedom Free (Cable Wes)		
Instaliation (Cable 961 Cabe isolantification 961 Cabe Type 3 Printing color of whe insulation back (while isolation) blue), while (isolation blue), while (isolation blue), Lacket Color gray Type of Certificate cu/Fus Amount stranding 1 Stranding 5 wise around Filer tweated Filer yes wise arrandigement grean-yellow, blue 2, black 1, while 4, brown 3 No. of banding cycles (C-track) 5 Mis. @ 25 °C Cable weight 129, 8 µm Material jacket PUF Shore hardness jacket 00 ± 5 Shore A Freedom from ingredients (jacke) 8 m Oblers diameter (isolation) 8 m Cable weight 5 % Material wire insulation 4 5 % Material wire insulation 6 1 5 Shore D Carder diameter insulation 1 5 % Shore hardness wire insulation 1 5 Shore D Finance durit wires 5 m Carder diameter insulation 1 5 Shore D Finance durit wires		
Cable Identification 961 Cable Type 3 Printing color of wire insultation black (white isolation blue), white (isolation blue), white (isolation blue), Jacket Color gray Type of Centricate cUlus Amount standing 1 Strainfing Swires around Filer Iwsiled Filer yes Wire arrangement green-yellow, blue 2, bluex 1, white 4, brown 3 Ko at banding cycles (C-trask) S Mo. 6gr 50 Cable weigh 128,8 g/m Material jacket PUR Shroe hardness jacket POR Tolerance outer diameter (bleath) 1 5 % Material jacket PUR Tolerance outer diameter (bleath) 1 5 % Material wire insultation PP Tolerance outer diameter (bleath) 1 5 % Straind wire insultation 60 1 5 S Shore D Torgeter treeverse wire insultation 160 4 5 % Straind diameter insultation 160 4 5 Shore D Torgeter treeverse wire insultation 160 4 5 Shore D Torgeter treeverse wire insultation 160 4 5 Shor		
Cabb Typo 3 Printing color of wire insulation black (white isolation) white (isolation blue), white (isolation black) Jacket Color gray Type of Cortificate cURus Amount stranding 1 Stranding 5 wires around Filler twisted Filler yes wire arrangement green yellow, blue 2, black 1, white 4, brown 3 No. of bouring cycles (Ctack) 5 Mol. @2 8 °C Cable weight 128, 3g /m Material placket PUR Strond brown signed 9 US Freedom from ingredients (jacket) lead-free, cadmium-free, CFC-free, halogen-free, silicone-free Outer diameter (jacket) 8 mm Tolerance cueft diameter (jacket) 5 % Material twie insulation PP Around wites 5 Outer diameter insulation 6 5 % % Material twie insulation 6 5 % % Ingredient freeness wire insulation lead-free, cadmium-free, CFC-free, halogen-free, silicone-free Printing color vi vire insulation lead-free, cadmium-free, CFC-free, halogen-free, silicone-free Printing color vi vire insul	·	961
Printing color of wire insulation black (white isolation), while (solation black), while (solation brown), while (solation black) Jacker Color gray Type of Certificate c/Rus Amount stranning 1 Stranding 5 wires auround Filler breated Wire arrangement green-yellow, blue 2, black 1, white 4, brown 3 No. of backing cycles (C+track) 5 Mole 98 ° C Cable weigh 128.8 g/m Material jacket PUF Shore hardness jacket 90 ± 5 Shore A Freedom from ingredientia (ackel) 8 mm Outer-diameter (insulation) 2 5 % Amount wires 5 Outer diameter insulation 2 5 % Shore hardness insulation 12 5 % Shore hardness wire insulation 2 5 % Cuter diameter insulation 2 5 % Shore hardness wire insulation 18 5 % Shore hardness wire insulation 18 5 % Shore hardness wire insulation 18 4 5 % Shore hardness wire insulation 18 4 5 % Shore hardness wire insulation 18 4 5 % Shore hardness		
Jacket Color gray Type of Carificatio cJRus Amount stranding 1 Stranding 5 wires around Filter wised Filter yes wire arrangament green-yellow, blue 2, black 1, white 4, brown 3 No. of boording cycles (Critick) 5 Mio. @ 25 °C Cable weigh 128, 8 g/m Material packet 90 ± 5 Shore A Freedom from ingrodents (tackk) 8 mm Tolerance outer fameter (tacket) 8 mm Tolerance outer fameter (tacket) 8 mm Outer diameter insulation PP Amount wires 5 Outer diameter insulation 2.5 % Outer diameter insulation 2.5 % Shore hardness wire insulation 1.5 % Shore hardness wire insulation <		
Type of Certificate CUPus Amount stranding 1 Stranding 5 wice around Fillor twisted Filler yes wice arrangement grees-yellow, Bus 2, black 1, while 4, brown 3 No. of bending cycles (C-track) 5 Mio. @ 25 °C Cable weigh 128,8 gm Material jackst PUR Shore hardness jacket 90 ± 5 Shore A Freedom from ingredents (jacket) lead-free, carmium-free, CFC-free, halogen-free, silicone-free Outer diameter (jacket) B mm Tolerance subs diameter (instalti) 5 % Outer diameter (instaltion PP Amount wiss 5 Outer diameter instaltion 6 ± 5 % Shore hardness wire instaltion Bas-free, cadmium-free, CFC-free, halogen-free, silicone-free Ingredient freeness wire instaltion Bas-free, cadmium-free, CFC-free, halogen-free, silicone-free Pinning octor divers instaltion Bas-free, cadmium-free, CFC-free, halogen-free, silicone-free Ingredient freeness wire instaltion Bas-free, cadmium-free, CFC-free, halogen-free, silicone-free Ingredient freeness wire instaltion Bas-free, cadmium-free, CFC-free, halogen-free, silico	-	
Amount stranding 1 Stranding 5 wires around Filler twisted Filler yes wire arrangement green velow, bub 2, black 1, white 4, brown 3 No. of bending cycles (C-track) 5 Mix, @ 25 °C Cable weigh 128 8 grm Material jacket PUR Shohn Partines glack1 90.5 5 Nore A Freedom from ingredients (jacket) lead-free, cadmium-free, CFC-free, halogen-free, silicone-free Outer diameter (jacket) 8 mm Tolerance uiter diameter (sharth) 1.5 % Material wire insulation PP Amount wires 5 Outer diameter tioerance our insulation 2.3 mm Outer diameter tioerance our insulation 4.5 % Shore hardness wire insulation 60.1 5 Shore D Ingredient treenase wire insulation 60.1 5 Shore D Fingredient treenase wire insulation 8.1 5 Shore D Marand stards (wire) 84 Diameter of single wires 0.15 mm² Conductor crossection (wire) 1.5 mm² Material donachouthor wire Stare Goo Conductor vires e		
Stranding 5 wires around Filler twisted Filer yes wire arrangement green-yellow, blue 2, black 1, while 4, brown 3 No. of bending cycles (C-track) 5 Mio. @ 25 °C Cable weight 129,8 g/m Material jacket FUR Shore hardness jackat 90.4 5 Shore A Freedom from ingredients (jacket) 8 mm Tolerance outer diameter (lacket) 8 mm Tolerance outer diameter (shorth) 1 5 % Material jackst 9P Amount wires 5 Outer diameter (lacket) 8 mm Tolerance outer diameter (shorth) 1 5 % Shore hardness wire insulation 2.3 mm Outer diameter tolerance core insulation 60 ± 5 Shore D Ingredient freeness wire insulation 15 % Shore hardness wire insulation 10 ± 5 % Diameter tolerance core insulation 10 ± 2 % Diameter of single wires 0.15 mm² Conductor transection (wire) 1.5 mm² Material conductor wire Stranded copper wire, bare Conductor rossection (wire) 1.5 mm² Material conductor wire Stranded copper wire, bare Conductor wire Stranded copper wire, bare Conductor trossection (wire) 1.5 m²		
Filter yes wire arrangement green-yellow, blue 2, black 1, white 4, brown 3 No. of bending cycles (C1-rack) 5 Mo. @ 25 °C Cable weight 129.8 g/m Material jackal PUR Shore hardness jacket 90 5 Shore A Shore hardness jacket 90 5 Shore A Creater dameter (sheath) ± 5 %, Material jackal PUR Tolerance outer dameter (sheath) ± 5 %, Material wre insulation PP Amount wres 5 Outer diameter (sheath) ± 5 %, Material wre insulation 2.3 mm Outer diameter tolerance core insulation 1 ± 5 %, Mount strands (wire) 60 ± 5 Shore D Ingredient freeness wire insulation 60 ± 5 Shore D Ingredient freeness wire insulation Back (white isolation) blue, white (solation brown), white (solation black) Mount strands (wire) 84 Diameter of single wires 0.15 mm Conductor crosseetion (wire) 1.5 mm* Material conductor wire S1.5 Mm Conductor vires (Strandd copper wire, bare		
wire arrangement green-yellow, blue 2, black 1, white 4, brown 3 No. of bending cycles (C-track) 5 Mio. @ 25 °C Cable weigh 128.8 g/m Material jacket PUR Shore hardness jacket 90 ± 5 Shore A Freedom from ingredients (jacket) 8 mm Tolerance outer diameter (solvet) 8 mm Tolerance outer diameter (solvet) 8 mm Tolerance outer diameter (solvet) 2.3 mm Outer diameter insulation 2.3 mm Outer diameter insulation 60 ± 5 Shore D Ingredient treeness wire insulation 60 ± 5 Shore D Ingredient treeness wire insulation 160 ± 5 Shore D Ingredient treeness wire insulation 163 ± 5% Shore hardness wire insulation 164 ± 5% Conductor crossection (wire) 84 Diameter of single wires 0,15 mm Conductor travessection (wire) 5 A Conductor travessection (wire) 15 A Electrical resistance line constant wire 13.3 Ωkm @ 20 °C Nominal voltage power (wire), withat d voltage power free 100 V Ø Operating temperature mix, (dynamic) <td></td> <td></td>		
No. of bending cycles (C-track) 5 Mis. @ 25 °C Cable weigh 129.8 g/m Material jackt PUR Shore hardness jackal 90 ± 5 Shore A Freedom from ingredients (jacket) lead-free, cadmium-free, CFC-free, halogen-free, silicone-free Outer diameter (sheath) ± 5 % Material jackt PP Amount wires 5 Outer diameter core insulation 2.3 mm Outer diameter core insulation ± 5 % Shore hardness wire insulation 60 ± 5 Shore D Ingredient freeness wire insulation black (white isolation black) Printing color of wire insulation black (white isolation), white (solation blue), white (solation blue), white (solation black) Amount strands (wire) 84 Dameter of sing wires 0.15 mm Conductor type (wire) strand class 6 Traversing distance (C-track) 5 m @ 25 °C Current load capacity min. wire 13.5 A Electrical resistance line constant wire 100 V VED 2038-4 Current load capacity min. wire 13.5 A Electrical resistance line constant wire 100 V VED 2038-4 Current load capacity min. wire 13.5 A		
Cable weigh 129.8 g/m Material jacket PUR Shore hardness jackt 90 ± 5 Shore A Freedom from ingredients (jacket) lead-free, cadmium free, CFC-free, halogen-free, silicone-free Outer diameter (jacket) 8 mm Tolerance outer diameter (sheath) ± 5 % Material wre insulation PP Amount wires 5 Outer diameter insulation 2.3 mm Outer diameter insulation 60 ± 5 Shore D Shore hardness wire insulation black (while leadation, white (isolation brown), white (isolation black) Printing color of wire insulation black (while isolation, white (isolation brown), white (isolation black) Diameter of splav wises 0.15 mm Conductor crosssection (wire) 1.5 mm? Material conductor wire Stranded copper wire, bare Conductor wire (wire) strand class 6 Traversing distance (C-track) 5 m@ 25 °C Current load capacity min. wire 13.5 A Electrical resistance ince constant wire 13.3 Dkm @ 20 °C Nominal voltage power Ac max. 1000 V Power frequency withstard voltage power 10		
Material jacket PUR Shore hardness jacket 90 ± S Shore A Freedom Tom ingredients (jacket) 19 at 4 Fee, cadmium-free, CFC-free, halogen-free, silicone-free Outer-diameter (jacket) 8 mm Tolerance outer diameter (sheath) ± 5 % Material wire insulation PP Amount wires 5 Outer diameter (loerance core insulation 2.3 mm Outer diameter tolerance core insulation 60 ± 5 Shore D Ingredient freeness wire insulation 16 ± 5 % Shore hardness wire insulation 16 ± 5 % Amount stands (wire) 84 Diameter of single wires 0.15 mm Conductor rosseedion (wire) 1.5 mm ² Material conductor wire Standed copper wire, bare Conductor type (wire) 5 m @ 25 °C Courrent load capacity min. wire 13.5 A Electrical resistance line constant wire 113 at 2/km @ 20 °C Nominal voltage power (wire - wire) 10 kV @ 60 s Ac withstand voltage power (wire - wire) 10 kV @ 60 s Min. operating temperature (ktol) 50 °C Conductor type (wire)		
Shore hardness jacket 90 ± 5 Shore A Freedom from ingredients (jacket) lead-free, cadmium-free, CFC-free, halogen-free, silicone-free Outer diameter (jacket) 8 mm Tolerance outer diameter (sheath) ± 5 % Matorial wire insulation PP Amount wires 5 Outer diameter insulation 2,3 mm Outer diameter insulation 2,3 mm Outer diameter tolerance core insulation 1.5 % Shore hardness wire insulation 160 ± 5 Shore D Ingredient freeness wire insulation black (white isolation), white (isolation blue), white (isolation black) Amount strands (wire) 84 Diameter of single wires 0,15 mm Conductor rossection (wire) 1,5 mm² Conductor type (wire) strande class 6 Travessing distance (2-track) 5 m @ 25 °C Current load capacity (standard) to DN VDE 0298-4		
Freedom from ingredients (jacket) lead-free, cadmium-free, CFC-free, halogen-free, silicone-free Outer-diameter (jackat) 8 mm Material wire insulation PP Amount wires 5 Outer diameter insulation 2.3 mm Outer diameter tolerance core insulation 60 ± 5 % Shore hardness wire insulation 60 ± 5 Shore D Ingredient freeness wire insulation lead-free, cadmium-free, CFC-free, halogen-free, silicone-free Printing color wire insulation black (write isolation), white (isolation blue), white (isolation brown), while (isolation black) Amount strands (wire) 84 Diameter of single wires 0.15 mm Conductor crossection (wire) 1.5 mm ² Material conductor wire Stranded copper wire, bare Conductor type (wire) strand class 6 Traversing distance (C-track) 5 m © 2° C Current load capacity (standard) to DIN VDE 0298-4 Current load capacity (stand		
Outer-diameter (jacket) 8 mm Tolerance outer diameter (sheath) ± 5 % Material wire insulation PP Amount wires 5 Outer diameter resultation 2.3 mm Outer diameter tolerance core insulation ± 5 % Shore hardness wire insulation 60 ± 5 Shore D Ingredient freeness wire insulation 60 ± 5 Shore D Ingredient freeness wire insulation black (white isolation blue), white (isolation brown), white (isolation black) Amount strands (wire) 84 Diameter of single wires 0.15 mm Conductor crosssection (wire) 1.5 mm ⁹ Material conductor wire Stranded copper wire, bare Conductor type (wire) strand class 6 Traversing distance (C-track) 5 m @ 25 °C Current load capacity (strandard) to DIN VDE 0298-4 Current load capacity (strandard) to DV <td>-</td> <td></td>	-	
Tolerance outer diameter (sheath) \pm 5 %Material wire insulationPPAmount wires5Outer diameter insulation2.3 mmOuter diameter tolerance core insulation \pm 5 %Shore hardness wire insulation60 \pm 5 Shore DIngredient freeness wire insulation164 free, cadmium-free, CFC-free, halogen-free, silicone-freePirning color of wire insulationblack (white isolation), white (isolation blue), white (isolation black)Amount strands (wire)84Diameter of single wires0.15 mmConductor crosssection (wire)1.5 mm²Material conductor wireStranded copper wire, bareConductor lype (wire)strand class 6Traversing distance (C-track)5 m @ 25 °CCurrent load capacity (strander)10 DIN VDE 2098-4Current load capacity (strander)10 DIN VDE 2098-4Current load capacity (strander)10 AV @ 60 sMix. operating temperature (statc)-50 °CMominal voltage power (wire - wire)10 AV @ 60 sMix. operating temperature (statc)-50 °CMax. operating temperature (statc)-50 °CMix. operating temperature (statc)-50 °C		
Material wire insulation PP Amount wires 5 Outer diameter insulation 2.3 mm Outer diameter tolerance core insulation ±5 % Shore hardness wire insulation 60 ± 5 Shore D Ingredient freeness wire insulation lead-free, cadmium-free, CFC-free, halogen-free, silicone-free Printing color of wire insulation black (white isolation), white (isolation blue), white (isolation black) Anount strands (wire) 84 Diameter of single wires 0,15 mm Conductor wire Stranded copper wire, bare Conductor wire Stranded copper wire, bare Conductor wire Stranded copper wire, bare Conductor type (wire) strand class 6 Traversing distance (C-track) 5 m @ 25 °C Current load capacity mix mire 13,5 A Electrical resistance line constant wire 13,3 Ω/km @ 20 °C Nominal voltage power AC max. 1000 V Power frequency withstand voltage power (wire - wire) 10 kV @ 60 s Mir. operating temperature (statc) 50° °C Max. operating temperature (statc) 50° °C © 10000 h Operation Operating temperatur		
Amount wires 5 Outer diameter insulation 2.3 mm Outer diameter tolerance core insulation ± 5 % Shore hardness wire insulation 60 ± 5 Shore D Ingredient Theeness wire insulation Iead-free, cadmium-free, CFC-free, halogen-free, silicone-free Printing color of wire insulation black (white isolation), white (isolation blue), white (isolation block) Amount strands (wire) 84 Diameter of single wires 0,15 mm Conductor rosseschion (wire) 1,5 mm² Conductor type (wire) stranded copper wire, bare Conductor wire Stranded copper wire, bare Conductor type (wire) strand class 6 Traversing distance (C-track) 5 m @ 25 °C Current load capacity (standard) to IN VDE 0298-4 Current load capacity min. wire 13,3 Ω/km @ 20 °C Nominal voltage power (wire - wire) 10 kV @ 60 s AC withstand voltage power (wire - wire) 10 kV @ 60 s Mat. operating temperature (static) -50 °C Max. operating temperature (static) -50 °C Max. operating temperature (static) -50 °C Max. operating temperature (static) -50 °C <td< td=""><td></td><td></td></td<>		
Outer diameter insulation 2,3 mm Outer diameter tolerance core insulation ± 5 % Shore hardness wire insulation 60 ± 5 Shore D Ingredient freeness wire insulation lead-free, cadmium-free, CFC-free, halogen-free, silicone-free Printing color of wire insulation black (white isolation), white (isolation blue), white (isolation black) Amount strands (wire) 84 Diameter of single wires 0,15 mm Conductor wire Stranded copper wire, bare Conductor wipe (wire) strand class 6 Traversing distance (C-track) 5 m @ 25 °C Current load capacity tistandard) to DIN VDE 0298-4 Current load capacity min, wire 13,3 Ω/km @ 20 °C Nominal voltage power AC max. 1000 V Power frequency withstand voltage power 10 kV @ 60 s Mix. operating temperature (static) -50 °C Mas. operating temperature (static) -50 °C Mas.		
Outer diameter tolerance core insulation ± 5 % Shore hardness wire insulation 60 ± 5 Shore D Ingredient freeness wire insulation lead-tree, cadmium-free, CFC-free, halogen-free, silicone-free Printing color of wire insulation black (white isolation), white (isolation brown), white (isolation black) Amount strands (wire) B4 Diameter of single wires 0,15 mm Conductor wire Stranded copper wire, bare Conductor ropssection (wire) 1,5 mm ² Material conductor wire Stranded copper wire, bare Conductor type (wire) strand class 6 Traversing distance (C-track) 5 m @ 25 °C Current load capacity (standard) to DIN VDE 0298-4 Current load capacity min. wire 13.3 Ω/km @ 20 °C Nominal voltage power AC max. 1000 V Power frequency withstand voltage power 10 kV @ 60 s Min. operating temperature (in, (ryamic)		
Current load capacity mixe 60 ± 5 Shore D Ingredient freeness wire insulation lead-free, cadmium-free, CFC-free, halogen-free Printing color of wire insulation black (white isolation blue), white (isolation brown), white (isolation black) Amount strands (wire) 84 Diameter of single wires 0,15 mm Conductor rossection (wire) 1,5 mm ² Material conductor wire Stranded copper wire, bare Conductor rossection (wire) strand class 6 Traversing distance (C-track) 5 m @ 25 °C Current load capacity (standard) to DIN VDE 0298-4 Current load capacity (standard) to DIN VDE 0298-4 Current load capacity mix. wire 13,3 Ω/km @ 20 °C Nominal voltage power AC max. 1000 V Power frequency withstand voltage power 10 kV @ 60 s Min. operating temperature (static) -50 °C Max. operating temperature (static) -50 °C Operating temperature (static) -50 °C Min. operating temperature (static) -50 °C Max. operating temperature (static) -50 °C Operating temperature (static) -50 °C Ga		· · · · · · · · · · · · · · · · · · ·
Ingredient freeness wire insulation lead-free, cadmium-free, CFC-free, halogen-free Printing color of wire insulation black (while isolation), while (isolation blue), while (isolation brown), while (isolation black) Amount strands (wire) 84 Diameter of single wires 0,15 mm Conductor cossection (wire) 1.5 mm ² Material conductor wire Stranded copper wire, bare Conductor or sossection (wire) strand class 6 Traversing distance (C-track) 5 m @ 25 °C Current load capacity (standard) to DIN VDE 0298-4 Current load capacity (standard) to DIN VDE 0298-4 Current load capacity (standard) to DIN VDE 0298-4 Power frequency withstand voltage power 10 kV @ 60 s Min. operating temperature (statc) -50 °C Max. operating temperature (statc) -50 °C Max. operating temperature (statc) -50 °C Operating temperature (statc) -50 °C Operating temperature (statc) -50 °C Max. operating temperature (statc) -50 °C Max. operating temperature (statc) -50 °C Operating temperature (statc) -50 °C <t< td=""><td>Outer diameter tolerance core insulation</td><td>± 5 %</td></t<>	Outer diameter tolerance core insulation	± 5 %
Printing color of wire insulation black (white isolation), white (isolation blue), white (isolation black) Amount strands (wire) 84 Diameter of single wires 0,15 mm Conductor crosssection (wire) 1,5 mm² Material conductor wire Stranded copper wire, bare Conductor type (wire) strand class 6 Traversing distance (C-track) 5 m @ 25 °C Current load capacity (standard) to DIN VDE 0298-4 Current load capacity (standard) to DIN VDE 0298-4 Current load capacity win. wire 13,3 CM:m @ 20 °C Nominal voltage power AC max. 1000 V Power frequency withstand voltage power (wire - wire) 10 kV @ 60 s AC withstand voltage power (wire - wire) 10 kV @ 60 s Min. operating temperature (fixed) 80 °C / 90 °C @ 10000 h Operation Operating temperature max. (dynamic) -25 °C Operating temperature max. (dynamic) -20 °C @ 10000 h Operation <td>Shore hardness wire insulation</td> <td>60 ± 5 Shore D</td>	Shore hardness wire insulation	60 ± 5 Shore D
Amount strands (wire) 84 Diameter of single wires 0,15 mm Conductor crosssection (wire) 1,5 mm ² Material conductor wire Stranded copper wire, bare Conductor type (wire) strand class 6 Traversing distance (C-track) 5 m @ 25 °C Current load capacity (standard) to DIN VDE 0298-4 Current load capacity min. wire 13,5 A Electrical resistance line constant wire 13,3 Ω/km @ 20 °C Nominal voltage power AC max. 1000 V Power frequency withstand voltage power (wire - wire) 10 kV @ 60 s Min. opprating temperature (static) -50 °C Max. operating temperature (static) -50 °C Operating temperature (static) -50 °C Max. operating temperature (static) -50 °C Operating temperature (static) -50 °C Operating temperature (static) -50 °C Gasoline resistance UL 1581 § 1100 FT2 IEC 60332-2-2 UL 1581 § 1090 chemical resistance Good, application-related testing Gasoline resistance Good, application-related testing Gasoline resistance DiN KO 8011-404 Good, application-related testing Oil resist	Ingredient freeness wire insulation	lead-free, cadmium-free, CFC-free, halogen-free, silicone-free
Diameter of single wires 0,15 mm Conductor crosssection (wire) 1,5 mm² Material conductor wire Stranded copper wire, bare Conductor type (wire) strand class 6 Traversing distance (C-track) 5 m @ 25 °C Current load capacity (standard) to DIN VDE 0298-4 Current load capacity (standard) to NV Power frequency withstand voltage power (wire - wire) 10 kV @ 60 s Min. operating temperature (static) -50 °C	Printing color of wire insulation	black (white isolation), white (isolation blue), white (isolation brown), white (isolation black)
Conductor crosssection (wire)1,5 mm²Material conductor wireStranded copper wire, bareConductor type (wire)strand class 6Traversing distance (C-track)5 m @ 25 °CCurrent load capacity (standard)to DIN VDE 0298-4Current load capacity min. wire13,5 AElectrical resistance line constant wire13,3 0/km @ 20 °CNominal voltage power AC max.1000 VPower frequency withstand voltage power (wire - jacket)10 kV @ 60 sMin. operating temperature (static)-50 °CMax. operating temperature (static)-50 °COperating temperature (static)-50 °COperating temperature (static)-25 °COperating temperature max. (dynamic)80 °C / 90 °C @ 10000 h OperationFlame resistanceUL 1581 § 1100 FT2 IEC 60332-2-2 UL 1581 § 1090chemical resistanceGood, application-related testingGasoline resistanceDIN EN 60811-404 Good, application-related testingOil resistanceDIN EN 60811-404 Good, application-related testingOil resistanceDIN EN 60811-404 Good, application-related testingBending radius (fixed)7,5 × Outer diameterBending radius (fixed)10 × Outer diameterNo. of torsion cycles2 Mio.Torsion speed35 cycles/min	Amount strands (wire)	84
Material conductor wire Stranded copper wire, bare Conductor type (wire) strand class 6 Traversing distance (C-track) 5 m @ 25 °C Current load capacity (standard) to DIN VDE 0298-4 Current load capacity min. wire 13,5 A Electrical resistance line constant wire 13,3 Ω/km @ 20 °C Nominal voltage power AC max. 1000 V Power frequency withstand voltage power (wire - jacket) 10 kV @ 60 s AC withstand voltage power (wire - wire) 10 kV @ 60 s Max. operating temperature (static) -50 °C Max. operating temperature (static) -50 °C Operating temperature (fixed) 80 °C / 90 °C @ 10000 h Operation Operating temperature min. (dynamic) -25 °C Operating temperature Good, application-related testing Gaodine resistance UL 1581 § 1100 FT2 IEC 60332-2-2 UL 1581 § 1090 Chemical resistance Good, application-related testing Gaodine r	Diameter of single wires	0,15 mm
Conductor type (wire)strand class 6Traversing distance (C-track)5 m @ 25 °CCurrent load capacity (standard)to DIN VDE 0298-4Current load capacity min. wire13,5 AElectrical resistance line constant wire13,3 Ω/km @ 20 °CNominal voltage power AC max.1000 VPower frequency withstand voltage power10 kV @ 60 sAC withstand voltage power (wire - wire)10 kV @ 60 sMin. operating temperature (static)-50 °CMax. operating temperature (static)-50 °CMax. operating temperature (static)-25 °COperating temperature min. (dynamic)-25 °COperating temperature max. (dynamic)80 °C / 90 °C @ 10000 h OperationPlane resistanceUL 1581 § 1100 FT2 IEC 60332-2-2 UL 1581 § 1090chemical resistanceGood, application-related testingGasoline resistanceDIN EN 60811-404 Good, application-related testingGasoline resistanceDIN EN 60811-404 Good, application-related testingBending radius (fixed)7,5 x Outer diameterBending radius (dynamic)10 x Outer diameterNo. of torsion cycles2 Mio.Torsion speed35 cycles/min	Conductor crosssection (wire)	1,5 mm²
Traversing distance (C-track) 5 m @ 25 °C Current load capacity (standard) to DIN VDE 0298-4 Current load capacity min. wire 13,5 A Electrical resistance line constant wire 13,3 Ω/km @ 20 °C Nominal voltage power AC max. 1000 V Power frequency withstand voltage power (wire - jacket) 10 kV @ 60 s AC withstand voltage power (wire - wire) 10 kV @ 60 s Min. operating temperature (static) -50 °C Max. operating temperature (fixed) 80 °C / 90 °C @ 10000 h Operation Operating temperature min. (dynamic) -25 °C Operating temperature max. (dynamic) 80 °C / 90 °C @ 10000 h Operation Flame resistance UL 1581 § 1100 FT2 IEC 60332-2-2 UL 1581 § 1090 chemical resistance Good, application-related testing Gasoline resistance Good, application-related testing Oil resistance DIN EN 60811-404 Good, application-related testing Oil resistance DIN EN 60811-404 Good, application-related testing Bending radius (dynamic) 10 x Outer diameter No. of torsion cycles 2 Mio. Torsion speed 35 cycles/min	Material conductor wire	Stranded copper wire, bare
Current load capacity (standard) to DIN VDE 0298-4 Current load capacity min. wire 13,5 A Electrical resistance line constant wire 13,3 Ω/km @ 20 °C Nominal voltage power AC max. 1000 V Power frequency withstand voltage power (wire - jacket) 10 kV @ 60 s AC withstand voltage power (wire - wire) 10 kV @ 60 s Min. operating temperature (static) -50 °C Max. operating temperature (fixed) 80 °C / 90 °C @ 10000 h Operation Operating temperature min. (dynamic) -25 °C Operating temperature max. (dynamic) 80 °C / 90 °C @ 10000 h Operation Flame resistance UL 1581 § 1100 FT2 IEC 60332-2-2 UL 1581 § 1090 chemical resistance Good, application-related testing Gasoline resistance Good, application-related testing Oil resistance DIN EN 60811-404 Good, application-related testing Oil resistance DIN EN 60811-404 Good, application-related testing Bending radius (dynamic) 10 x Outer diameter No. of torsion cycles 2 Mio. Torsion speed 35 cycles/min	Conductor type (wire)	strand class 6
Current load capacity min. wire13,5 AElectrical resistance line constant wire13,3 Ω/km @ 20 °CNominal voltage power AC max.1000 VPower frequency withstand voltage power (wire - jacket)10 kV @ 60 sAC withstand voltage power (wire - wire)10 kV @ 60 sMin. operating temperature (static)-50 °CMax. operating temperature (fixed)80 °C / 90 °C @ 10000 h OperationOperating temperature min. (dynamic)-25 °COperating temperature max. (dynamic)80 °C / 90 °C @ 10000 h OperationFlame resistanceUL 1581 § 1100 FT2 IEC 60332-2-2 UL 1581 § 1090chemical resistanceGood, application-related testingGasoline resistanceDIN EN 60811-404 Good, application-related testingOil resistanceDIN EN 60811-404 Good, application-related testingBending radius (fixed)7,5 x Outer diameterNo. of torsion cycles2 Mio.Torsion speed35 cycles/min	Traversing distance (C-track)	5 m @ 25 °C
Electrical resistance line constant wire 13,3 Ω/km @ 20 °C Nominal voltage power AC max. 1000 V Power frequency withstand voltage power 10 kV @ 60 s AC withstand voltage power (wire - wire) 10 kV @ 60 s Min. operating temperature (static) -50 °C Max. operating temperature (fixed) 80 °C / 90 °C @ 10000 h Operation Operating temperature max. (dynamic) -25 °C Operating temperature max. (dynamic) 80 °C / 90 °C @ 10000 h Operation Flame resistance UL 1581 § 1100 FT2 IEC 60332-2-2 UL 1581 § 1090 chemical resistance Good, application-related testing Gasoline resistance Good, application-related testing Oil resistance DIN EN 60811-404 Good, application-related testing Bending radius (fixed) 7,5 x Outer diameter Bending radius (dynamic) 10 x Outer diameter No. of torsion cycles 2 Mio. Torsion speed 35 cycles/min	Current load capacity (standard)	to DIN VDE 0298-4
Nominal voltage power AC max.1000 VPower frequency withstand voltage power (wire - jacket)10 kV @ 60 sAC withstand voltage power (wire - wire)10 kV @ 60 sMin. operating temperature (static)-50 °CMax. operating temperature (fixed)80 °C / 90 °C @ 10000 h OperationOperating temperature min. (dynamic)-25 °COperating temperature max. (dynamic)80 °C / 90 °C @ 10000 h OperationFlame resistanceUL 1581 § 1100 FT2 IEC 60332-2-2 UL 1581 § 1090chemical resistanceGood, application-related testingGasoline resistanceDIN EN 60811-404 Good, application-related testingOil resistanceDIN EN 60811-404 Good, application-related testingBending radius (fixed)7,5 x Outer diameterBending radius (dynamic)10 x Outer diameterNo. of torsion cycles2 Mio.Torsion speed35 cycles/min	Current load capacity min. wire	13,5 A
Power frequency withstand voltage power (wire - jacket)10 kV @ 60 sAC withstand voltage power (wire - wire)10 kV @ 60 sMin. operating temperature (static)-50 °CMax. operating temperature (fixed)80 °C / 90 °C @ 10000 h OperationOperating temperature min. (dynamic)-25 °COperating temperature max. (dynamic)80 °C / 90 °C @ 10000 h OperationFlame resistanceUL 1581 § 1100 FT2 IEC 60332-2-2 UL 1581 § 1090chemical resistanceGood, application-related testingGasoline resistanceDIN EN 60811-404 Good, application-related testingOil resistanceDIN EN 60811-404 Good, application-related testingBending radius (fixed)7,5 x Outer diameterBending radius (dynamic)10 x Outer diameterNo. of torsion cycles2 Mio.Torsion speed35 cycles/min	Electrical resistance line constant wire	13,3 Ω/km @ 20 °C
(wire - jacket)10 kV @ 60 sAC withstand voltage power (wire - wire)10 kV @ 60 sMin. operating temperature (static)-50 °CMax. operating temperature (fixed)80 °C / 90 °C @ 10000 h OperationOperating temperature min. (dynamic)-25 °COperating temperature max. (dynamic)80 °C / 90 °C @ 10000 h OperationFlame resistanceUL 1581 § 1100 FT2 IEC 60332-2-2 UL 1581 § 1090chemical resistanceGood, application-related testingGasoline resistanceGood, application-related testingOil resistanceDIN EN 60811-404 Good, application-related testingBending radius (fixed)7,5 x Outer diameterBending radius (dynamic)10 x Outer diameterNo. of torsion cycles2 Mio.Torsion speed35 cycles/min	Nominal voltage power AC max.	1000 V
Min. operating temperature (static)-50 °CMax. operating temperature (fixed)80 °C / 90 °C @ 10000 h OperationOperating temperature min. (dynamic)-25 °COperating temperature max. (dynamic)80 °C / 90 °C @ 10000 h OperationFlame resistanceUL 1581 § 1100 FT2 IEC 60332-2-2 UL 1581 § 1090chemical resistanceGood, application-related testingGasoline resistanceGood, application-related testingOil resistanceDIN EN 60811-404 Good, application-related testingOil resistance10 x Outer diameterBending radius (dynamic)10 x Outer diameterNo. of torsion cycles2 Mio.Torsion speed35 cycles/min		10 kV @ 60 s
Max. operating temperature (fixed)80 °C / 90 °C @ 10000 h OperationOperating temperature min. (dynamic)-25 °COperating temperature max. (dynamic)80 °C / 90 °C @ 10000 h OperationFlame resistanceUL 1581 § 1100 FT2 IEC 60332-2-2 UL 1581 § 1090chemical resistanceGood, application-related testingGasoline resistanceGood, application-related testingOil resistanceDIN EN 60811-404 Good, application-related testingOil resistanceDIN EN 60811-404 Good, application-related testingBending radius (fixed)7,5 x Outer diameterBending radius (dynamic)10 x Outer diameterNo. of torsion cycles2 Mio.Torsion speed35 cycles/min	AC withstand voltage power (wire - wire)	10 kV @ 60 s
Operating temperature min. (dynamic)-25 °COperating temperature max. (dynamic)80 °C / 90 °C @ 10000 h OperationFlame resistanceUL 1581 § 1100 FT2 IEC 60332-2-2 UL 1581 § 1090chemical resistanceGood, application-related testingGasoline resistanceGood, application-related testingOil resistanceDIN EN 60811-404 Good, application-related testingBending radius (fixed)7,5 x Outer diameterBending radius (dynamic)10 x Outer diameterNo. of torsion cycles2 Mio.Torsion speed35 cycles/min	Min. operating temperature (static)	-50 °C
Operating temperature max. (dynamic)80 °C / 90 °C @ 10000 h OperationFlame resistanceUL 1581 § 1100 FT2 IEC 60332-2-2 UL 1581 § 1090chemical resistanceGood, application-related testingGasoline resistanceGood, application-related testingOil resistanceDIN EN 60811-404 Good, application-related testingBending radius (fixed)7,5 x Outer diameterBending radius (dynamic)10 x Outer diameterNo. of torsion cycles2 Mio.Torsion speed35 cycles/min		80 °C / 90 °C @ 10000 h Operation
Flame resistanceUL 1581 § 1100 FT2 IEC 60332-2-2 UL 1581 § 1090chemical resistanceGood, application-related testingGasoline resistanceGood, application-related testingOil resistanceDIN EN 60811-404 Good, application-related testingBending radius (fixed)7,5 x Outer diameterBending radius (dynamic)10 x Outer diameterNo. of torsion cycles2 Mio.Torsion speed35 cycles/min	Operating temperature min. (dynamic)	-25 °C
chemical resistanceGood, application-related testingGasoline resistanceGood, application-related testingOil resistanceDIN EN 60811-404 Good, application-related testingBending radius (fixed)7,5 x Outer diameterBending radius (dynamic)10 x Outer diameterNo. of torsion cycles2 Mio.Torsion speed35 cycles/min	Operating temperature max. (dynamic)	80 °C / 90 °C @ 10000 h Operation
Gasoline resistance Good, application-related testing Oil resistance DIN EN 60811-404 Good, application-related testing Bending radius (fixed) 7,5 x Outer diameter Bending radius (dynamic) 10 x Outer diameter No. of torsion cycles 2 Mio. Torsion speed 35 cycles/min	Flame resistance	UL 1581 § 1100 FT2 IEC 60332-2-2 UL 1581 § 1090
Oil resistanceDIN EN 60811-404 Good, application-related testingBending radius (fixed)7,5 x Outer diameterBending radius (dynamic)10 x Outer diameterNo. of torsion cycles2 Mio.Torsion speed35 cycles/min	chemical resistance	Good, application-related testing
Bending radius (fixed)7,5 x Outer diameterBending radius (dynamic)10 x Outer diameterNo. of torsion cycles2 Mio.Torsion speed35 cycles/min	Gasoline resistance	
Bending radius (dynamic) 10 x Outer diameter No. of torsion cycles 2 Mio. Torsion speed 35 cycles/min	Oil resistance	DIN EN 60811-404 Good, application-related testing
No. of torsion cycles 2 Mio. Torsion speed 35 cycles/min	Bending radius (fixed)	7,5 x Outer diameter
Torsion speed 35 cycles/min	Bending radius (dynamic)	10 x Outer diameter
	No. of torsion cycles	2 Mio.
Torsion stress ± 180 °/m	Torsion speed	35 cycles/min
	Torsion stress	± 180 °/m

The information in this Product-PDF has been compiled with the utmost care. Liability for the correctness completeness and topicality of the information is restricted to gross negligence. Version: 2024-04-27

Murrelektronik ApS | Alexander Foss Gade 13, 1. | 9000 Aalborg | Fon +45 96 35 06 06 | Fax | shop@murrelektronik.dk | shop.murrelektronik.dk