

M12 male 0° X-cod. / RJ45 male 0° shielded

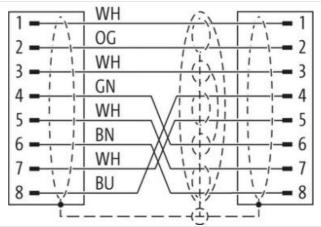
PUR 4x2xAWG26 shielded gn UL/CSA 1.5m

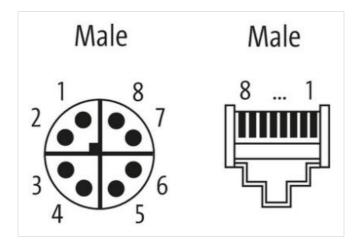
Ethernet CAT6A Male straight – male straight M12 – RJ45, 8-pole X-coded Product fulfills requirements according to UN/ECE R118 shielded Transmission properties with channel transmission up to 50 m Further cable lengths on request. Plastic housings with good resistance against chemicals and oils. The resistance to aggressive media should be individually tested for your application. Further details on request.

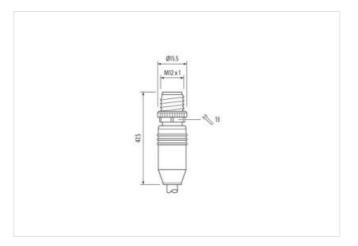
Link to Product

Illustration

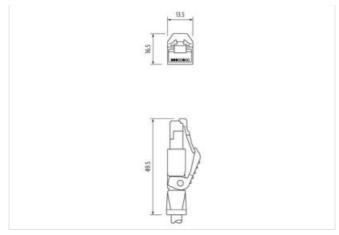












Product may differ from Image



Cable length	1,5 m
Side 1	
Tightening torque	0,6 Nm
Mounting method	screwed, pluggable
Family construction form	M12
Thread	M12 x 1
Cable outlet	straight
Coding	X
Material contact	Copper alloy
Material	PUR
No. of poles	8
Width across flats	SW13
Degree of protection (EN IEC 60529)	IP66K, IP67
Side 2	
Mounting method	pluggable
Family construction form	RJ45
Cable outlet	straight
Material	PUR
No. of poles	8
Degree of protection (EN IEC 60529)	IP20
Commercial data	
ECLASS-6.0	27061801
ECLASS-6.1	27060307
ECLASS-7.0	27060307
ECLASS-8.0	27060307
ECLASS-9.0	27060307
ECLASS-10.1	27060307
ECLASS-11.1	27060307
ECLASS-12.0	27060307
ETIM-5.0	EC002599
customs tariff number	85444290
GTIN	4048879642934

The information in this Product-PDF has been compiled with the utmost care. Liability for the correctness completeness and topicality of the information is restricted to gross negligence. Version: 2024-05-05

Murrelektronik ApS | Alexander Foss Gade 13, 1. | 9000 Aalborg | Fon +45 96 35 06 06 | Fax | shop@murrelektronik.dk | shop.murrelektronik.dk



Packaging unit	1
Electrical data Supply	
Operating voltage DC max.	60 V
Operating voltage DC max. (UL-listed)	30 V
Current operating per contact max.	0,5 A
Industrial communication	
Transfer parameters	CAT6, Class EA (ISO/IEC 11801:2002), (EN 50173-1)
Data transmission rate max.	10 GBit/s
Diagnostics	
Status indication LED	no
Device protection Electrical	
Pollution Degree	3
Rated surge voltage	1 kV
Material group (IEC 60664-1)	
Mechanical data	
Contour for corrugated hose	without
Mechanical data Material data	
Locking screw coating	Nickeled
Locking material	Zinc die-casting
Mechanical data Mounting data	
Mounting method	inserted, screwed, Shaking protection
Environmental characteristics Climatic	
	-25 °C
Operating temperature min. Operating temperature max.	-20 °C
Additional condition temperature range	depending on cable quality
Important installation notes	
Note on strain relief	Protect the connectors by suitable measures from mechanical loads, e.g. by the usage of cable ties.
Note on bending radius	Attention: Observe the permissible bending radii when laying cables, as the IP protection class can be endangered by excessive bending forces.
Conformity	
Product standard	DIN EN 61076-2-109 (M12)
Installation Cable	
	790
Cable identification Jacket Color	790 green
Cable identification Jacket Color	790 green cURus
Cable identification	green
Cable identification Jacket Color Type of Certificate	green cURus
Cable identification Jacket Color Type of Certificate Amount stranding	green cURus 4
Cable identification Jacket Color Type of Certificate Amount stranding Stranding	green cURus 4 2 wires twisted
Cable identification Jacket Color Type of Certificate Amount stranding Stranding Amount stranding (type 2)	green cURus 4 2 wires twisted 1
Cable identification Jacket Color Type of Certificate Amount stranding Stranding Amount stranding (type 2) Stranding (type 2)	green cURus 4 2 wires twisted 1 4 Stranded joints twisted
Cable identification Jacket Color Type of Certificate Amount stranding Stranding Amount stranding (type 2) Stranding (type 2) Cable shielding (type)	green cURus 4 2 wires twisted 1 4 Stranded joints twisted copper braid, tinned
Cable identification Jacket Color Type of Certificate Amount stranding Stranding Amount stranding (type 2) Stranding (type 2) Cable shielding (type) Cable shielding (coverage)	green cURus 4 2 wires twisted 1 4 Stranded joints twisted copper braid, tinned 65 %
Cable identification Jacket Color Type of Certificate Amount stranding Stranding Amount stranding (type 2) Stranding (type 2) Cable shielding (type) Cable shielding (coverage) Banding	green cURus 4 2 wires twisted 1 4 Stranded joints twisted copper braid, tinned 65 % Foil (white, orange), (white, brown), (white, green) 52,8 g/m
Cable identification Jacket Color Type of Certificate Amount stranding Stranding Amount stranding (type 2) Stranding (type 2) Cable shielding (type) Cable shielding (coverage) Banding wire arrangement Cable weigth Material jacket	green cURus 4 2 wires twisted 1 4 Stranded joints twisted copper braid, tinned 65 % Foil (white, orange), (white, brown), (white, green)
Cable identification Jacket Color Type of Certificate Amount stranding Stranding Amount stranding (type 2) Stranding (type 2) Cable shielding (type) Cable shielding (coverage) Banding wire arrangement Cable weigth Material jacket Shore hardness jacket	green cURus 4 2 wires twisted 1 4 Stranded joints twisted copper braid, tinned 65 % Foil (white, orange), (white, blue), (white, brown), (white, green) 52,8 g/m PUR 89 Shore A
Cable identification Jacket Color Type of Certificate Amount stranding Stranding Amount stranding (type 2) Stranding (type 2) Cable shielding (type) Cable shielding (coverage) Banding wire arrangement Cable weigth Material jacket Shore hardness jacket Freedom from ingredients (jacket)	green cURus 4 2 wires twisted 1 4 Stranded joints twisted copper braid, tinned 65 % Foil (white, orange), (white, blue), (white, brown), (white, green) 52,8 g/m PUR
Cable identification Jacket Color Type of Certificate Amount stranding Stranding Amount stranding (type 2) Stranding (type 2) Cable shielding (type) Cable shielding (coverage) Banding wire arrangement Cable weigth Material jacket Shore hardness jacket Freedom from ingredients (jacket) Outer-diameter (jacket)	green cURus 4 2 wires twisted 1 4 Stranded joints twisted copper braid, tinned 65 % Foil (white, orange), (white, blue), (white, brown), (white, green) 52,8 g/m PUR 89 Shore A lead-free, CFC-free, halogen-free 6,4 mm
Cable identification Jacket Color Type of Certificate Amount stranding Stranding Amount stranding (type 2) Stranding (type 2) Cable shielding (type) Cable shielding (coverage) Banding wire arrangement Cable weigth Material jacket Shore hardness jacket Freedom from ingredients (jacket)	green cURus 4 2 wires twisted 1 4 Stranded joints twisted copper braid, tinned 65 % Foil (white, orange), (white, blue), (white, brown), (white, green) 52,8 g/m PUR 89 Shore A lead-free, CFC-free, halogen-free

The information in this Product-PDF has been compiled with the utmost care. Liability for the correctness completeness and topicality of the information is restricted to gross negligence. Version: 2024-05-05

Murrelektronik ApS | Alexander Foss Gade 13, 1. | 9000 Aalborg | Fon +45 96 35 06 06 | Fax | shop@murrelektronik.dk | shop.murrelektronik.dk



Amount wires	8
Outer diameter insulation	1,05 mm
Outer diameter tolerance core insulation	±5%
Shore hardness wire insulation	65 Shore D
Ingredient freeness wire insulation	lead-free, CFC-free, halogen-free
Amount strands (wire)	7
Diameter of single wires	26 AWG
Conductor crosssection (wire)	26 AWG
Material conductor wire	Stranded copper wire, bare
Loop resistance	5000 MΩ × km
Nominal voltage AC max.	125 V
Current load capacity (standard)	to DIN VDE 0298-4
Current load capacity min. wire	2 A
Electrical resistance line constant wire	140 Ω/km @ 20 °C
AC withstand voltage (wire - wire)	2 kV @ 60 s
Electrical capacity line constant (wire - wire)	44000 pF/km
Power frequency withstand voltage (wire - jacket)	2 kV @ 60 s
AC withstand voltage (wire - shield)	2 kV @ 60 s
Min. operating temperature (static)	-40 °C
Max. operating temperature (fixed)	80 °C
Operating temperature min. (dynamic)	-30 °C
Operating temperature max. (dynamic)	70 °C
Flame resistance	IEC 60332-2-2 UL 1581 § 1100 FT2 UL 1581 § 1090
chemical resistance	Good, application-related testing
Gasoline resistance	Good, application-related testing
Oil resistance	Good, application-related testing DIN EN 60811-404
Bending radius (fixed)	8 x Outer diameter
Bending radius (dynamic)	10 x Outer diameter

The information in this Product-PDF has been compiled with the utmost care. Liability for the correctness completeness and topicality of the information is restricted to gross negligence. Version: 2024-05-05

Murrelektronik ApS | Alexander Foss Gade 13, 1. | 9000 Aalborg | Fon +45 96 35 06 06 | Fax | shop@murrelektronik.dk | shop.murrelektronik.dk