

MQ15-X-Power male 0°/MQ15-X-Power fem. 0° shielded

PUR 4x2,5+2x1,5 shielded or UL/CSA+drag chain 35m

Male straight – female straight MQ15, 6-pole shielded

without cable sleeves


Plastic housings with good resistance against chemicals and oils.

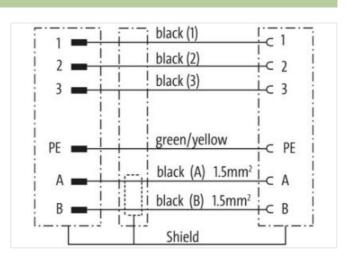
The resistance to aggressive media should be individually tested for your application. Further details on request.

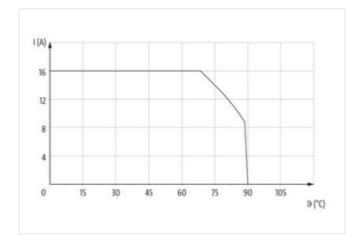
Further cable lengths on request.

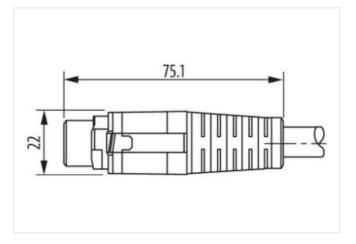
Link to Product

Illustration



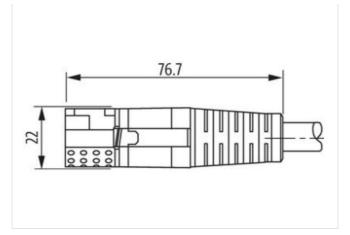


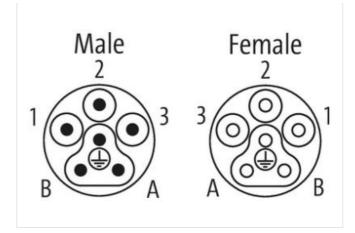






stay connected





Product may differ from Image



Cable length	35 m
Side 1	
Mounting method	inserted, screwed
Coating contact	silver-plated
Family construction form	MQ15
Material contact	Copper alloy
No. of poles	6
Side 2	
Mounting method	inserted, screwed
Coating contact	silver-plated
Family construction form	MQ15
Material contact	Copper alloy
No. of poles	6
Commercial data	
ECLASS-6.0	27279221
ECLASS-7.0	27440104
ECLASS-8.0	27440104
ECLASS-9.0	27440102
ECLASS-10.1	27060311
ECLASS-11.1	27060311
ECLASS-12.0	27060327
ETIM-5.0	EC001576
customs tariff number	85444290
GTIN	4048879710381
Packaging unit	1
Electrical data Supply	
Operating voltage AC per power contact max.	600 V
Operating voltage AC per signal contact max.	63 V
Operating voltage DC per signal contact max.	63 V
Operating current per power contact max.	16 A
Operating current per signal contact max.	10 A
Diagnostics	



stay connected

Status indication LED	no
Installation Connection	
Mating cycles min.	500
Installation Pin assignment	
Configuration	fully used
Device protection Electrical	
Degree of protection (EN IEC 60529)	IP67
Additional condition protection degree	inserted, screwed
Pollution Degree	3
Rated surge voltage	4 kV
Material group (IEC 60664-1)	
Mechanical data Material data	
Combustibility class housing (UL94)	НВ
Material housing	Plastic
Material contact carrier	PA
Mechanical data Mounting data	
Looking techniques	bayonet-locking
Environmental characteristics Climatic	
Operating temperature min.	-25 °C
Operating temperature max.	80 °C
Additional condition temperature range	depending on cable quality
Installation Cable	
Cable identification	P11
Jacket Color	orange
Cable shielding (type)	copper braiding, bare
Cable shielding (type) Cable shielding (coverage)	copper braiding, bare 80 %
Cable shielding (coverage) wire arrangement Material jacket	80 %
Cable shielding (coverage) wire arrangement Material jacket Outer-diameter (jacket)	80 % (black 1, black 2, black 3), (green-yellow, white, black) PUR 12,8 mm
Cable shielding (coverage) wire arrangement Material jacket Outer-diameter (jacket) Tolerance outer diameter (sheath)	80 % (black 1, black 2, black 3), (green-yellow, white, black) PUR 12,8 mm ± 5 %
Cable shielding (coverage) wire arrangement Material jacket Outer-diameter (jacket) Tolerance outer diameter (sheath) Material wire insulation	80 % (black 1, black 2, black 3), (green-yellow, white, black) PUR 12,8 mm ± 5 % TPE
Cable shielding (coverage) wire arrangement Material jacket Outer-diameter (jacket) Tolerance outer diameter (sheath) Material wire insulation Amount wires	80 % (black 1, black 2, black 3), (green-yellow, white, black) PUR 12,8 mm ± 5 % TPE 4
Cable shielding (coverage) wire arrangement Material jacket Outer-diameter (jacket) Tolerance outer diameter (sheath) Material wire insulation Amount wires Conductor crosssection (wire)	80 % (black 1, black 2, black 3), (green-yellow, white, black) PUR 12,8 mm ± 5 % TPE 4 2,5 mm²
Cable shielding (coverage) wire arrangement Material jacket Outer-diameter (jacket) Tolerance outer diameter (sheath) Material wire insulation Amount wires Conductor crosssection (wire) Material conductor wire	80 % (black 1, black 2, black 3), (green-yellow, white, black) PUR 12,8 mm ± 5 % TPE 4 2,5 mm² Stranded copper wire, bare
Cable shielding (coverage) wire arrangement Material jacket Outer-diameter (jacket) Tolerance outer diameter (sheath) Material wire insulation Amount wires Conductor crosssection (wire)	80 % (black 1, black 2, black 3), (green-yellow, white, black) PUR 12,8 mm ± 5 % TPE 4 2,5 mm² Stranded copper wire, bare Strand class 5
Cable shielding (coverage) wire arrangement Material jacket Outer-diameter (jacket) Tolerance outer diameter (sheath) Material wire insulation Amount wires Conductor crosssection (wire) Material conductor wire Conductor type (wire) Material wire insulation (Data)	80 % (black 1, black 2, black 3), (green-yellow, white, black) PUR 12,8 mm ± 5 % TPE 4 2,5 mm² Stranded copper wire, bare Strand class 5 TPE
Cable shielding (coverage) wire arrangement Material jacket Outer-diameter (jacket) Tolerance outer diameter (sheath) Material wire insulation Amount wires Conductor crosssection (wire) Material conductor wire Conductor type (wire) Material wire insulation (Data) Amount wires (Data)	80 % (black 1, black 2, black 3), (green-yellow, white, black) PUR 12,8 mm ± 5 % TPE 4 2,5 mm² Stranded copper wire, bare Strand class 5 TPE
Cable shielding (coverage) wire arrangement Material jacket Outer-diameter (jacket) Tolerance outer diameter (sheath) Material wire insulation Amount wires Conductor crosssection (wire) Material conductor wire Conductor type (wire) Material wire insulation (Data) Amount wires (Data) Conductor crosssection wire (Data)	80 % (black 1, black 2, black 3), (green-yellow, white, black) PUR 12,8 mm ± 5 % TPE 4 2,5 mm² Stranded copper wire, bare Strand class 5 TPE 2 1,5 mm²
Cable shielding (coverage) wire arrangement Material jacket Outer-diameter (jacket) Tolerance outer diameter (sheath) Material wire insulation Amount wires Conductor crosssection (wire) Material conductor wire Conductor type (wire) Material wire insulation (Data) Amount wires (Data) Conductor crosssection wire (Data) Material conductor wire (Data)	80 % (black 1, black 2, black 3), (green-yellow, white, black) PUR 12,8 mm ± 5 % TPE 4 2,5 mm² Stranded copper wire, bare Strand class 5 TPE 2 1,5 mm² Stranded copper wire, bare
Cable shielding (coverage) wire arrangement Material jacket Outer-diameter (jacket) Tolerance outer diameter (sheath) Material wire insulation Amount wires Conductor crosssection (wire) Material conductor wire Conductor type (wire) Material wire insulation (Data) Amount wires (Data) Conductor crosssection wire (Data)	80 % (black 1, black 2, black 3), (green-yellow, white, black) PUR 12,8 mm ± 5 % TPE 4 2,5 mm² Stranded copper wire, bare Strand class 5 TPE 2 1,5 mm²
Cable shielding (coverage) wire arrangement Material jacket Outer-diameter (jacket) Tolerance outer diameter (sheath) Material wire insulation Amount wires Conductor crosssection (wire) Material conductor wire Conductor type (wire) Material wire insulation (Data) Amount wires (Data) Conductor crosssection wire (Data) Material conductor wire (Data) Wire conductor type (Data)	80 % (black 1, black 2, black 3), (green-yellow, white, black) PUR 12,8 mm ± 5 % TPE 4 2,5 mm² Stranded copper wire, bare Strand class 5 TPE 2 1,5 mm² Stranded copper wire, bare Stranded copper wire, bare Stranded copper wire, bare
Cable shielding (coverage) wire arrangement Material jacket Outer-diameter (jacket) Tolerance outer diameter (sheath) Material wire insulation Amount wires Conductor crosssection (wire) Material conductor wire Conductor type (wire) Material wire insulation (Data) Amount wires (Data) Conductor crosssection wire (Data) Material conductor wire (Data) Wire conductor type (Data) Nominal voltage AC max.	80 % (black 1, black 2, black 3), (green-yellow, white, black) PUR 12,8 mm ± 5 % TPE 4 2,5 mm² Stranded copper wire, bare Strand class 5 TPE 2 1,5 mm² Stranded copper wire, bare Stranded copper wire, bare Strand class 5
Cable shielding (coverage) wire arrangement Material jacket Outer-diameter (jacket) Tolerance outer diameter (sheath) Material wire insulation Amount wires Conductor crosssection (wire) Material conductor wire Conductor type (wire) Material wire insulation (Data) Amount wires (Data) Conductor crosssection wire (Data) Material conductor wire (Data) Wire conductor type (Data) Nominal voltage AC max. Electrical resistance line constant wire	80 % (black 1, black 2, black 3), (green-yellow, white, black) PUR 12,8 mm ± 5 % TPE 4 2,5 mm² Stranded copper wire, bare Strand class 5 TPE 2 1,5 mm² Stranded copper wire, bare Stranded copper wire, bare Stranded copper wire, bare
Cable shielding (coverage) wire arrangement Material jacket Outer-diameter (jacket) Tolerance outer diameter (sheath) Material wire insulation Amount wires Conductor crosssection (wire) Material conductor wire Conductor type (wire) Material wire insulation (Data) Amount wires (Data) Conductor crosssection wire (Data) Material conductor wire (Data) Wire conductor type (Data) Nominal voltage AC max. Electrical resistance line constant wire Electrical resistance coating wire (Data)	80 % (black 1, black 2, black 3), (green-yellow, white, black) PUR 12,8 mm ± 5 % TPE 4 2,5 mm² Stranded copper wire, bare Strand class 5 TPE 2 1,5 mm² Stranded copper wire, bare Stranded copper wire, bare 2 1,5 mm² Stranded copper wire, bare 3 tranded copper wire, bare Stranded copper wire, bare Stranded copper wire, bare Strand class 5 1000 V 8,5 Ω/km @ 20 °C
Cable shielding (coverage) wire arrangement Material jacket Outer-diameter (jacket) Tolerance outer diameter (sheath) Material wire insulation Amount wires Conductor crosssection (wire) Material conductor wire Conductor type (wire) Material wire insulation (Data) Amount wires (Data) Conductor crosssection wire (Data) Material conductor wire (Data) Wire conductor type (Data) Nominal voltage AC max. Electrical resistance line constant wire Electrical resistance coating wire (Data) AC withstand voltage (wire - wire) Power frequency withstand voltage (wire -	80 % (black 1, black 2, black 3), (green-yellow, white, black) PUR 12,8 mm ± 5 % TPE 4 2,5 mm² Stranded copper wire, bare Strand class 5 TPE 2 1,5 mm² Stranded copper wire, bare Stranded copper wire, bare 1,5 mm² Stranded copper wire, bare 1,5 mm² Stranded copper wire, bare Strand class 5 1000 V 8,5 Ω/km @ 20 °C 14 Ω/km @ 20 °C
Cable shielding (coverage) wire arrangement Material jacket Outer-diameter (jacket) Tolerance outer diameter (sheath) Material wire insulation Amount wires Conductor crosssection (wire) Material conductor wire Conductor type (wire) Material wire insulation (Data) Amount wires (Data) Conductor crosssection wire (Data) Material conductor wire (Data) Wire conductor type (Data) Nominal voltage AC max. Electrical resistance line constant wire Electrical resistance voitage (wire - wire) Power frequency withstand voltage (wire - jacket)	80 % (black 1, black 2, black 3), (green-yellow, white, black) PUR 12,8 mm ± 5 % TPE 4 2,5 mm² Stranded copper wire, bare Strand class 5 TPE 2 1,5 mm² Stranded copper wire, bare Strand class 5 TPE 4 4 4 4 7 7 8 7 8 8 8 8 8 8 8 8 9 8 8 9 8 8 8 8
Cable shielding (coverage) wire arrangement Material jacket Outer-diameter (jacket) Tolerance outer diameter (sheath) Material wire insulation Amount wires Conductor crosssection (wire) Material conductor wire Conductor type (wire) Material wire insulation (Data) Amount wires (Data) Conductor crosssection wire (Data) Material conductor wire (Data) Wire conductor type (Data) Wire conductor type (Data) Nominal voltage AC max. Electrical resistance line constant wire Electrical resistance coating wire (Data) AC withstand voltage (wire - wire) Power frequency withstand voltage (wire - jacket) Min. operating temperature (fixed) Operating temperature min. (dynamic)	80 % (black 1, black 2, black 3), (green-yellow, white, black) PUR 12,8 mm ± 5 % TPE 4 2,5 mm² Stranded copper wire, bare Strand class 5 TPE 2 1,5 mm² Stranded copper wire, bare Strand class 5 TPE 4 4 4 4 5 % TPE 4 4 6 % 6 % 6 % 6 % 6 % 6 % 6 % 6 % 6 % 6 %
Cable shielding (coverage) wire arrangement Material jacket Outer-diameter (jacket) Tolerance outer diameter (sheath) Material wire insulation Amount wires Conductor crosssection (wire) Material conductor wire Conductor type (wire) Material wire insulation (Data) Amount wires (Data) Conductor crosssection wire (Data) Material conductor wire (Data) Wire conductor type (Data) Nominal voltage AC max. Electrical resistance line constant wire Electrical resistance coating wire (Data) AC withstand voltage (wire - wire) Power frequency withstand voltage (wire - jacket) Min. operating temperature (static) Max. operating temperature (fixed)	80 % (black 1, black 2, black 3), (green-yellow, white, black) PUR 12,8 mm ± 5 % TPE 4 2,5 mm² Stranded copper wire, bare Strand class 5 TPE 2 1,5 mm² Stranded copper wire, bare Stranded copper wire, bare 1,5 mm² Stranded copper wire, bare 4 4 2,5 mm² Strand class 5 TPE 2 1,5 mm² Stranded copper wire, bare 4 4 kV 4 kV -25 °C 80 °C



chemical resistance	Good, application-related testing
Gasoline resistance	Good, application-related testing
Oil resistance	DIN EN 60811-404 Good, application-related testing
Bending radius (fixed)	5 x Outer diameter
Bending radius (dynamic)	10 x Outer diameter
Travel speed (C-track)	5 Mio.
Torsion stress	± 15 °/m