

M23 SERVO CABLE

Specification: 6FX8002-5CS01-1CC0

Power cable for SINAMICS S120 and Motors with M23 connection

Female straight - pre-wired terminals

M23, 6-pole

4-pole used

Further cable lengths on request.


Plastic housings with good resistance against chemicals and oils.

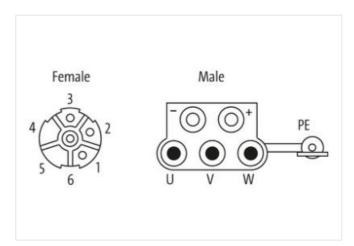
The resistance to aggressive media should be individually tested for your application. Further details on request.

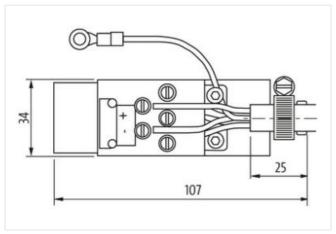
Power cores: 12 A (1.5 mm²), 15 A (2.5 mm²); brake cores: 5 A (1.5 mm²)

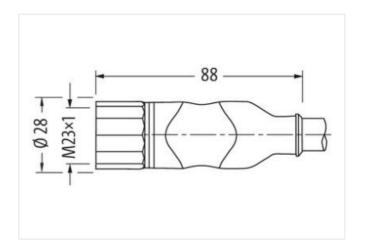
Link to Product

Illustration









Product may differ from Image

Cable length	22 m
Side 1	
Tightening torque	2 Nm
Family construction form	M23
Thread	M23 x 1
Width across flats	SW27

The information in this Product-PDF has been compiled with the utmost care.

Liability for the correctness completeness and topicality of the information is restricted to gross negligence. Version: 2024-05-19



stay connected

ECLASS-6.0	27279218
ECLASS-6.1	27279218
ECLASS-7.0	27279218
ECLASS-8.0	27279218
ECLASS-9.0	27060327
ECLASS-10.1	27060311
ECLASS-11.1	27060311
ECLASS-12.0	27060327
ETIM-5.0	EC001855
customs tariff number	85444290
GTIN	4048879555081
Packaging unit	1
Electrical data Supply	
Operating voltage AC max.	630 V
Operating voltage DC max.	630 V
	•••
Device protection Electrical	
Degree of protection (EN IEC 60529)	IP20, IP67
Pollution Degree	3
Mechanical data Material data	
Coating locking	nickel plated
Material housing	PUR
Locking material	Brass
Mechanical data Mounting data	
· · · · · ·	instant array Chaling are tastion
Mounting method	inserted, screwed, Shaking protection
Environmental characteristics Climatic	
On a water or to make water was ratio	-25 °C
Operating temperature min.	20 0
Operating temperature max.	85 °C
· · ·	
Operating temperature max.	85 °C
Operating temperature max. Additional condition temperature range	85 °C depending on cable quality
Operating temperature max. Additional condition temperature range Important installation notes	85 °C
Operating temperature max. Additional condition temperature range Important installation notes Note on strain relief	85 °C depending on cable quality Protect the connectors by suitable measures from mechanical loads, e.g. by the usage of cable ties. Attention: Observe the permissible bending radii when laying cables, as the IP protection class can be
Operating temperature max. Additional condition temperature range Important installation notes Note on strain relief Note on bending radius Installation Cable	85 °C depending on cable quality Protect the connectors by suitable measures from mechanical loads, e.g. by the usage of cable ties. Attention: Observe the permissible bending radii when laying cables, as the IP protection class can be endangered by excessive bending forces.
Operating temperature max. Additional condition temperature range Important installation notes Note on strain relief Note on bending radius Installation Cable Cable identification	depending on cable quality Protect the connectors by suitable measures from mechanical loads, e.g. by the usage of cable ties. Attention: Observe the permissible bending radii when laying cables, as the IP protection class can be endangered by excessive bending forces.
Operating temperature max. Additional condition temperature range Important installation notes Note on strain relief Note on bending radius Installation Cable Cable identification Jacket Color	85 °C depending on cable quality Protect the connectors by suitable measures from mechanical loads, e.g. by the usage of cable ties. Attention: Observe the permissible bending radii when laying cables, as the IP protection class can be endangered by excessive bending forces. 854 orange
Operating temperature max. Additional condition temperature range Important installation notes Note on strain relief Note on bending radius Installation Cable Cable identification Jacket Color Type of Certificate	85 °C depending on cable quality Protect the connectors by suitable measures from mechanical loads, e.g. by the usage of cable ties. Attention: Observe the permissible bending radii when laying cables, as the IP protection class can be endangered by excessive bending forces. 854 orange cURus
Operating temperature max. Additional condition temperature range Important installation notes Note on strain relief Note on bending radius Installation Cable Cable identification Jacket Color Type of Certificate Amount stranding	85 °C depending on cable quality Protect the connectors by suitable measures from mechanical loads, e.g. by the usage of cable ties. Attention: Observe the permissible bending radii when laying cables, as the IP protection class can be endangered by excessive bending forces. 854 orange cURus
Operating temperature max. Additional condition temperature range Important installation notes Note on strain relief Note on bending radius Installation Cable Cable identification Jacket Color Type of Certificate Amount stranding Stranding	85 °C depending on cable quality Protect the connectors by suitable measures from mechanical loads, e.g. by the usage of cable ties. Attention: Observe the permissible bending radii when laying cables, as the IP protection class can be endangered by excessive bending forces. 854 orange cURus 1 4 wires with Filler twisted
Operating temperature max. Additional condition temperature range Important installation notes Note on strain relief Note on bending radius Installation Cable Cable identification Jacket Color Type of Certificate Amount stranding Stranding Cable shielding (type)	85 °C depending on cable quality Protect the connectors by suitable measures from mechanical loads, e.g. by the usage of cable ties. Attention: Observe the permissible bending radii when laying cables, as the IP protection class can be endangered by excessive bending forces. 854 orange cURus 1 4 wires with Filler twisted copper braid, tinned
Operating temperature max. Additional condition temperature range Important installation notes Note on strain relief Note on bending radius Installation Cable Cable identification Jacket Color Type of Certificate Amount stranding Stranding Cable shielding (type) Cable shielding (coverage)	85 °C depending on cable quality Protect the connectors by suitable measures from mechanical loads, e.g. by the usage of cable ties. Attention: Observe the permissible bending radii when laying cables, as the IP protection class can be endangered by excessive bending forces. 854 orange cURus 1 4 wires with Filler twisted copper braid, tinned 85 %
Operating temperature max. Additional condition temperature range Important installation notes Note on strain relief Note on bending radius Installation Cable Cable identification Jacket Color Type of Certificate Amount stranding Stranding Cable shielding (type) Cable shielding (coverage) Banding	depending on cable quality Protect the connectors by suitable measures from mechanical loads, e.g. by the usage of cable ties. Attention: Observe the permissible bending radii when laying cables, as the IP protection class can be endangered by excessive bending forces. 854 orange cURus 1 4 wires with Filler twisted copper braid, tinned 85 % Fiber tape, Fleece
Operating temperature max. Additional condition temperature range Important installation notes Note on strain relief Note on bending radius Installation Cable Cable identification Jacket Color Type of Certificate Amount stranding Stranding Cable shielding (type) Cable shielding (coverage) Banding Filler	85 °C depending on cable quality Protect the connectors by suitable measures from mechanical loads, e.g. by the usage of cable ties. Attention: Observe the permissible bending radii when laying cables, as the IP protection class can be endangered by excessive bending forces. 854 orange cURus 1 4 wires with Filler twisted copper braid, tinned 85 % Fiber tape, Fleece yes
Operating temperature max. Additional condition temperature range Important installation notes Note on strain relief Note on bending radius Installation Cable Cable identification Jacket Color Type of Certificate Amount stranding Stranding Cable shielding (type) Cable shielding (coverage) Banding Filler wire arrangement	85 °C depending on cable quality Protect the connectors by suitable measures from mechanical loads, e.g. by the usage of cable ties. Attention: Observe the permissible bending radii when laying cables, as the IP protection class can be endangered by excessive bending forces. 854 orange cURus 1 4 wires with Filler twisted copper braid, tinned 85 % Fiber tape, Fleece yes black W/L3/D/L-, black U/L1/C/L+, black V/L2, green-yellow
Operating temperature max. Additional condition temperature range Important installation notes Note on strain relief Note on bending radius Installation Cable Cable identification Jacket Color Type of Certificate Amount stranding Stranding Cable shielding (type) Cable shielding (coverage) Banding Filler wire arrangement Cable weigth	85 °C depending on cable quality Protect the connectors by suitable measures from mechanical loads, e.g. by the usage of cable ties. Attention: Observe the permissible bending radii when laying cables, as the IP protection class can be endangered by excessive bending forces. 854 orange cURus 1 4 wires with Filler twisted copper braid, tinned 85 % Fiber tape, Fleece yes black W/L3/D/L-, black U/L1/C/L+, black V/L2, green-yellow 141,9 g/m
Operating temperature max. Additional condition temperature range Important installation notes Note on strain relief Note on bending radius Installation Cable Cable identification Jacket Color Type of Certificate Amount stranding Stranding Cable shielding (type) Cable shielding (coverage) Banding Filler wire arrangement Cable weigth Material jacket	depending on cable quality Protect the connectors by suitable measures from mechanical loads, e.g. by the usage of cable ties. Attention: Observe the permissible bending radii when laying cables, as the IP protection class can be endangered by excessive bending forces. 854 orange cURus 1 4 wires with Filler twisted copper braid, tinned 85 % Fiber tape, Fleece yes black W/L3/D/L-, black U/L1/C/L+, black V/L2, green-yellow 141,9 g/m TMPU
Operating temperature max. Additional condition temperature range Important installation notes Note on strain relief Note on bending radius Installation Cable Cable identification Jacket Color Type of Certificate Amount stranding Stranding Cable shielding (type) Cable shielding (coverage) Banding Filler wire arrangement Cable weigth Material jacket Freedom from ingredients (jacket)	depending on cable quality Protect the connectors by suitable measures from mechanical loads, e.g. by the usage of cable ties. Attention: Observe the permissible bending radii when laying cables, as the IP protection class can be endangered by excessive bending forces. 854 orange cURus 1 4 wires with Filler twisted copper braid, tinned 85 % Fiber tape, Fleece yes black W/L3/D/L-, black U/L1/C/L+, black V/L2, green-yellow 141,9 g/m TMPU lead-free, CFC-free, halogen-free, silicone-free
Operating temperature max. Additional condition temperature range Important installation notes Note on strain relief Note on bending radius Installation Cable Cable identification Jacket Color Type of Certificate Amount stranding Stranding Cable shielding (type) Cable shielding (coverage) Banding Filler wire arrangement Cable weigth Material jacket Freedom from ingredients (jacket) Outer-diameter (jacket)	85 °C depending on cable quality Protect the connectors by suitable measures from mechanical loads, e.g. by the usage of cable ties. Attention: Observe the permissible bending radii when laying cables, as the IP protection class can be endangered by excessive bending forces. 854 orange cURus 1 4 wires with Filler twisted copper braid, tinned 85 % Fiber tape, Fleece yes black W/L3/D/L-, black U/L1/C/L+, black V/L2, green-yellow 141,9 g/m TMPU lead-free, CFC-free, halogen-free, silicone-free 8,6 mm
Operating temperature max. Additional condition temperature range Important installation notes Note on strain relief Note on bending radius Installation Cable Cable identification Jacket Color Type of Certificate Amount stranding Stranding Cable shielding (type) Cable shielding (coverage) Banding Filler wire arrangement Cable weigth Material jacket Freedom from ingredients (jacket)	depending on cable quality Protect the connectors by suitable measures from mechanical loads, e.g. by the usage of cable ties. Attention: Observe the permissible bending radii when laying cables, as the IP protection class can be endangered by excessive bending forces. 854 orange cURus 1 4 wires with Filler twisted copper braid, tinned 85 % Fiber tape, Fleece yes black W/L3/D/L-, black U/L1/C/L+, black V/L2, green-yellow 141,9 g/m TMPU lead-free, CFC-free, halogen-free, silicone-free



Tolerance outer diameter wire insulation (Power)	±5 %
Ingredient freeness wire insulation (Power)	lead-free, CFC-free, halogen-free, silicone-free
Printing colour wire insulation (Power)	white (isolation black)
Amount wires (Power)	4
Amount strands wire (Power)	84
Diameter of single wires (Power)	0,15 mm
Wire conductor cross section (Power)	1,5 mm ²
Material conductor wire (Power)	Stranded copper wire, bare
Conductor type wire (Power)	strand class 6
Max. rated voltage (conductor - conductor)	1000 V
Max. rated voltage (conductor - ground)	600 V
Current load capacity (standard)	to DIN VDE 0298-4
Current carrying capacity min. wire (Power)	14,4 A
Electrical resistance coating wire (Power)	13,7 Ω/km @20 °C
AC withstand voltage (wire - wire)	4 kV @ 300 s
Electrical capacity line constant (wire - wire)	90000 pF/km
Electrical capacity line constant (wire - shield)	160000 pF/km
Power frequency withstand voltage (wire - jacket)	4 kV @ 300 s
AC withstand voltage (wire - shield)	4 kV @ 300 s
Isolation resistance	2500 MΩ × km
Electrical capacity line constant (wire - shield) (power)	200000 pF/km
Electrical capacity line constant (wire - wire) (power)	120000 pF/km
AC withstand voltage power (wire - shield)	4 kV @ 300 s
Power frequency withstand voltage power (wire - jacket)	4 kV @ 300 s
AC withstand voltage power (wire - wire)	4 kV @ 300 s
Min. operating temperature (static)	-30 °C
Max. operating temperature (fixed)	80 °C
Operating temperature min. (dynamic)	-30 °C
Operating temperature max. (dynamic)	80 °C
Flame resistance	UL 1581 § 1090 IEC 60332-2-2 UL 1581 § 1100 FT2
chemical resistance	Good, application-related testing
Gasoline resistance	Good, application-related testing
Oil resistance	DIN EN 60811-404 Good, application-related testing
Bending radius (fixed)	4 x Outer diameter
Bending radius (dynamic)	7,5 x Outer diameter
No. of bending cycles (C-track)	10 Mio. @ 25 °C
Traversing distance (C-track)	50 m @ 25 °C horizontal
Travel speed (C-track)	5 m/s @ 25 °C
Torsion stress	± 30 °/m