

DRIVE CLIQ CABLE

Specification: 6FX8002-2DC10-1AJ5

DRIVE-CLiQ signal cable for SINAMICS S120 and motors with DC 24 V wires

Male straight – male straight DRIVE-CLiQ IP67 – DRIVE CLiQ IP20

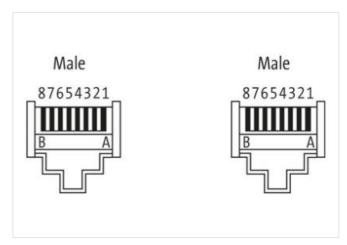
Further cable lengths on request.

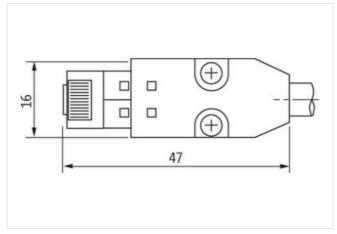
The resistance to aggressive media should be individually tested for your application. Further details on request.

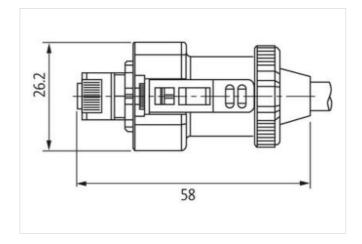
Link to Product

Illustration









Product may differ from Image

Cable length	8,5 m
Side 1	
Mounting method	pluggable
Family construction form	RJ45
Side 2	
Mounting method	pluggable
Commercial data	
ECLASS-6.0	27061801



stay connected

ECLASS-7.0	27061801
ECLASS-8.0	27061801
ECLASS-9.0	27061801
ECLASS-10.1	27060307
ECLASS-11.1	27060307
ECLASS-12.0	27060307
ETIM-5.0	EC000830
customs tariff number	85444210
GTIN	4048879552998
Packaging unit	1
Electrical data Supply	
Operating voltage AC max.	30 V
Operating voltage DC max.	30 V
Operating current max.	1,76 A
Device protection Electrical	
	IDOO IDOO
Degree of protection (EN IEC 60529) Pollution Degree	IP20, IP67 3
-	0.5 kV
Rated surge voltage Material group (IEC 60664-1)	U,5 KV
	"
Mechanical data Mounting data	
Looking techniques	DRIVE-CLIQ
Environmental characteristics Climatic	
Operating temperature min.	-20 °C
Operating temperature max.	80 °C
Additional condition temperature range	depending on cable quality
Important installation notes	
Important installation notes Note on strain relief	Protect the connectors by suitable measures from mechanical loads, e.g. by the usage of cable ties.
•	Protect the connectors by suitable measures from mechanical loads, e.g. by the usage of cable ties. Attention: Observe the permissible bending radii when laying cables, as the IP protection class can be endangered by excessive bending forces.
Note on strain relief	Attention: Observe the permissible bending radii when laying cables, as the IP protection class can be
Note on strain relief Note on bending radius	Attention: Observe the permissible bending radii when laying cables, as the IP protection class can be
Note on strain relief Note on bending radius Installation Cable	Attention: Observe the permissible bending radii when laying cables, as the IP protection class can be endangered by excessive bending forces.
Note on strain relief Note on bending radius Installation Cable wire arrangement Cable identification	Attention: Observe the permissible bending radii when laying cables, as the IP protection class can be endangered by excessive bending forces. green, yellow, pink, blue, red, black 880
Note on strain relief Note on bending radius Installation Cable wire arrangement	Attention: Observe the permissible bending radii when laying cables, as the IP protection class can be endangered by excessive bending forces. green, yellow, pink, blue, red, black
Note on strain relief Note on bending radius Installation Cable wire arrangement Cable identification Jacket Color	Attention: Observe the permissible bending radii when laying cables, as the IP protection class can be endangered by excessive bending forces. green, yellow, pink, blue, red, black 880 green
Note on strain relief Note on bending radius Installation Cable wire arrangement Cable identification Jacket Color Amount stranding	Attention: Observe the permissible bending radii when laying cables, as the IP protection class can be endangered by excessive bending forces. green, yellow, pink, blue, red, black 880 green 2
Note on strain relief Note on bending radius Installation Cable wire arrangement Cable identification Jacket Color Amount stranding Stranding	Attention: Observe the permissible bending radii when laying cables, as the IP protection class can be endangered by excessive bending forces. green, yellow, pink, blue, red, black 880 green 2 2 wires twisted
Note on strain relief Note on bending radius Installation Cable wire arrangement Cable identification Jacket Color Amount stranding Stranding Stranding (type 2)	Attention: Observe the permissible bending radii when laying cables, as the IP protection class can be endangered by excessive bending forces. green, yellow, pink, blue, red, black 880 green 2 2 wires twisted 2 wires around Stranding combination twisted
Note on strain relief Note on bending radius Installation Cable wire arrangement Cable identification Jacket Color Amount stranding Stranding Stranding (type 2) Cable shielding (type)	Attention: Observe the permissible bending radii when laying cables, as the IP protection class can be endangered by excessive bending forces. green, yellow, pink, blue, red, black 880 green 2 2 wires twisted 2 wires around Stranding combination twisted copper braiding, bare
Note on strain relief Note on bending radius Installation Cable wire arrangement Cable identification Jacket Color Amount stranding Stranding Stranding (type 2) Cable shielding (type) Cable shielding (coverage)	Attention: Observe the permissible bending radii when laying cables, as the IP protection class can be endangered by excessive bending forces. green, yellow, pink, blue, red, black 880 green 2 2 wires twisted 2 wires around Stranding combination twisted copper braiding, bare 85 %
Note on strain relief Note on bending radius Installation Cable wire arrangement Cable identification Jacket Color Amount stranding Stranding Stranding (type 2) Cable shielding (type) Cable shielding (coverage) wire arrangement	Attention: Observe the permissible bending radii when laying cables, as the IP protection class can be endangered by excessive bending forces. green, yellow, pink, blue, red, black 880 green 2 2 wires twisted 2 wires around Stranding combination twisted copper braiding, bare 85 % green, yellow, pink, blue, red, black
Note on strain relief Note on bending radius Installation Cable wire arrangement Cable identification Jacket Color Amount stranding Stranding Stranding (type 2) Cable shielding (type) Cable shielding (coverage) wire arrangement Cable weigth	Attention: Observe the permissible bending radii when laying cables, as the IP protection class can be endangered by excessive bending forces. green, yellow, pink, blue, red, black 880 green 2 2 wires twisted 2 wires around Stranding combination twisted copper braiding, bare 85 % green, yellow, pink, blue, red, black 75,9 g/m
Note on strain relief Note on bending radius Installation Cable wire arrangement Cable identification Jacket Color Amount stranding Stranding Stranding (type 2) Cable shielding (type) Cable shielding (coverage) wire arrangement Cable weigth Material jacket	Attention: Observe the permissible bending radii when laying cables, as the IP protection class can be endangered by excessive bending forces. green, yellow, pink, blue, red, black 880 green 2 2 wires twisted 2 wires around Stranding combination twisted copper braiding, bare 85 % green, yellow, pink, blue, red, black 75,9 g/m PUR
Note on strain relief Note on bending radius Installation Cable wire arrangement Cable identification Jacket Color Amount stranding Stranding Stranding (type 2) Cable shielding (type) Cable shielding (coverage) wire arrangement Cable weigth Material jacket Outer-diameter (jacket)	Attention: Observe the permissible bending radii when laying cables, as the IP protection class can be endangered by excessive bending forces. green, yellow, pink, blue, red, black 880 green 2 wires twisted 2 wires around Stranding combination twisted copper braiding, bare 85 % green, yellow, pink, blue, red, black 75,9 g/m PUR 6,9 mm
Note on strain relief Note on bending radius Installation Cable wire arrangement Cable identification Jacket Color Amount stranding Stranding Stranding (type 2) Cable shielding (type) Cable shielding (coverage) wire arrangement Cable weigth Material jacket Outer-diameter (jacket) Tolerance outer diameter (sheath)	Attention: Observe the permissible bending radii when laying cables, as the IP protection class can be endangered by excessive bending forces. green, yellow, pink, blue, red, black 880 green 2 wires twisted 2 wires around Stranding combination twisted copper braiding, bare 85 % green, yellow, pink, blue, red, black 75,9 g/m PUR 6,9 mm ± 5 %
Note on strain relief Note on bending radius Installation Cable wire arrangement Cable identification Jacket Color Amount stranding Stranding Stranding (type 2) Cable shielding (type) Cable shielding (coverage) wire arrangement Cable weigth Material jacket Outer-diameter (jacket) Tolerance outer diameter (sheath) Material wire insulation	Attention: Observe the permissible bending radii when laying cables, as the IP protection class can be endangered by excessive bending forces. green, yellow, pink, blue, red, black 880 green 2 2 wires twisted 2 wires around Stranding combination twisted copper braiding, bare 85 % green, yellow, pink, blue, red, black 75,9 g/m PUR 6,9 mm ± 5 % Polyolefin
Note on strain relief Note on bending radius Installation Cable wire arrangement Cable identification Jacket Color Amount stranding Stranding Stranding (type 2) Cable shielding (type) Cable shielding (coverage) wire arrangement Cable weigth Material jacket Outer-diameter (jacket) Tolerance outer diameter (sheath) Material wire insulation Amount wires	Attention: Observe the permissible bending radii when laying cables, as the IP protection class can be endangered by excessive bending forces. green, yellow, pink, blue, red, black 880 green 2 2 wires twisted 2 wires around Stranding combination twisted copper braiding, bare 85 % green, yellow, pink, blue, red, black 75,9 g/m PUR 6,9 mm ± 5 % Polyolefin 4
Note on strain relief Note on bending radius Installation Cable wire arrangement Cable identification Jacket Color Amount stranding Stranding Stranding (type 2) Cable shielding (type) Cable shielding (coverage) wire arrangement Cable weigth Material jacket Outer-diameter (jacket) Tolerance outer diameter (sheath) Material wire insulation Amount wires Conductor crosssection (wire)	Attention: Observe the permissible bending radii when laying cables, as the IP protection class can be endangered by excessive bending forces. green, yellow, pink, blue, red, black 880 green 2 2 wires twisted 2 wires around Stranding combination twisted copper braiding, bare 85 % green, yellow, pink, blue, red, black 75,9 g/m PUR 6,9 mm ± 5 % Polyolefin 4 0,2 mm²
Note on strain relief Note on bending radius Installation Cable wire arrangement Cable identification Jacket Color Amount stranding Stranding Stranding (type 2) Cable shielding (type) Cable shielding (coverage) wire arrangement Cable weigth Material jacket Outer-diameter (jacket) Tolerance outer diameter (sheath) Material wire insulation Amount wires Conductor crosssection (wire) Material wire insulation (Data)	Attention: Observe the permissible bending radii when laying cables, as the IP protection class can be endangered by excessive bending forces. green, yellow, pink, blue, red, black 880 green 2 2 wires twisted 2 wires around Stranding combination twisted copper braiding, bare 85 % green, yellow, pink, blue, red, black 75,9 g/m PUR 6,9 mm ± 5 % Polyolefin 4 0,2 mm² Polyolefin
Note on strain relief Note on bending radius Installation Cable wire arrangement Cable identification Jacket Color Amount stranding Stranding Stranding (type 2) Cable shielding (type) Cable shielding (coverage) wire arrangement Cable weigth Material jacket Outer-diameter (jacket) Tolerance outer diameter (sheath) Material wire insulation Amount wires Conductor crosssection (wire) Material wire insulation (Data) Amount wires (Data)	Attention: Observe the permissible bending radii when laying cables, as the IP protection class can be endangered by excessive bending forces. green, yellow, pink, blue, red, black 880 green 2 2 wires twisted 2 wires around Stranding combination twisted copper braiding, bare 85 % green, yellow, pink, blue, red, black 75,9 g/m PUR 6,9 mm ± 5 % Polyolefin 4 0,2 mm² Polyolefin 2
Note on strain relief Note on bending radius Installation Cable wire arrangement Cable identification Jacket Color Amount stranding Stranding Stranding (type 2) Cable shielding (type) Cable shielding (coverage) wire arrangement Cable weigth Material jacket Outer-diameter (jacket) Tolerance outer diameter (sheath) Material wire insulation Amount wires Conductor crosssection (wire) Material wire insulation (Data) Amount wires (Data) Conductor crosssection wire (Data)	Attention: Observe the permissible bending radii when laying cables, as the IP protection class can be endangered by excessive bending forces. green, yellow, pink, blue, red, black 880 green 2 2 wires twisted 2 wires around Stranding combination twisted copper braiding, bare 85 % green, yellow, pink, blue, red, black 75,9 g/m PUR 6,9 mm ± 5 % Polyolefin 4 0,2 mm² Polyolefin 2 0,38 mm²

The information in this Product-PDF has been compiled with the utmost care. Liability for the correctness completeness and topicality of the information is restricted to gross negligence. Version: 2024-05-19



Operating temperature max. (dynamic)	60 °C
Flame resistance	UL 1581 § 1090 UL 1581 § 1100 FT2 IEC 60332-2-2
chemical resistance	Good, application-related testing
Gasoline resistance	Good, application-related testing
Oil resistance	Good, application-related testing DIN EN 60811-404
Bending radius (installation)	x Outer diameter
Bending radius (fixed)	x Outer diameter
Bending radius (dynamic)	10 x Outer diameter
No. of bending cycles (C-track)	5 Mio.
Torsion stress	± 30 °/m