

stay connected

M12 female 0° A-cod. with cable V4A

PUR 4x0.34 bk UL/CSA+drag ch. 25m

Female straight

M12, 4-pole

Stainless steel 1.4404 (V4A)

Art-No. 7005 - M12 Lite - (plastic hexagonal screw) on request


Plastic housings with good resistance against chemicals and oils.

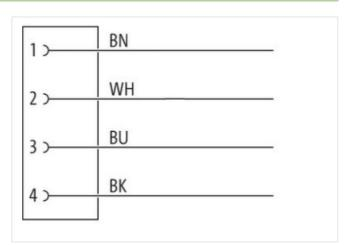
The resistance to aggressive media should be individually tested for your application. Further details on request.

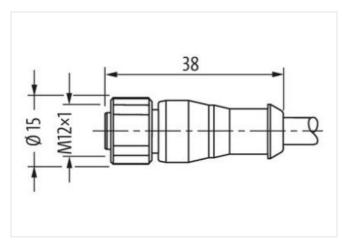
Further cable lengths on request.

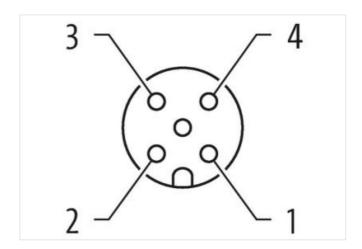
Link to Product

Illustration









Product may differ from Image





25 m Cable length

Side 1

0,6 Nm Tightening torque

The information in this Product-PDF has been compiled with the utmost care.

Liability for the correctness completeness and topicality of the information is restricted to gross negligence. Version: 2024-05-17



stay connected

Mounting method	inserted, screwed
Mounting method Coating contact	·
Family construction form	gold plated M12
Thread	M12 x 1
suitable for corrugated tube (internal Ø)	10 mm
Coding	A
Material contact	
No. of poles	Copper alloy 4
Width across flats	SW13
Degree of protection (EN IEC 60529)	IP65, IP66K, IP67
Side 2	
Stripping length (jacket)	20 mm
Coating contact	gold plated
Commercial data	9 - 1 - m
ECLASS-6.0	27279218
ECLASS-6.1	27279218
ECLASS-7.0	27279218
ECLASS-8.0	27279218
ECLASS-9.0	27060311
ECLASS-10.1	27060311
ECLASS-11.1	27060311
ECLASS-12.0	27060311
ETIM-5.0	EC001855
customs tariff number	85444290
GTIN	4048879111140
Packaging unit	1
Electrical data Supply	
Operating voltage AC max.	250 V
Operating voltage DC max.	250 V
Operating voltage AC (UL-listed)	30 V
Operating voltage DC (UL-listed)	30 V
Current operating per contact max.	4 A
Diagnostics	
Status indication LED	no
Installation Connection	
Stripping length (jacket)	20 mm
Device protection Electrical	
Additional condition protection degree	inserted, screwed
Pollution Degree	3
Rated surge voltage	2,5 kV
Material group (IEC 60664-1)	I
Mechanical data Material data	
Material gasket	FKM
Material housing	PUR
Locking material	Stainless steel 1.4404 (V4A)
Mechanical data Mounting data	
Mounting method	inserted, screwed, Shaking protection
Environmental characteristics Climatic	
Operating temperature min.	-25 °C
Operating temperature max.	85 °C
Additional condition temperature range	depending on cable quality

The information in this Product-PDF has been compiled with the utmost care. Liability for the correctness completeness and topicality of the information is restricted to gross negligence. Version: 2024-05-17



stay connected

Important installation notes	
lote on strain relief	Protect the connectors by suitable measures from mechanical loads, e.g. by the usage of cable ties.
lote on bending radius	Attention: Observe the permissible bending radii when laying cables, as the IP protection class can be endangered by excessive bending forces.
Conformity	
Product standard	DIN EN 61076-2-101 (M12)
Installation Cable	
•	brown black blue white
vire arrangement Cable identification	brown, black, blue, white 634
Cable Type	3
acket Color	
	black
ype of Certificate	cURus
amount stranding	1
tranding	4 wires twisted
vire arrangement	brown, black, blue, white
Cable weigth	36,3 g/m
Material jacket	PUR
Shore hardness jacket	90 ± 5 Shore A
reedom from ingredients (jacket)	lead-free, cadmium-free, CFC-free, halogen-free, silicone-free
Outer-diameter (jacket)	4,5 mm
olerance outer diameter (sheath)	±5%
Material wire insulation	PP
mount wires	4
uter diameter insulation	1,25 mm
outer diameter tolerance core insulation	± 5 %
hore hardness wire insulation	70 ± 5 Shore D
ngredient freeness wire insulation	lead-free, cadmium-free, CFC-free, halogen-free, silicone-free
mount strands (wire)	42
iameter of single wires	0,1 mm
Conductor crosssection (wire)	0,34 mm ²
Material conductor wire	Stranded copper wire, bare
Conductor type (wire)	strand class 6
Iominal voltage AC max.	300 V
urrent load capacity (standard)	to DIN VDE 0298-4
Current load capacity min. wire	4,8 A
lectrical resistance line constant wire	57 Ω/km @ 20 °C
C withstand voltage (wire - wire)	2,5 kV @ 60 s
ower frequency withstand voltage (wire -	2,5 kV @ 60 s
in. operating temperature (static)	-40 °C
lax. operating temperature (fixed)	80 °C / 90 °C @ 10000 h Operation
perating temperature min. (dynamic)	-25 °C
Operating temperature max. (dynamic)	80 °C / 90 °C @ 10000 h Operation
V resistance	DIN EN ISO 4892-2 A
lame resistance	UL 1581 § 1090 IEC 60332-2-2 UL 1581 § 1100 FT2
nemical resistance	Good, application-related testing
asoline resistance	Good, application-related testing
Dil resistance	Good, application-related testing DIN EN 60811-404
ending radius (fixed)	5 x Outer diameter
Bending radius (dynamic)	10 x Outer diameter
lo. of bending cycles (C-track)	10 Mio. @ 25 °C
raversing distance (C-track)	10 m @ 25 °C horizontal
ravel speed (C-track)	3 m/s @ 25 °C
raver speed (U-track)	3 II/3 W 23 G

Product-PDF for Article 7004-12221-6342500



Torsion stress ± 180 °/m

Torsion speed 35 cycles/min