

M12 female 0° A-cod. with cable Lite

PUR AWG24+22 shielded vt UL/CSA+drag ch. 5m

DeviceNet, CANopen Female straight M12, 5-pole A-coded

7005 - plastic hexagonal screw (M12 Lite)


Plastic housings with good resistance against chemicals and oils.

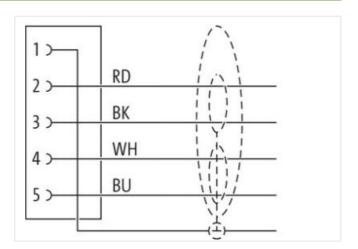
The resistance to aggressive media should be individually tested for your application. Further details on request.

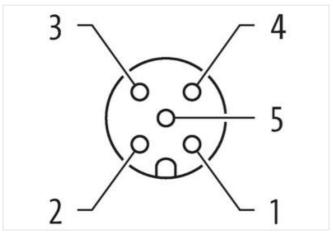
Further cable lengths on request.

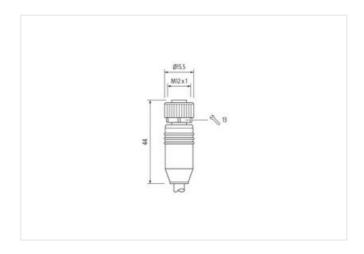
Link to Product

Illustration









Product may differ from Image





Cable length

5 m

Side 1



stay connected

| Tightening torque | 0.6 Nm |
|---|--|
| | · · · · · · · · · · · · · · · · · · · |
| Mounting method | inserted, screwed |
| Coating contact | gold plated |
| Family construction form Thread | M12 × 1 |
| | |
| Coding Material contact | A Constrails: |
| No. of poles | Copper alloy 5 |
| Width across flats | SW13 |
| Degree of protection (EN IEC 60529) | IP65, IP67 |
| | 100, 100 |
| Side 2 | |
| Coating contact | gold plated |
| Commercial data | |
| ECLASS-6.0 | 27061801 |
| ECLASS-7.0 | 27061801 |
| ECLASS-8.0 | 27061801 |
| ECLASS-9.0 | 27061801 |
| ECLASS-10.1 | 27060307 |
| ECLASS-11.1 | 27060307 |
| ECLASS-12.0 | 27060307 |
| ETIM-5.0 | EC001855 |
| customs tariff number | 85444290 |
| GTIN | 4048879655859 |
| Packaging unit | 1 |
| Electrical data Supply | |
| Operating voltage AC max. | 60 V |
| Operating voltage DC max. | 60 V |
| Operating voltage AC (UL-listed) | 30 V |
| Operating voltage DC (UL-listed) | 30 V |
| Current operating per contact max. | 4 A |
| Industrial communication | |
| Supported protocol | CANopen, CANopen, DeviceNet, DeviceNet |
| Diagnostics | |
| Status indication LED | no |
| Device protection Electrical | |
| | |
| Additional condition protection degree | inserted, screwed |
| Pollution Degree | 3 |
| Rated surge voltage | 1,5 kV |
| Material group (IEC 60664-1) | 1 |
| Mechanical data | |
| Contour for corrugated hose | without |
| Mechanical data Material data | |
| Material housing | PUR |
| Locking material | PA |
| Mechanical data Mounting data | |
| Mounting method | inserted, screwed, Shaking protection |
| Environmental characteristics Climati | c |
| Operating temperature min. | -25 °C |
| Operating temperature max. | 85 °C |
| | depending on cable quality |
| Additional condition temperature range | depending on cable quality |

The information in this Product-PDF has been compiled with the utmost care. Liability for the correctness completeness and topicality of the information is restricted to gross negligence. Version: 2024-05-18



stay connected

| Important installation notes | | |
|--|---|--|
| ote on strain relief | Protect the connectors by suitable measures from mechanical loads, e.g. by the usage of cable ties. | |
| ote on bending radius | Attention: Observe the permissible bending radii when laying cables, as the IP protection class can be endangered by excessive bending forces. | |
| Conformity | | |
| roduct standard | DIN EN 61076-2-101 (M12) | |
| nstallation Cable | | |
| rable identification | 803 | |
| acket Color | violet | |
| ype of Certificate | cURus | |
| ** | 1 | |
| mount stranding | | |
| tranding | 2 wires twisted | |
| mount stranding (type 2) | 1 | |
| tranding (type 2) | 2 Stranded joints twisted | |
| cable shielding (type) | copper braid, tinned | |
| able shielding (coverage) | 65 % | |
| anding | Foil | |
| rain wire (cross-section) | 22 AWG | |
| rire arrangement | (white, blue), (black, red) | |
| able weigth | 63,12 g/m | |
| laterial jacket | PUR | |
| hore hardness jacket | 90 ± 5 Shore A | |
| reedom from ingredients (jacket) | lead-free, cadmium-free, CFC-free, halogen-free, silicone-free | |
| uter-diameter (jacket) | 6,9 mm | |
| olerance outer diameter (sheath) | ±5% | |
| laterial wire insulation | PE | |
| mount wires | 2 | |
| uter diameter insulation | 2,1 mm | |
| uter diameter tolerance core insulation | ±5% | |
| hore hardness wire insulation | 64 ± 5 Shore D | |
| gredient freeness wire insulation | lead-free, CFC-free, halogen-free | |
| mount strands (wire) | 19 | |
| iameter of single wires | 24 AWG | |
| onductor crosssection (wire) | 24 AWG | |
| rain wire (cross-section) | 22 AWG | |
| laterial conductor wire | copper stranded wire, tinned | |
| lectrical function wire | Data | |
| laterial wire insulation (Data) | PE | |
| outer diameter wire insulation (Data) | 1,5 mm | |
| olerance outer diameter wire insulation (data) | ± 53 % | |
| ngredient freeness wire insulation (Data) | lead-free, CFC-free, halogen-free | |
| mount wires (Data) | 2 | |
| mount strands wire (Data) | 19 | |
| iameter of single wires (Data) | 22 AWG | |
| onductor crosssection wire (Data) | 22 AWG | |
| aterial conductor wire (Data) | copper stranded wire, tinned | |
| lectrical function wire (data) | Power | |
| raversing distance (C-track) | 5 m | |
| lominal voltage AC max. | 300 V | |
| urrent load capacity (standard) | to DIN VDE 0298-4 | |
| urrent load capacity min. wire | 4,5 A | |
| urrent load capacity min. Wire (Data) | 6 A | |
| ectrical function wire | Data | |
| | | |



| Characteristic impedance | 120 Ω ± 10 % @ 1 MHz |
|---|--|
| Electrical resistance line constant wire | 78 Ω/km |
| Electrical resistance coating wire (Data) | 54 Ω/km |
| AC withstand voltage (wire - wire) | 2 kV @ 60 s |
| Electric capacitance | 40000 pF/km |
| AC withstand voltage (wire - shield) | 2 kV @ 60 s |
| Min. operating temperature (static) | -40 °C |
| Max. operating temperature (fixed) | 80 °C |
| Operating temperature min. (dynamic) | -30 °C |
| Operating temperature max. (dynamic) | 70 °C |
| Flame resistance | UL 1581 § 1100 FT2 IEC 60332-2-2 UL 1581 § 1090 |
| chemical resistance | Good, application-related testing |
| Gasoline resistance | Good, application-related testing |
| Oil resistance | DIN EN 60811-404 Good, application-related testing |
| Bending radius (installation) | x Outer diameter |
| Bending radius (fixed) | 6 x Outer diameter |
| Bending radius (dynamic) | 10 x Outer diameter |
| Travel speed (C-track) | 1 Mio. |
| No. of torsion cycles | 2 Mio. |
| Torsion stress | ± 30 °/m |
| Torsion speed | 35 cycles/min |