

M12 male 0° D-cod. with cable shielded

TPE 2x2x24AWG SF/UTP CAT5e bu UL/CSA. CM 15m

USA

Ethernet CAT5

Male straight

M12, 4-pole

D-coded

shielded


Further cable lengths on request.

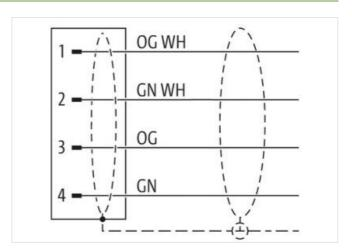
Plastic housings with good resistance against chemicals and oils.

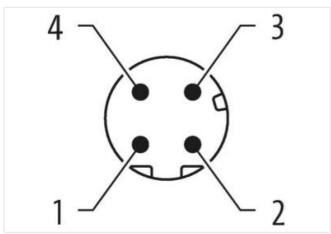
The resistance to aggressive media should be individually tested for your application. Further details on request.

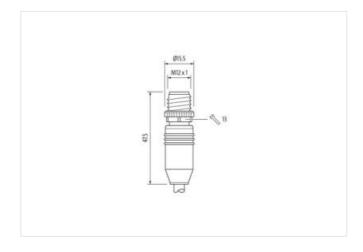
Link to Product

Illustration









Product may differ from Image









Cable length

15 m



stay connected

Side 1	
Tightening torque	0,6 Nm
Mounting method	inserted, screwed
Family construction form	M12
Coding	D
No. of poles	4
Width across flats	SW13
Side 2	
	20
Stripping length (jacket)	20 mm
Commercial data	
ECLASS-6.0	27279218
ECLASS-6.1	27060307
ECLASS-7.0	27060307
ECLASS-8.0	27060307
ECLASS-9.0	27060307
ECLASS-10.1	27060307
ECLASS-11.1	27060307
ECLASS-12.0	27060307
ETIM-5.0	EC002599
customs tariff number	85444290
GTIN	4048879826358
Packaging unit	1
Electrical data Supply	
Operating voltage DC max.	60 V
Current operating per contact max.	1,5 A
Industrial communication	
Transfer perameters	CATE Class D (ICC)/IEC (14001-0000) (EN E0170-1)
rransier parameters	CATS, Class D (ISO/IEC 11801:2002). (EN 50173-1)
Transfer parameters Data transmission rate max.	CAT5, Class D (ISO/IEC 11801:2002), (EN 50173-1) 100 MBit/s
Data transmission rate max.	100 MBit/s
Data transmission rate max. Industrial communication Ethernet fun	100 MBit/s ctionality
Data transmission rate max. Industrial communication Ethernet fun	100 MBit/s
Data transmission rate max. Industrial communication Ethernet fun	100 MBit/s ctionality
Data transmission rate max. Industrial communication Ethernet fun duplex Installation Connection	100 MBit/s ctionality
Data transmission rate max. Industrial communication Ethernet funduplex Installation Connection Stripping length (jacket)	100 MBit/s ctionality Full duplex
Data transmission rate max. Industrial communication Ethernet funduplex Installation Connection Stripping length (jacket) Device protection Electrical	100 MBit/s ctionality Full duplex 20 mm
Data transmission rate max. Industrial communication Ethernet funduplex Installation Connection Stripping length (jacket) Device protection Electrical Degree of protection (EN IEC 60529)	100 MBit/s ctionality Full duplex 20 mm IP65, IP67, IP66K
Data transmission rate max. Industrial communication Ethernet funduplex Installation Connection Stripping length (jacket) Device protection Electrical Degree of protection (EN IEC 60529) Additional condition protection degree	100 MBit/s ctionality Full duplex 20 mm IP65, IP67, IP66K inserted, screwed
Data transmission rate max. Industrial communication Ethernet funduplex Installation Connection Stripping length (jacket) Device protection Electrical Degree of protection (EN IEC 60529) Additional condition protection degree Pollution Degree	100 MBit/s ctionality Full duplex 20 mm IP65, IP67, IP66K inserted, screwed 3
Data transmission rate max. Industrial communication Ethernet funduplex Installation Connection Stripping length (jacket) Device protection Electrical Degree of protection (EN IEC 60529) Additional condition protection degree Pollution Degree Rated surge voltage	100 MBit/s ctionality Full duplex 20 mm IP65, IP67, IP66K inserted, screwed 3 1,5 kV
Data transmission rate max. Industrial communication Ethernet funduplex Installation Connection Stripping length (jacket) Device protection Electrical Degree of protection (EN IEC 60529) Additional condition protection degree Pollution Degree Rated surge voltage Material group (IEC 60664-1)	100 MBit/s ctionality Full duplex 20 mm IP65, IP67, IP66K inserted, screwed 3
Data transmission rate max. Industrial communication Ethernet funduplex Installation Connection Stripping length (jacket) Device protection Electrical Degree of protection (EN IEC 60529) Additional condition protection degree Pollution Degree Rated surge voltage Material group (IEC 60664-1) Mechanical data	100 MBit/s ctionality Full duplex 20 mm IP65, IP67, IP66K inserted, screwed 3 1,5 kV I
Data transmission rate max. Industrial communication Ethernet funduplex Installation Connection Stripping length (jacket) Device protection Electrical Degree of protection (EN IEC 60529) Additional condition protection degree Pollution Degree Rated surge voltage Material group (IEC 60664-1) Mechanical data Contour for corrugated hose	100 MBit/s ctionality Full duplex 20 mm IP65, IP67, IP66K inserted, screwed 3 1,5 kV
Industrial communication Ethernet funduplex Installation Connection Stripping length (jacket) Device protection Electrical Degree of protection (EN IEC 60529) Additional condition protection degree Pollution Degree Rated surge voltage Material group (IEC 60664-1) Mechanical data Contour for corrugated hose Mechanical data Material data	tionality Full duplex 20 mm IP65, IP67, IP66K inserted, screwed 3 1,5 kV I
Industrial communication Ethernet funduplex Installation Connection Stripping length (jacket) Device protection Electrical Degree of protection (EN IEC 60529) Additional condition protection degree Pollution Degree Rated surge voltage Material group (IEC 60664-1) Mechanical data Contour for corrugated hose Mechanical data Material data Coating locking	tionality Full duplex 20 mm IP65, IP67, IP66K inserted, screwed 3 1,5 kV I without
Industrial communication Ethernet funduplex Installation Connection Stripping length (jacket) Device protection Electrical Degree of protection (EN IEC 60529) Additional condition protection degree Pollution Degree Rated surge voltage Material group (IEC 60664-1) Mechanical data Contour for corrugated hose Mechanical data Material data Coating locking	tionality Full duplex 20 mm IP65, IP67, IP66K inserted, screwed 3 1,5 kV I
Industrial communication Ethernet funduplex Installation Connection Stripping length (jacket) Device protection Electrical Degree of protection (EN IEC 60529) Additional condition protection degree Pollution Degree Rated surge voltage Material group (IEC 60664-1) Mechanical data Contour for corrugated hose Mechanical data Material data Coating locking	tionality Full duplex 20 mm IP65, IP67, IP66K inserted, screwed 3 1,5 kV I without
Industrial communication Ethernet funduplex Installation Connection Stripping length (jacket) Device protection Electrical Degree of protection (EN IEC 60529) Additional condition protection degree Pollution Degree Rated surge voltage Material group (IEC 60664-1) Mechanical data Contour for corrugated hose Mechanical data Material data Coating locking Locking material Mechanical data Mounting data	tionality Full duplex 20 mm IP65, IP67, IP66K inserted, screwed 3 1,5 kV I without
Industrial communication Ethernet funduplex Installation Connection Stripping length (jacket) Device protection Electrical Degree of protection (EN IEC 60529) Additional condition protection degree Pollution Degree Rated surge voltage Material group (IEC 60664-1) Mechanical data Contour for corrugated hose Mechanical data Material data Coating locking Locking material Mechanical data Mounting data	tionality Full duplex 20 mm IP65, IP67, IP66K inserted, screwed 3 1,5 kV I without nickel plated Zinc die-casting Shaking protection
Industrial communication Ethernet funduplex Installation Connection Stripping length (jacket) Device protection Electrical Degree of protection (EN IEC 60529) Additional condition protection degree Pollution Degree Rated surge voltage Material group (IEC 60664-1) Mechanical data Contour for corrugated hose Mechanical data Material data Coating locking Locking material Mechanical data Mounting data Mounting method Environmental characteristics Climatic	tionality Full duplex 20 mm IP65, IP67, IP66K inserted, screwed 3 1,5 kV I without nickel plated Zinc die-casting Shaking protection
Industrial communication Ethernet funduplex Installation Connection Stripping length (jacket) Device protection Electrical Degree of protection (EN IEC 60529) Additional condition protection degree Pollution Degree Rated surge voltage Material group (IEC 60664-1) Mechanical data Contour for corrugated hose Mechanical data Material data Coating locking Locking material Mechanical data Mounting data Mounting method Environmental characteristics Climatic Operating temperature min.	tionality Full duplex 20 mm IP65, IP67, IP66K inserted, screwed 3 1,5 kV I without nickel plated Zinc die-casting Shaking protection
Industrial communication Ethernet funduplex Installation Connection Stripping length (jacket) Device protection Electrical Degree of protection (EN IEC 60529) Additional condition protection degree Pollution Degree Rated surge voltage Material group (IEC 60664-1) Mechanical data Contour for corrugated hose Mechanical data Material data Coating locking Locking material Mechanical data Mounting data Mounting method	tionality Full duplex 20 mm IP65, IP67, IP66K inserted, screwed 3 1,5 kV I without nickel plated Zinc die-casting Shaking protection



stay connected

Note on bending radius	Attention: Observe the permissible bending radii when laying cables, as the IP protection class can be endangered by excessive bending forces.
Conformity	
Product standard	DIN EN 61076-2-101 (M12)
	2 2 0.00 2 10. (2)
Installation Cable	• · · ·
Cable identification	S4U
Jacket Color	teal
Type of Certificate	cURus
Amount stranding	2
Stranding	2 wires twisted
Stranding (type 2)	2 Stranded joints twisted
Cable shielding (type)	Metal fleece
Cable shielding (coverage)	75 %
Banding	Fleece
wire arrangement	(orange-white, orange), (green-white, green)
Cable weigth	55,66 g/m
Material jacket	TPE
Freedom from ingredients (jacket)	lead-free, CFC-free
Outer-diameter (jacket)	6,6 mm
Tolerance outer diameter (sheath)	± 5 %
Material wire insulation	HDPE
Amount wires	4
Outer diameter insulation	1,25 mm
Outer diameter tolerance core insulation	±5%
Shore hardness wire insulation	65 ± 3 Shore D
Ingredient freeness wire insulation	lead-free, cadmium-free, CFC-free, halogen-free, silicone-free
Amount strands (wire)	7
Diameter of single wires	22 AWG
Conductor crosssection (wire)	24 AWG
Material conductor wire	copper stranded wire, tinned
Nominal voltage AC max.	300 V
Current load capacity (standard)	to DIN VDE 0298-4
Current load capacity min. wire	4,8 A
Electrical resistance line constant wire	59 Ω/km @ 20 °C
AC withstand voltage (wire - wire)	3 kV @ 60 s
Electrical capacity line constant (wire - wire)	49000 pF/km
Power frequency withstand voltage (wire - jacket)	3 kV @ 60 s
Min. operating temperature (static)	-40 °C
Max. operating temperature (fixed)	80 °C
Operating temperature min. (dynamic)	-5 °C
Operating temperature max. (dynamic)	70 °C
Flame resistance	UL 1581 § 1100 FT2 UL 1581 § 1090 IEC 60332-2-2
chemical resistance	Good, application-related testing
Gasoline resistance	Good, application-related testing
Oil resistance	DIN EN 60811-404 Good, application-related testing
Bending radius (installation)	x Outer diameter
	. Out. statused