

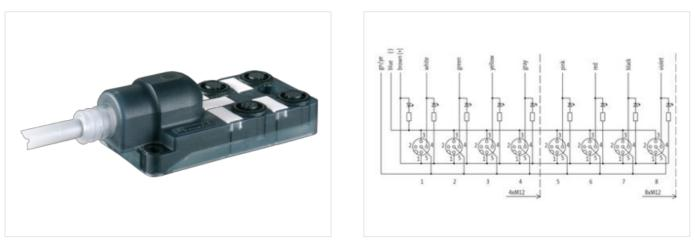
EXACT12, 4XM12, 4 POLE MOULDED CABLE

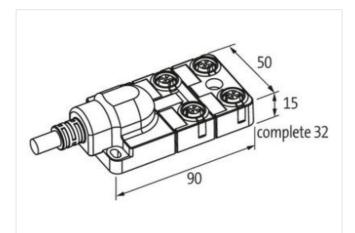
10.0m PUR/PVC 4X0.34+3X0.75

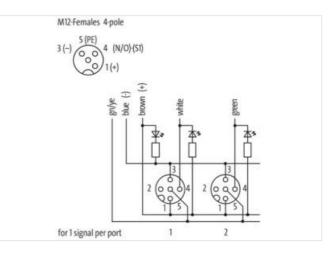
4-way, 4-pole PUR/PVC for NPN signals 24 V DC 10.0 m Further cable lengths on request. Plastic housings with good resistance against chemicals and oils. The resistance to aggressive media should be individually tested for your application. Further details on request.

Link to Product









Product may differ from Image





Commercial data	
ECLASS-6.0	27279219
ECLASS-6.1	27279219
ECLASS-7.0	27279219

The information in this Product-PDF has been compiled with the utmost care. Liability for the correctness completeness and topicality of the information is restricted to gross negligence. Version: 2024-05-19

Murrelektronik ApS | Alexander Foss Gade 13, 1. | 9000 Aalborg | Fon +45 96 35 06 06 | Fax | shop@murrelektronik.dk | shop.murrelektronik.dk



ECLASS-8.0	27279219
ECLASS-9.0	27440108
ECLASS-10.1	27440108
ECLASS-11.1	27440108
ECLASS-12.0	27440108
ETIM-5.0	EC002585
customs tariff number	85444290
GTIN	4048879055994
Packaging unit	1
Electrical data Supply	
Operating voltage DC	24 V
Current operating per contact max.	4 A
Installation Connection	
Mounting set	M12 x 1
Device protection Electrical	
Degree of protection (EN IEC 60529)	IP65, IP67
Device protection Media	
· · ·	
Flame resistance	flame retardant
Mechanical data Material data	
Material housing	Plastic
Mechanical data Mounting data	
Mounting method	Schraubgewinde
Environmental characteristics Climatic	
Operating temperature min.	-20 °C
Operating temperature max.	70 °C
Additional condition temperature range	depending on cable quality
Installation Cable	
Cable identification	333
Cable Type	2
STOOW style jacket	Hybrid, Signal, Power
Jacket Color	gray
Type of Certificate	cURus
Amount stranding	1
Stranding	
oranding	7 wires around Core filler twisted
Filler	
-	7 wires around Core filler twisted yes white, green, yellow, gray, brown, blue, green-yellow
Filler wire arrangement	yes white, green, yellow, gray, brown, blue, green-yellow
Filler	yes
Filler wire arrangement Cable weigth	yes white, green, yellow, gray, brown, blue, green-yellow 105,6 g/m
Filler wire arrangement Cable weigth Material jacket	yes white, green, yellow, gray, brown, blue, green-yellow 105,6 g/m PUR
Filler wire arrangement Cable weigth Material jacket Shore hardness jacket	yes white, green, yellow, gray, brown, blue, green-yellow 105,6 g/m PUR 87 ± 5 Shore A
Filler wire arrangement Cable weigth Material jacket Shore hardness jacket Freedom from ingredients (jacket)	yes white, green, yellow, gray, brown, blue, green-yellow 105,6 g/m PUR 87 ± 5 Shore A lead-free, cadmium-free, CFC-free, silicone-free
Filler wire arrangement Cable weigth Material jacket Shore hardness jacket Freedom from ingredients (jacket) Outer-diameter (jacket)	yes white, green, yellow, gray, brown, blue, green-yellow 105,6 g/m PUR 87 ± 5 Shore A lead-free, cadmium-free, CFC-free, silicone-free 7,4 mm
Filler wire arrangement Cable weigth Material jacket Shore hardness jacket Freedom from ingredients (jacket) Outer-diameter (jacket) Tolerance outer diameter (sheath)	yes white, green, yellow, gray, brown, blue, green-yellow 105,6 g/m PUR 87 ± 5 Shore A lead-free, cadmium-free, CFC-free, silicone-free 7,4 mm ± 5 %
Filler wire arrangement Cable weigth Material jacket Shore hardness jacket Freedom from ingredients (jacket) Outer-diameter (jacket) Tolerance outer diameter (sheath) Material inner jacket	yes white, green, yellow, gray, brown, blue, green-yellow 105,6 g/m PUR 87 ± 5 Shore A lead-free, cadmium-free, CFC-free, silicone-free 7,4 mm ± 5 % PVC
Filler wire arrangement Cable weigth Material jacket Shore hardness jacket Freedom from ingredients (jacket) Outer-diameter (jacket) Tolerance outer diameter (sheath) Material inner jacket Color (inner jacket)	yes white, green, yellow, gray, brown, blue, green-yellow 105,6 g/m PUR 87 ± 5 Shore A lead-free, cadmium-free, CFC-free, silicone-free 7,4 mm ± 5 % PVC gray
Filler wire arrangement Cable weigth Material jacket Shore hardness jacket Freedom from ingredients (jacket) Outer-diameter (jacket) Tolerance outer diameter (sheath) Material inner jacket Color (inner jacket) Material wire insulation	yeswhite, green, yellow, gray, brown, blue, green-yellow105,6 g/mPUR87 ± 5 Shore Alead-free, cadmium-free, CFC-free, silicone-free7,4 mm± 5 %PVCgrayPVC
Filler wire arrangement Cable weigth Material jacket Shore hardness jacket Freedom from ingredients (jacket) Outer-diameter (jacket) Tolerance outer diameter (sheath) Material inner jacket Color (inner jacket) Material wire insulation Amount wires	yeswhite, green, yellow, gray, brown, blue, green-yellow105,6 g/mPUR87 ± 5 Shore Alead-free, cadmium-free, CFC-free, silicone-free7,4 mm± 5 %PVCgrayPVCPVC4
Filler wire arrangement Cable weigth Material jacket Shore hardness jacket Freedom from ingredients (jacket) Outer-diameter (jacket) Tolerance outer diameter (sheath) Material inner jacket Color (inner jacket) Material wire insulation Amount wires Outer diameter insulation	yeswhite, green, yellow, gray, brown, blue, green-yellow105,6 g/mPUR87 ± 5 Shore Alead-free, cadmium-free, CFC-free, silicone-free7,4 mm± 5 %PVCgrayPVC41,3 mm
Filler wire arrangement Cable weigth Material jacket Shore hardness jacket Freedom from ingredients (jacket) Outer-diameter (jacket) Tolerance outer diameter (sheath) Material inner jacket Color (inner jacket) Material wire insulation Amount wires Outer diameter tolerance core insulation	yeswhite, green, yellow, gray, brown, blue, green-yellow105,6 g/mPUR87 ± 5 Shore Alead-free, cadmium-free, CFC-free, silicone-free7,4 mm± 5 %PVCgrayPVC41,3 mm± 5 %
Filler wire arrangement Cable weigth Material jacket Shore hardness jacket Freedom from ingredients (jacket) Outer-diameter (jacket) Tolerance outer diameter (sheath) Material inner jacket Color (inner jacket) Material wire insulation Amount wires Outer diameter tolerance core insulation Shore hardness wire insulation	yes white, green, yellow, gray, brown, blue, green-yellow 105,6 g/m PUR 87 ± 5 Shore A lead-free, cadmium-free, CFC-free, silicone-free 7,4 mm ± 5 % PVC gray PVC 4 1,3 mm ± 5 % 43 ± 5 Shore D

The information in this Product-PDF has been compiled with the utmost care. Liability for the correctness completeness and topicality of the information is restricted to gross negligence. Version: 2024-05-19

Murrelektronik ApS | Alexander Foss Gade 13, 1. | 9000 Aalborg | Fon +45 96 35 06 06 | Fax | shop@murrelektronik.dk | shop.murrelektronik.dk



Traversing distance (C-track)	5 m
Amount strands (wire)	19
Diameter of single wires	0,15 mm
Conductor crosssection (wire)	0,34 mm ²
Material conductor wire	Stranded copper wire, bare
Conductor type (wire)	Strand class 5
Travel speed (C-track)	3
Material wire insulation (Power)	PVC
Outer diameter wire insulation (Power)	1,8 mm
Tolerance outer diameter wire insulation (Power)	±5 %
Shore hardness wire insulation (Power)	43±5 Shore D
Material properties wire insulation (Power)	good machinability
Ingredient freeness wire insulation (Power)	lead-free, cadmium-free, CFC-free, silicone-free
Amount strands wire (Power)	24
Diameter of single wires (Power)	0,2 mm
Wire conductor cross section (Power)	0.75 mm ²
Material conductor wire (Power)	Stranded copper wire, bare
Conductor type wire (Power)	Strand class 5
Max. rated voltage (conductor - conductor)	300 V
Max. rated voltage (conductor - ground)	300 V
Loop resistance	7.8 A
Current load capacity (standard)	to DIN VDE 0298-4
Current load capacity (standard)	4 A
Electrical resistance line constant wire	57 Ω/km @ 20 °C
	26 Ω/km @20 °C
Electrical resistance coating wire (Power) AC withstand voltage (wire - wire)	-
	2 kV @ 60 s
Power frequency withstand voltage (wire - jacket)	2 kV @ 60 s
Min. operating temperature (static)	-30 °C
Max. operating temperature (fixed)	2° 08
Operating temperature min. (dynamic)	-5 °C
Operating temperature max. (dynamic)	70 °C
Flame resistance	UL 1581 § 1100 FT2 UL 1581 § 1090 IEC 60332-2-2
chemical resistance	Good, application-related testing
Gasoline resistance	Good, application-related testing
Oil resistance	Good, application-related testing DIN EN 60811-404
Bending radius (fixed)	5 x Outer diameter
Bending radius (dynamic)	10 x Outer diameter
Travel speed (C-track)	2 Mio.
Connection type 2	
Family construction form	free cable end
No. of poles	7
Family construction form	M12
Gender	female
Color contact carrier	black
Coding	A
No. of poles	4
PIN 1	+
PIN 2	n.c.
PIN 3	-
PIN 4	NO S 1
PIN 5	PE

The information in this Product-PDF has been compiled with the utmost care. Liability for the correctness completeness and topicality of the information is restricted to gross negligence. Version: 2024-05-19

Murrelektronik ApS | Alexander Foss Gade 13, 1. | 9000 Aalborg | Fon +45 96 35 06 06 | Fax | shop@murrelektronik.dk | shop.murrelektronik.dk