

EXACT12, 8XM12, 4 POLE MOULDED CABLE

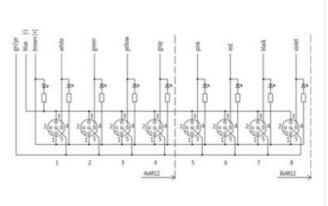
5.0m PUR/PVC 8x0,34+3X0.75

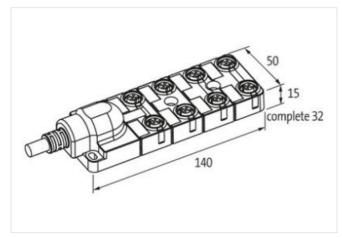
4-pole PUR/PVC for NPN signals 24 V DC 5.0 m Further cable lengths on request. Plastic housings with good resistance against chemicals and oils. The resistance to aggressive media should be individually tested for your application. Further details on request.

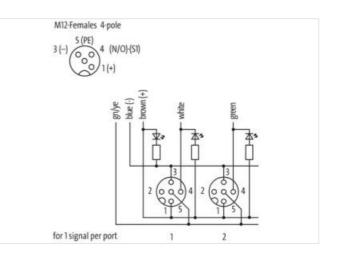
Link to Product











Product may differ from Image





ECLASS-6.0	27143423
ECLASS-6.1	27279219
ECLASS-7.0	27279219

The information in this Product-PDF has been compiled with the utmost care. Liability for the correctness completeness and topicality of the information is restricted to gross negligence. Version: 2024-05-05

Murrelektronik ApS | Alexander Foss Gade 13, 1. | 9000 Aalborg | Fon +45 96 35 06 06 | Fax | shop@murrelektronik.dk | shop.murrelektronik.dk



ECLASS-8.0	27279219
ECLASS-9.0	27440108
ECLASS-10.1	27440108
ECLASS-10.1	27440108
ECLASS-12.0	27440108
ETIM-5.0	EC002585
customs tariff number	85444290
GTIN	4048879054232
Packaging unit	1
Electrical data Supply	
Operating voltage DC	24 V
Current operating per contact max.	4 A
Device protection Electrical	
Degree of protection (EN IEC 60529)	IP65, IP67
Device protection Media	
Flame resistance	flame retardant
Mechanical data Material data	
Material housing	Plastic
Environmental characteristics Climatic	
· ·	
Operating temperature min.	-20 °C
Operating temperature max.	70 °C
Additional condition temperature range	depending on cable quality
Installation Cable	
STOOW style jacket	Hybrid, Signal, Power
Cable identification	362
Cable Type	2
Jacket Color	gray
Type of Certificate	cURus
Amount stranding	1
Stranding	2 wires with Filler twisted
Amount stranding (type 2)	1
Stranding (type 2)	9 wires around Stranding combination twisted
Filler	yes
wire arrangement	white, violet, (green, yellow, gray, pink, red, black, brown, blue, green-yellow)
Cable weigth	
Material jacket	115,5 g/m
Shore hardness jacket	115,5 g/m PUR
Freedom from ingredients (jacket)	115,5 g/m PUR 87 ± 5 Shore A
Outer-diameter (jacket)	115,5 g/m PUR 87 ± 5 Shore A lead-free, cadmium-free, CFC-free, silicone-free
Outer-diameter (jacket)	115,5 g/m PUR 87 ± 5 Shore A lead-free, cadmium-free, CFC-free, silicone-free 8,1 mm
Tolerance outer diameter (sheath)	115,5 g/m PUR 87 ± 5 Shore A lead-free, cadmium-free, CFC-free, silicone-free 8,1 mm ± 5 %
Tolerance outer diameter (sheath) Material inner jacket	115,5 g/m PUR 87 ± 5 Shore A lead-free, cadmium-free, CFC-free, silicone-free 8,1 mm ± 5 % PVC
Tolerance outer diameter (sheath) Material inner jacket Color (inner jacket)	115,5 g/m PUR 87 ± 5 Shore A lead-free, cadmium-free, CFC-free, silicone-free 8,1 mm ± 5 % PVC gray
Tolerance outer diameter (sheath) Material inner jacket Color (inner jacket) Material wire insulation	115,5 g/m PUR 87 ± 5 Shore A lead-free, cadmium-free, CFC-free, silicone-free 8,1 mm ± 5 % PVC gray PVC
Tolerance outer diameter (sheath) Material inner jacket Color (inner jacket) Material wire insulation Amount wires	115,5 g/m PUR 87 ± 5 Shore A lead-free, cadmium-free, CFC-free, silicone-free 8,1 mm ± 5 % PVC gray PVC 8
Tolerance outer diameter (sheath) Material inner jacket Color (inner jacket) Material wire insulation Amount wires Outer diameter insulation	115,5 g/m PUR 87 ± 5 Shore A lead-free, cadmium-free, CFC-free, silicone-free 8,1 mm ± 5 % PVC gray PVC 8 1,3 mm
Tolerance outer diameter (sheath) Material inner jacket Color (inner jacket) Material wire insulation Amount wires Outer diameter insulation Outer diameter tolerance core insulation	115,5 g/m PUR 87 ± 5 Shore A lead-free, cadmium-free, CFC-free, silicone-free 8,1 mm ± 5 % PVC gray PVC 8 1,3 mm ± 5 %
Tolerance outer diameter (sheath) Material inner jacket Color (inner jacket) Material wire insulation Amount wires Outer diameter insulation Outer diameter tolerance core insulation Shore hardness wire insulation	115,5 g/m PUR 87 ± 5 Shore A lead-free, cadmium-free, CFC-free, silicone-free 8,1 mm ± 5 % PVC gray PVC 8 1,3 mm ± 5 % 43 ± 5 Shore D
Tolerance outer diameter (sheath) Material inner jacket Color (inner jacket) Material wire insulation Amount wires Outer diameter insulation Outer diameter tolerance core insulation Shore hardness wire insulation Material properties wire insulation	115,5 g/m PUR 87 ± 5 Shore A lead-free, cadmium-free, CFC-free, silicone-free 8,1 mm ± 5 % PVC gray PVC 8 1,3 mm ± 5 % 43 ± 5 Shore D good machinability
Tolerance outer diameter (sheath) Material inner jacket Color (inner jacket) Material wire insulation Amount wires Outer diameter insulation Outer diameter tolerance core insulation Shore hardness wire insulation Material properties wire insulation Ingredient freeness wire insulation	115,5 g/m PUR 87 ± 5 Shore A lead-free, cadmium-free, CFC-free, silicone-free 8,1 mm ± 5 % PVC gray PVC 8 1,3 mm ± 5 % 43 ± 5 Shore D good machinability lead-free, cadmium-free, CFC-free, silicone-free
Tolerance outer diameter (sheath) Material inner jacket Color (inner jacket) Material wire insulation Amount wires Outer diameter insulation Outer diameter tolerance core insulation Shore hardness wire insulation Material properties wire insulation Ingredient freeness wire insulation Amount strands (wire)	115,5 g/m PUR 87 ± 5 Shore A lead-free, cadmium-free, CFC-free, silicone-free 8,1 mm ± 5 % PVC gray PVC 8 1,3 mm ± 5 % 43 ± 5 Shore D good machinability lead-free, cadmium-free, CFC-free, silicone-free 19
Tolerance outer diameter (sheath) Material inner jacket Color (inner jacket) Material wire insulation Amount wires Outer diameter insulation Outer diameter tolerance core insulation Shore hardness wire insulation Material properties wire insulation Ingredient freeness wire insulation	115,5 g/m PUR 87 ± 5 Shore A lead-free, cadmium-free, CFC-free, silicone-free 8,1 mm ± 5 % PVC gray PVC 8 1,3 mm ± 5 % 43 ± 5 Shore D good machinability lead-free, cadmium-free, CFC-free, silicone-free

The information in this Product-PDF has been compiled with the utmost care. Liability for the correctness completeness and topicality of the information is restricted to gross negligence. Version: 2024-05-05

Murrelektronik ApS | Alexander Foss Gade 13, 1. | 9000 Aalborg | Fon +45 96 35 06 06 | Fax | shop@murrelektronik.dk | shop.murrelektronik.dk



Material conductor wire	Stranded copper wire, bare
Conductor type (wire)	Strand class 5
Traversing distance (C-track)	5 m @ 25 °C
Travel speed (C-track)	3
Material wire insulation (Power)	PVC
Outer diameter wire insulation (Power)	1,8 mm
Tolerance outer diameter wire insulation	±5 %
(Power)	20 /2
Shore hardness wire insulation (Power)	43±5 Shore D
Material properties wire insulation (Power)	good machinability
Ingredient freeness wire insulation (Power)	lead-free, cadmium-free, CFC-free, silicone-free
Amount strands wire (Power)	24
Diameter of single wires (Power)	0,2 mm
Wire conductor cross section (Power)	0,75 mm²
Material conductor wire (Power)	Stranded copper wire, bare
Conductor type wire (Power)	Strand class 5
Max. rated voltage (conductor - conductor)	300 V
Max. rated voltage (conductor - ground)	300 V
Current load capacity (standard)	to DIN VDE 0298-4
Current load capacity min. wire	4 A
Loop resistance	7,8 A
Electrical resistance line constant wire	57 Ω/km @ 20 °C
Electrical resistance coating wire (Power)	26 Ω/km @20 °C
AC withstand voltage (wire - wire)	2 kV @ 60 s
Power frequency withstand voltage (wire - jacket)	2 kV @ 60 s
Min. operating temperature (static)	-30 °C
Max. operating temperature (fixed)	80 °C
Operating temperature min. (dynamic)	-5 °C
Operating temperature max. (dynamic)	70 °C
Flame resistance	UL 1581 § 1090 IEC 60332-2-2 UL 1581 § 1100 FT2
chemical resistance	Good, application-related testing
Gasoline resistance	Good, application-related testing
Oil resistance	Good, application-related testing DIN EN 60811-404
Bending radius (fixed)	5 x Outer diameter
Bending radius (dynamic)	10 x Outer diameter
Travel speed (C-track)	2 Mio. @ 25 °C
Connection type 2	
Family construction form	free cable end
No. of poles	11
Family construction form	M12
Gender	female
Color contact carrier	black
Coding	A
No. of poles	4
PIN 1	+
PIN 2	n.c.
PIN 3	-
PIN 4	NO S 1
PIN 5	PE

The information in this Product-PDF has been compiled with the utmost care. Liability for the correctness completeness and topicality of the information is restricted to gross negligence. Version: 2024-05-05

Murrelektronik ApS | Alexander Foss Gade 13, 1. | 9000 Aalborg | Fon +45 96 35 06 06 | Fax | shop@murrelektronik.dk | shop.murrelektronik.dk